## ONTARIO HEALTH TECHNOLOGY ASSESSMENT SERIES

Electronic Monitoring Systems to Assess Urinary Incontinence: A Health Technology Assessment

## **KEY MESSAGES**

### What Is This Health Technology Assessment About?

Urinary incontinence is the accidental leakage of urine. Assessing and managing incontinence is an important part of health care for people living in a long-term care home or geriatric inpatient setting. We evaluated the effectiveness and cost of using an electronic monitoring system to assess urinary incontinence and the impact this may have on the management of urinary incontinence. We also interviewed people who have urinary incontinence to learn more about their experiences.

## What Did This Health Technology Assessment Find?

We are uncertain whether electronic monitoring systems to assess urinary continence improve incontinence care because the quality of evidence is very low. We estimated that publicly funding an electronic monitoring system for people living in long-term care homes who are eligible to use this technology for urinary incontinence assessment would cost \$6.4 million in the first year and \$1.6 million in each subsequent year.



Published May 2018 Volume 18, Number 3

#### HEALTH TECHNOLOGY ASSESSMENT AT HEALTH QUALITY ONTARIO

This report was developed by a multidisciplinary team from Health Quality Ontario. The clinical epidemiologists were Immaculate Nevis and Conrad Kabali; the health economist was Hong Anh Tu; the Patient, Caregiver, and Public Engagement analysts were Samanthika Ekanayake, Jigna Mistry, David Wells, and Arshia Ali; and the medical librarians were Melissa Walter and Caroline Higgins.

The medical editor was Elizabeth Jean Betsch; others involved in the development and production of this report were Harrison Heft, Claude Soulodre, Ana Laing, Kellee Kaulback, Andrée Mitchell, Sarah McDowell, Vivian Ng, Anil Thota, Nancy Sikich, and Irfan Dhalla.

We are grateful to the following for their expertise: Barbara Anderson, Carol Corcoran, Maria Pratt, and Joy Richards.

The statements, conclusions, and views expressed in this report do not necessarily represent the views of the consulted experts.

#### Citation

Health Quality Ontario. Electronic monitoring systems to assess urinary incontinence: a health technology assessment. Ont Health Technol Assess Ser [Internet]. 2018 May;18(3):1–60. Available from: http://www.hqontario.ca/evidence-to-improve-care/journal-ontario-health-technology-assessment-series

## ABSTRACT

### Background

Urinary incontinence is involuntary leakage of urine and can affect people of all ages. Incidence rises as people age, often because of reduced mobility or conditions affecting the nervous system, such as dementia and stroke. Urinary incontinence can be a distressing condition and can harm a person's physical, financial, social, and emotional well-being. People with urinary incontinence are susceptible to skin irritation, pressure sores, and urinary tract infections. Urinary incontinence is also associated with an increased risk of falls in older adults.

This health technology assessment examined the effectiveness of, budget impact of, and patient values and preferences about electronic monitoring systems to assess urinary incontinence for residents of long-term care homes or geriatric hospital inpatients with complex conditions.

#### **Methods**

A clinical evidence review of the published clinical literature was conducted to June 9, 2017. Critical appraisal of the clinical evidence included assessment of risk of bias and the Grading of Recommendations Assessment, Development, and Evaluation (GRADE) Working Group criteria to reflect the certainty of the evidence.

We calculated the funding required for an electronic urinary incontinence monitoring system in the first year of implementation (when facilities would buy the systems) and in subsequent years.

We interviewed six people with urinary incontinence and two caregivers, who described ways urinary incontinence affected daily life.

#### **Results**

We included one observational study in the clinical review. Most of the 31 participants in the observational study were female (78%) and required high levels of care, primarily because of cognitive impairment. The quality of evidence for all outcomes was very low owing to potential risk of bias and indirectness. We are consequently uncertain about how electronic monitoring systems affect management of urinary incontinence.

For patients living in long-term care homes who are eligible for the technology, we estimated that an electronic monitoring system to assess urinary incontinence would cost \$6.4 million in the first year of implementation and \$1.6 million in subsequent years.

Patients said urinary incontinence reduced their independence and social life and adversely affected their quality of life. Incontinence made them embarrassed and reduced their self-esteem. Several respondents mentioned how expensive supplies to manage incontinence were.

#### Conclusions

The effectiveness of using the electronic monitoring system to assess urinary incontinence is uncertain because of the very low quality of the evidence. Introducing electronic monitoring systems would result in incremental costs, and there would be savings only if the systems substantially reduced incontinence.

## TABLE OF CONTENTS

LIST OF TABLES	7
LIST OF FIGURES	7
OBJECTIVE	8
BACKGROUND	8
Health Condition	8
Clinical Need and Target Population	8
Current Methods to Assess Urinary Incontinence	
Health Technology Under Review	
Regulatory Information	
Ontario Context	. 10
CLINICAL EVIDENCE	.11
Research Question	
Methods	.11
Clinical Literature Search	. 11
Literature Screening	. 11
Inclusion Criteria	. 11
Exclusion Criteria	. 12
Outcomes of Interest	. 12
Data Extraction	. 12
Statistical Analysis	. 12
Critical Appraisal of Evidence	. 13
Expert Consultation	. 13
Results	.13
Discussion	.16
Ongoing Studies	. 16
Conclusions	.16
ECONOMIC EVIDENCE	.17
Research Question	.17
Methods	.17
Literature Search	. 17
Literature Screening	. 17
Inclusion Criteria	. 17
Exclusion Criteria	. 17
Outcomes of Interest	. 18
Data Extraction	. 18
Study Applicability	. 18
Results	.18
Literature Search	
Review of Included Economic Studies	. 19
Conclusions	
PRIMARY ECONOMIC EVALUATION	.20
BUDGET IMPACT ANALYSIS	.21

Research Question	21
Methods	21
Target Population	21
Health Care Resources	24
Canadian Costs	25
Analysis	29
Expert Consultation	29
Results	29
Reference Case Analysis	29
Scenario Analysis	
Limitations	31
Discussion	31
Conclusions	
PATIENT, CAREGIVER, AND PUBLIC ENGAGEMENT	33
Objective	
Background	33
Methods	
Engagement Plan	
Participant Recruitment	
Inclusion Criteria	
Exclusion Criteria	
Participants	
Approach	
Data Extraction and Analysis	
Results	
Health Conditions Leading to Urinary Incontinence	
Quality of Life for Patients	
Social and Physical Impacts	
Emotional Impacts	
Managing Urinary Incontinence	
Patient Preferences for Incontinence Products	
Benefits of Incontinence Protection Products	
Challenges With Managing Urinary Incontinence	
Social Challenges	
Challenges in Long-Term Care Facilities	
Financial Barriers	
Views on Electronic Monitoring System to Assess Urinary Incontinence	40
Discussion	
Conclusion	
OVERALL CONCLUSIONS	
ABBREVIATIONS	
GLOSSARY	
APPENDICES	
Appendix 1: Literature Search Strategies	44

REFERENCES	56
Appendix 4: Interview Guide	55
Appendix 3: Call for Participation From Health Quality Ontario	54
Appendix 2: Critical Appraisal of Clinical Evidence	53
Economic Evidence Search	47
Clinical Evidence Search	44

## LIST OF TABLES

Table 1: Study Characteristics of Included Study15
Table 2: Incontinence Care Outcomes Measured Before and After Implementation of an
Electronic Monitoring System15
Table 3: Residents With Urinary Incontinence Expected to Receive Assessments Using
Electronic Monitoring System in Ontario24
Table 4: People to Receive Assessments Using Electronic Monitoring in all Ontario LTC Homes
Table 5: Costs of an Electronic Monitoring System <sup>a</sup> 25
Table 6: Resource Use and Costs During 72-Hour Assessment Before and After Implementation
of Electronic Monitoring System—Reference Case
Table 7: Average Yearly Cost for People With Urinary Incontinence—Reference Case
Table 8. Resource Use and Costs Without and With an Electronic Monitoring System—Scenario         Analysis
Table 9: Average Yearly Cost for People With Urinary Incontinence Using an Electronic
Monitoring System—Scenario Analysis29
Table 10: Budget Impact of Adopting Electronic Monitoring System to Assess Urinary
Incontinence in Ontario—Reference Case
Table 11: Budget Impact of Adopting Electronic Monitoring System to Assess Urinary
Incontinence in Ontario Assuming Clinical Benefits—Scenario Analysis
Table A1: GRADE Evidence Profile for Comparison of Standard Care and Electronic Monitoring
to Assess Urinary Incontinence53
Table A2: Risk of Bias <sup>a</sup> for Comparison of Standard Care and Electronic Monitoring to Assess
Urinary Incontinence53

## LIST OF FIGURES

Figure 1: PRISMA Flow Diagram for the Clinical Search Strategy	14
Figure 2: PRISMA Flow Diagram for the Economic Evidence Review	
Figure 3: Estimation of Adults With Urinary Incontinence who Were Eligible for Electronic	
Monitoring System and Lived in LTC Homes in Ontario	22
5	

### OBJECTIVE

This health technology assessment examined the clinical effectiveness, the budget impact, and the patient values and preferences related to electronic monitoring systems that assess urinary incontinence.

### BACKGROUND

#### **Health Condition**

Urinary incontinence is defined as involuntary leakage of urine.<sup>1,2</sup> The three main types of incontinence are stress, urge, and mixed. Stress urinary incontinence is leakage associated with exertion, sneezing, or coughing when pelvic floor muscles supporting the urethra weaken. It represents 50% of cases of incontinence. Urge urinary incontinence is leakage immediately preceded by or associated with a sudden desire to void because of an overactive bladder. It represents 14% of cases. Mixed urinary incontinence is characterized by the combination of stress and urge urinary incontinence and represents 32% of cases. Other types of incontinence include overflow incontinence caused by either poor bladder contraction or blockage of the urethra and functional incontinence caused by medications or health problems that make it difficult to reach the toilet.

Urinary incontinence can be a distressing condition and can harm a person's physical, financial, social, and emotional well-being.<sup>3</sup> People with urinary incontinence are susceptible to skin irritation, pressure sores, and urinary tract infections.<sup>4</sup> Urinary incontinence is also associated with an increased risk of falls in older adults.<sup>5,6</sup>

#### **Clinical Need and Target Population**

Urinary incontinence can affect people of all ages but often increases with age, immobility, or conditions that affect the nervous system such as dementia or stroke. In 2014, an estimated 3.5 million Canadians (10%) experienced some form of urinary incontinence.<sup>1</sup> The prevalence by age and sex in Canada in 2014 is estimated as follows:

- 65 to 74 years: women 130,000 (9.8%) and men 78,000 (6.4%)
- 75 to 84 years: women 143,000 (16.6%) and men 79,000 (11.6%)
- ≥ 85 years: women 75,000 (22.3%) and men 34,000 (18.7%)<sup>1</sup>

Although urinary incontinence can affect both men and women of any age, there is a higher prevalence in older women.<sup>7</sup>

Management of urinary incontinence can require a considerable amount of time for caregivers in the home and staff in long-term care (LTC) homes (i.e., LTC residences or nursing homes). It also accounts for a substantial proportion of a facility's or a patient's budget when the total cost for pad use, skin care, and laundry are taken into account. Each year, the cost of supplies and nursing care to support a person with incontinence living in LTC homes can range from \$4,000 to \$14,000.<sup>1</sup> Effective management of urinary incontinence can improve people's health and quality of life.<sup>4</sup>

## **Current Methods to Assess Urinary Incontinence**

Ontario's Long-Term Care Homes Act of 2007 requires all LTC homes in Ontario to have a continence care and bowel management program to provide residents with a continence assessment and to create an individualized care plan to promote and manage continence.

Bladder continence assessment should be undertaken using a clinically appropriate instrument to help determine the following:

- Causes (e.g., recurrent urinary tract infections)
- Incontinence patterns (e.g., daytime or nighttime urinary incontinence, constipation)
- Type of incontinence (e.g., stress, urge, overflow, or functional)
- Medications that affect bladder control (e.g., diuretics)
- Potential to restore continence (e.g., prompted voiding, bedside commode, incontinence product)
- Type and frequency of physical assistance necessary to facilitate toilet visits<sup>8</sup>

A voiding record that documents the amount of urine voided and incontinence episodes should also be completed over a 7-day period to establish the person's voiding pattern and to monitor trends.<sup>8</sup> This usually involves asking patients or their caregivers about their voiding patterns or manually checking their clothes or any incontinence aids every 1 to 3 hours for episodes of urinary incontinence. The record identifies the person's care needs, and the information is used to develop a urinary continence care plan. Monitoring and re-evaluating the bladder continence assessment at least every quarter is also considered part of standard or usual care.

The Best Practice Guideline on Promoting Continence Using Prompted Voiding by the Registered Nurses' Association of Ontario<sup>9</sup> recommends that a prompted voiding schedule should be based on the client's toileting needs and on a 3-day voiding record.

#### **Health Technology Under Review**

Electronic monitoring systems have been developed to assess urinary incontinence in real time without having to rely on manual recording processes. These systems include disposable sensor briefs, which can electronically track a person's voiding pattern. The systems operate over the Internet, and data are automatically transmitted to a private, secure server. Over a 72-hour assessment period, systems track voiding patterns and urine volume and convert these data into reports that staff can access via the web portal. Staff can use these reports to individualize toileting times, to adjust care routines, and to select appropriate incontinence products.

#### **Regulatory Information**

Two electronic monitoring systems for urinary incontinence have been approved by Health Canada as Class II devices.<sup>10</sup> The Smart Incontinence Monitor (SIM) electronic monitoring system by Simavita Limited (Sydney, Australia) was licensed in February 2015. TENA Identifi by SCA Personal Care (Oakville, ON) was licensed in November 2013.

#### **Ontario Context**

.

In Ontario, approximately 417,000 (3.1%) persons have urinary incontinence, of which approximately 272,000 272,865 (3.9%) are women and 144,000 (2.1%) are men.<sup>1</sup> According to the manufacturer of TENA Identifi, the system is currently being used in Ontario and Quebec by some LTC homes.

## **CLINICAL EVIDENCE**

#### **Research Question**

What is the effectiveness of an electronic monitoring system in the management of urinary incontinence among adults in long-term care (LTC) or inpatients with complex conditions in hospital geriatric departments?

#### **Methods**

We developed the research question in consultation with people with urinary incontinence, health care providers, clinical experts, and other health system stakeholders.

### Clinical Literature Search

We performed a literature search on June 9, 2017, to retrieve studies published from inception to the search date. We used the Ovid interface in the following databases: MEDLINE, Embase, Cochrane Database of Systematic Reviews, Health Technology Assessment, Cochrane Central Register of Controlled Trials, and National Health Service Economic Evaluation Database (NHSEED); and we used the EBSCOhost interface to search the Cumulative Index to Nursing & Allied Health Literature (CINAHL).

Medical librarians developed the search strategies using controlled vocabulary (e.g., Medical Subject Headings) and relevant keywords. The final search strategy was peer reviewed using the PRESS Checklist.<sup>11</sup> We created database auto-alerts in MEDLINE, Embase, and CINAHL and monitored them for the duration of the health technology assessment.

We performed targeted grey literature searches of health technology assessment agency sites and clinical trial registries. See Appendix 1 for Literature Search Strategies, including all search terms.

#### Literature Screening

A single reviewer conducted an initial screening of titles and abstracts using DistillerSR management software, and then obtained the full text of studies that appeared eligible for the review according to the inclusion criteria. The author then examined the full-text articles and selected studies that were eligible for inclusion.

#### Inclusion Criteria

- English-language full-text publications
- Randomized controlled trials, observational studies, systematic reviews, meta-analyses
- Studies that compared electronic monitoring systems to assess urinary incontinence with standard or usual care
- Studies published from inception to June 9, 2017
- Studies that included people 50 years of age or older
- Studies that included residents of LTC homes, nursing facilities, or hospital units with complex geriatric in-patients

### **Clinical Evidence**

### Exclusion Criteria

- Animal and in vitro studies
- Abstracts, letters, editorials, case reports, or commentaries
- Studies with inadequate, incomplete, or duplicated data
- Acute care settings such as emergency departments

#### Outcomes of Interest

Any of the following outcomes of interest reported in the included studies were synthesized in the report. The outcomes of interest were categorized into resource use outcomes and quality of care outcomes.

Resource use outcomes included the following:

- Change in number of pads used
- Change in time for construction of continence care plan following assessment
- Change in health care aide's or personal support worker's time spent in continence care

Quality of urinary incontinence care outcomes included the following:

- Change in proportion of residents with pad leakage episodes
- Change in quality of life (measured with validated scales)
- Change in activities of daily living (measured with validated scales)
- Change in number of wet checks at night, reduction in number of residents on "timed toileting schedules"

#### Data Extraction

We extracted relevant data on study characteristics and risk-of-bias items using a data form to collect information about:

- Source (i.e., citation information, contact details, study type)
- Methods (i.e., study design, study duration, reporting of outcomes, and whether the study compared two or more groups)
- Outcomes (i.e., outcomes measured, number of participants for each outcome, number of participants missing for each outcome, outcome definition and source of information, unit of measurement, upper and lower limits [for scales])

#### Statistical Analysis

Depending on the outcomes collected, dichotomous variables were reported as percentages while continuous variables were reported as mean  $\pm$  standard deviation or as median (interquartile range). Statistical significance of *P* < .05 was considered significant. We did not perform the meta-analysis of the results we had planned *a priori*, as we identified only one study that met our inclusion criteria.

#### **Clinical Evidence**

### Critical Appraisal of Evidence

Risk of bias was assessed using the modified ROBINS-I checklist.<sup>12</sup> The quality of the body of evidence for each outcome was evaluated according to GRADE.<sup>13</sup> The body of evidence was assessed on the basis of the following considerations: risk of bias, indirectness, imprecision, and publication bias. The level of quality reflects our certainty about the evidence.

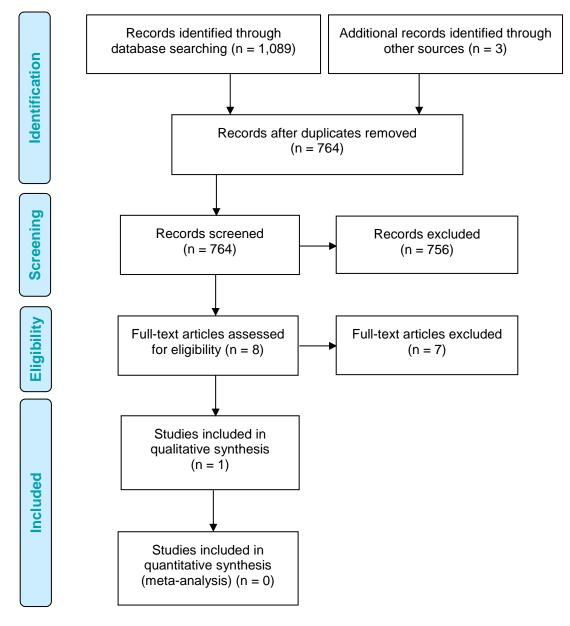
#### Expert Consultation

In May 2017, we consulted experts on appropriate use of an electronic monitoring system to assess urinary incontinence. Consultants included nursing managers and directors specializing in care of people with urinary continence. The role of the expert advisors was to contextualize the evidence and provide advice on electronic monitoring of urinary incontinence.

#### **Results**

The literature search yielded 764 citations published from inception to June 9, 2017, after removing duplicates. We reviewed titles and abstracts to identify potentially relevant articles. We obtained full texts for eight of these articles for further assessment. One observational study met the inclusion criteria.<sup>14</sup> We searched the reference list of the included study, along with health technology assessment websites and other sources, to identify additional relevant studies. We found none. Figure 1 presents the flow diagram for the Preferred Reporting Items for Systematic reviews and Meta-analyses (PRISMA).<sup>15</sup>

#### **Clinical Evidence**



#### Figure 1: PRISMA Flow Diagram for the Clinical Search Strategy

Abbreviation: PRISMA, Preferred Reporting Items for Systematic reviews and Meta-Analyses. *Source: Adapted from Moher et al.*<sup>15</sup>

We identified one observational study that used a pre- and post-intervention repeated measures design (Table 1).<sup>14</sup> The SIM electronic monitoring system was used to assess urinary incontinence. The study reported outcomes from 31 participants living in LTC homes, with an average age of 81  $\pm$  8 years. Most participants were female (78%). All participants required high levels of care, primarily owing to cognitive impairment.

Author, Year	Objective	Study Design and Methods	Description of Intervention
Yu et al, 2014 <sup>14</sup>	To explore effects of an electronic monitoring system for urinary incontinence assessment and a concurrent staff training program about incontinence care planning for older people living in nursing homes. How the electronic monitoring system and staff training affected adherence of nursing staff to care plans was also evaluated	Non-randomized study with outcome measures assessed before (pre) and after (post) the electronic urinary incontinence system	Baseline data were collected using an electronic monitoring system to record voiding events for study participants during a 72-hour urinary incontinence assessment (T1). Data collected from T1 were used to develop continence care plans. Outcomes of the intervention were evaluated after 2 weeks (T2). The treatment intervention also included staff training. Before data collection, care staff were trained to ensure they had relevant knowledge and skill to use the electronic monitoring system, including manual data entry, reading signal data from the system, and undertaking urinary incontinence care

#### Table 1: Study Characteristics of Included Study

Six outcomes were measured before and after the intervention (Table 2). Investigators reported substantial improvement in urinary incontinence except for the percentage of successful toilet visits. The number of times a participant was offered assistance to use the toilet increased from an average of two times to five or six times in 24 hours. The volume of urine voided into continence aids was also reduced. The number of successful toilet visits, defined as visits where voiding occurred, increased. Finally, staff increased their adherence to incontinence care plans.

## Table 2: Incontinence Care Outcomes Measured Before and After Implementation of an Electronic Monitoring System

	Results		
Outcome	Pre-intervention	Post-intervention	P Value
Incontinence void (weight of urine voided into continence aid, mg)	Mean 2.07 (SD 1523)ª	Mean 1.53 (SD 1795)ª	.015
Number of prescribed toilet visits in care plan (in 72 hours)	Median 18 (IQR 6)	Median 15 (IQR 3)	.015
Number of actual toilet visits (in 72 hours)	Median 6 (IQR 5)	Median 16 (IQR 6)	< .001
Number of successful toilet visits (in 72 hours)	Median 3 (IQR 5)	Median 8 (IQR 9)	.011
% of successful toilet visits <sup>b</sup>	50% (SE 8.98%)	50% (SE 31.7%)	1.000
% compliance by nursing staff with care plan prescription	33.3 (SD 42.9) <sup>a</sup>	106.7 (SD 31.7)	.033

Abbreviations: IQR = interquartile range; NA = not applicable; SD = standard deviation; SE = standard error; SIM, Smart Incontinence Monitor. <sup>a</sup>Analytic errors, ±SD covers implausible values.

<sup>b</sup>SEs and *P* value were computed by authors of this report.

Source: Yu et al.14

The overall quality of the body of evidence for all six outcomes was assessed as very low (Appendix 2, Table A1). There was a potential for indirectness because surrogate outcomes were reported, and risk of bias because of selection bias as well as analytic errors in the statistical analysis undertaken by the study authors, for which the quality of the body of evidence was downgraded (Appendix 2, Table A2).

#### **Discussion**

Incontinence assessment is a critical component of care in LTC homes. Manual assessment of urinary incontinence can be labour-intensive, intrusive, and inconsistent in the way the assessment is done. Generic incontinence care plans can lead to mistimed toilet visits that do not reflect the toileting patterns and needs of the resident.

An electronic monitoring system to assess urinary incontinence has been suggested as a way of addressing these limitations and improving person-centred care. We identified one study that attempted to evaluate the effectiveness of an electronic monitoring system.<sup>14</sup> A similar study was published previously, which investigated the impact of electronic alerts that were sent to care staff when a resident was incontinent.<sup>16</sup> However, this technology required staff to manually enter the electronic alerts, unlike the study by Yu and colleagues included in this health technology assessment, where electronic alerts indicating that the resident had voided were automatically uploaded to the Internet.<sup>14</sup>

The single observational study included in this review has important limitations. First, because care staff were required to manually record data for some outcomes (such as the time of toilet visits and the rate of success in using the toilet), data entry errors are possible. Second, as part of the intervention, staff were provided with additional training on incontinence assessment and care. Therefore, improvements in incontinence care might not have been entirely attributable to the electronic monitoring system alone. Third, important patient outcomes, such as skin infection rates and quality of life, were not assessed. As a result, there is considerable uncertainty with regard to the incremental effectiveness of electronic monitoring systems over standard care and also over best practice care.

#### **Ongoing Studies**

Two ongoing studies with potential relevance to this review were identified. One is a prospective, non-randomized controlled study with a mixed methods design with qualitative and quantitative components (NCT02511314).<sup>17</sup> The second is a prospective clinical trial that compares a standard manual toileting protocol (e.g., "check and change" strategy) with toileting patterns recorded by the TENA Identifi system that identify incontinence patterns and events. Researchers are assessing whether such data differentially improve a care planning strategy, nursing effort, product use, or wet-time for urinary incontinence (NCT03209570).<sup>18</sup> Both studies are expected to be completed in 2018.

#### **Conclusions**

We are uncertain if using electronic monitoring systems to assess incontinence improves management of incontinence compared with manual assessments of incontinence for people living in LTC homes or geriatric hospital in-patients requiring complex care.

## **ECONOMIC EVIDENCE**

#### **Research Question**

What is the published literature on the cost-effectiveness of an electronic monitoring system to assess urinary incontinence versus standard care (routine practices and procedures of nursing homes or long-term care [LTC] facilities) in patients with urinary incontinence?

#### **Methods**

#### Literature Search

We performed an economic literature search on June 12, 2017, for studies published from inception to the search date. To retrieve relevant studies, we developed a search using the clinical search strategy with an economic filter applied.

We created database auto-alerts in MEDLINE, Embase, and CINAHL and monitored them for the duration of the health technology assessment. We performed targeted grey literature searches of health technology assessment agency sites, clinical trial registries, and Tufts Cost-Effectiveness Analysis Registry. See Clinical Evidence, Literature Search, above, for methods used and Appendix 1 for literature search strategies, including all search terms.

#### Literature Screening

A single reviewer examined titles and abstracts. For those studies likely to meet the eligibility criteria, we obtained full-text articles and further assessed eligibility. Citation flow and reasons for exclusions of full-text articles were reported according to the Preferred Reporting Items for Systematic reviews and Meta-analyses (PRISMA) statement.

#### Inclusion Criteria

- English-language full-text publications
- Studies that compared electronic monitoring systems to assess urinary incontinence with standard or usual care
- Studies published from inception to June 12, 2017
- Studies that included people 50 years of age or older
- Studies that included residents of LTC homes, nursing facilities, or geriatric hospital inpatients requiring complex care
- Cost-utility analyses, cost-effectiveness analysis, cost-benefit analyses, or costminimization analyses

#### **Exclusion Criteria**

- Economic reviews
- Abstracts, letters, editorials, case reports, or commentaries
- Studies with inadequate, incomplete, or duplicated data
- Acute care settings such as emergency departments

## **Outcomes of Interest**

- Cost
- Quality-adjusted life-years (QALYs)
- Incremental cost and incremental effectiveness
- Cost per QALY gained

## Data Extraction

We extracted relevant data on the following:

- Source (i.e., name, location, year)
- Population and comparator
- Interventions
- Outcomes (i.e., health outcomes, costs, and incremental cost-effectiveness ratios [ICERs])

We contacted authors of the studies to provide clarification as needed.

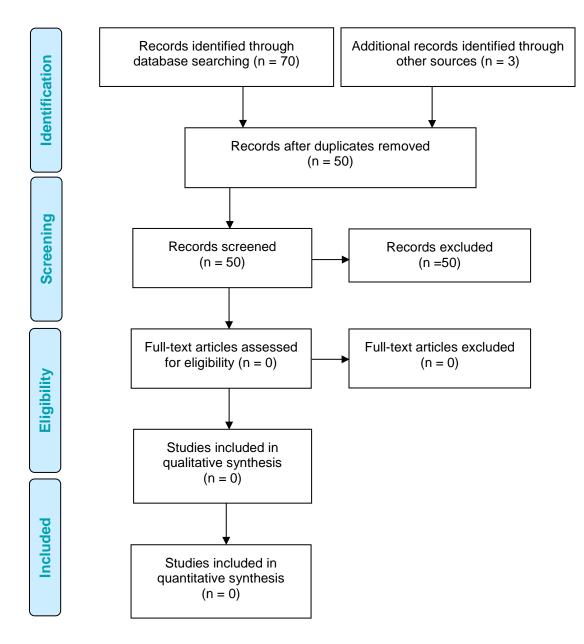
## Study Applicability

We determined the usefulness of each identified study for decision-making by applying a modified applicability checklist for economic evaluations that was originally developed by the National Institute for Health and Care Excellence (NICE) in the United Kingdom. The original checklist is used to inform development of clinical guidelines by NICE.<sup>19</sup> We retained questions from the NICE checklist related to study applicability and modified the wording of the questions to remove references to guidelines and to make guidelines Ontario-specific. The number of studies judged to be directly applicable, partially applicable, or not applicable to the research question is summarized.

## Results

#### Literature Search

The literature search yielded 50 articles published from inception to June 12, 2017, after removing duplicates. We excluded all 50 articles on the basis of information in the title and abstract. Figure 2 presents the flow diagram for PRISMA.



#### Figure 2: PRISMA Flow Diagram for the Economic Evidence Review

Abbreviation: PRISMA, Preferred Reporting Items for Systematic reviews and Meta-Analyses. *Source: Adapted from Moher et al.*<sup>15</sup>

## Review of Included Economic Studies

We did not identify any economic studies on the effect of an electronic monitoring system on resource use or on management of incontinence care among people with urinary incontinence.

#### Conclusions

We did not identify any cost-effectiveness or cost-utility studies of an electronic monitoring system to assess urinary incontinence.

### PRIMARY ECONOMIC EVALUATION

In theory, there is a need for cost-effectiveness studies on electronic monitoring systems that assess urinary incontinence because no information is available on this topic in the literature. However, the clinical evidence review revealed very low-quality evidence (and therefore considerable uncertainty about how using an electronic monitoring system to assess urinary incontinence will affect management of urinary incontinence and resource use). Therefore, we did not conduct a primary economic evaluation for this topic.

### **BUDGET IMPACT ANALYSIS**

We conducted a budget impact analysis from the perspective of the Ontario Ministry of Health and Long-Term Care to estimate the cost burden of publicly funding an electronic monitoring system to assess urinary incontinence for the next 5 years (2017–2021). All costs were reported in 2017 Canadian dollars.

#### **Research Question**

What is the 5-year affordability of publicly funding an electronic monitoring system to assess urinary incontinence from the perspective of the Ontario Ministry of Health and Long-Term Care?

#### **Methods**

We conducted a reference case analysis and a scenario analysis. Our reference case analysis represents the analysis with the most likely set of input parameters and model assumptions. In the scenario analysis we explore how results are affected by varying input parameters and model assumptions.

### **Target Population**

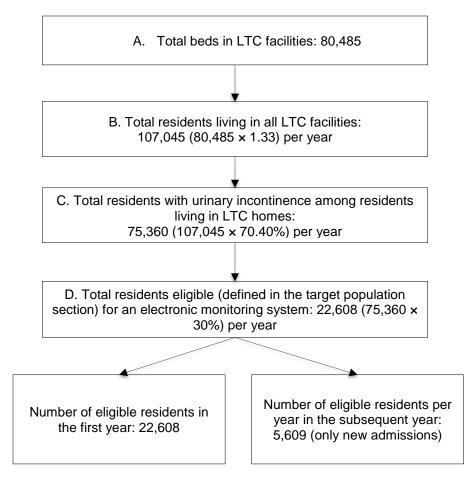
The target population was adults with urinary incontinence who were eligible for an electronic monitoring system (adults who are incontinent and require incontinence briefs) and living in LTC homes (LTC residences or nursing homes) in Ontario.

Patients in hospital geriatric care departments could also be using electronic monitoring systems to assess urinary incontinence. However, we do not have detailed information on this population. We did not include these people in our analysis.

#### Methods for Calculating the Target Population

Figure 3 explains how we estimated the numbers of adults with urinary incontinence who are eligible for an electronic monitoring system and who live in LTC homes in Ontario.

#### **Budget Impact Analysis**



#### Figure 3: Estimation of Adults With Urinary Incontinence who Were Eligible for Electronic Monitoring System and Lived in LTC Homes in Ontario

Abbreviation: LTC, long-term care.

Details of each step in the calculation are explained below.

#### Number of Beds in LTC Homes

In all LTC homes in the 14 local health integrated networks (LHINs) in Ontario (according to www.thehealthline.ca<sup>2</sup>), there are roughly 80,485 beds.

#### Total Residents Living in all LTC Homes

The number of residents living in an LTC facility in Ontario depends on the number of beds available and on the number of current and new residents an LTC facility can receive each year. Assuming an LTC facility has full occupancy (this assumption was based on the long waiting lists for LTC homes in Ontario),<sup>20</sup> the maximum number of residents living in an LTC facility is calculated using the following formula:

Total number of residents in an LTC facility yearly = number of beds in an LTC facility x (1 + new admission rate)

Based on input from a clinical expert as well as data from one LHIN, we used a new admission rate of 33% in our reference case, with a range of 19% to 82%.

The total number of beds in all facilities in the 14 LHINs was 80,485. We adjusted for the admission rate of new residents of 33%. The total number of residents living in all LTC homes in Ontario each year was thus estimated to be 107,045 residents (range 95,777–146,483) (Table 3).

For simplicity, we conservatively assumed that numbers of beds in all LTC homes in Ontario would remain constant. We also assumed that the yearly admission rate of new residents would remain the same across LTC homes over the next 5 years.

#### Total Residents With Urinary Incontinence Among Residents in LTC Homes

Based on data from the Canadian Institute for Health Information (CIHI),<sup>21</sup> an estimated 70.4% of residents living in LTC homes in Ontario would experience urinary incontinence episodes. Table 3 shows the number of LTC residents with urinary incontinence in Ontario.

#### Total Residents Eligible for Electronic Monitoring Systems

Approximately 30% to 50% of people with urinary incontinence were eligible for an electronic monitoring system.<sup>22</sup> We conservatively assumed that 30% of residents with urinary incontinence who live in LTC homes in Ontario would be eligible for an electronic monitoring system to assess urinary incontinence for all scenarios (Table 3).

## Table 3: Residents With Urinary Incontinence Expected to Receive Assessments Using Electronic Monitoring System in Ontario

<b>Reference Case</b> 80,485 33
33
••
107,045
70.4
75,360
30
22,608

Abbreviations: LTC, long-term care; UI, urinary incontinence.

# Expected Assessments of Urinary Incontinence Using Electronic Monitoring System

In general, after a person is initially assessed with an electronic monitoring system, he or she does not receive a second assessment (expert opinion, July 21, 2017). In the reference case analysis, we assumed that each LTC resident with urinary incontinence who is eligible to use an electronic monitoring system would receive one assessment. The total number of assessments would therefore equal the number of eligible residents with urinary incontinence living in all LTC homes in Ontario. Table 4 shows the estimated number of assessments that would use an electronic monitoring system during the first year of implementation and in subsequent years in all LTC homes in Ontario.

#### Table 4: People to Receive Assessments Using Electronic Monitoring in all Ontario LTC Homes

Year of Implementing Electronic Monitoring System	People to Receive Assessments (Reference case)
First year <sup>a</sup>	22,608
Subsequent years <sup>b</sup>	5,609

Abbreviation: LTC, long-term care; UI, urinary incontinence.

<sup>a</sup>In first year of implementation, number of assessments equals number of people with urinary incontinence eligible for assessment using electronic monitoring system.

<sup>b</sup>As people do not generally receive a second assessment, number of new assessments would decrease in subsequent years. Therefore, in subsequent years, the number of new assessments equals numbers of newly admitted patients.

#### Health Care Resources

Health care resources for an electronic monitoring system to assess urinary incontinence were obtained from the manufacturers of this technology. Nursing time (including time for developing individual care plans for people with urinary incontinence and time for assisting them with toileting) was established through expert consultation. An electronic monitoring system uses disposable sensor briefs and a data logger, which can electronically track a person's voiding episodes, toileting times, and volumes in real time and convert the patterns into a visual report. The electronic monitoring system operates over the Internet, and data are automatically transmitted to a private, secure server, which staff can access to generate reports via a web portal.

### Canadian Costs

The costs of using an electronic monitoring system were supplied by the manufacturer of one system. Costs of standard care were taken from published literature<sup>1</sup> or from expert consultation. All costs used were Canada-specific and were expressed in 2017 Canadian dollars.

We calculated the budget impact by estimating the number of patients who would be assessed using an electronic monitoring system in all LTC homes in Ontario, both for the first year and for subsequent years if it were publicly funded. Cost details are provided in Table 5.

#### Cost of Assessment Using an Electronic Monitoring System

The price of an assessment consists of costs of the device and materials. Each person with urinary incontinence who is eligible for electronic monitoring would need approximately 12 disposable sensor briefs for 72 hours. Each LTC facility of roughly 100 beds would require two loggers, through which data for each patient would be captured and transmitted. Detailed costs are described in Table 5.<sup>13,23</sup>

#### Table 5: Costs of an Electronic Monitoring System<sup>a</sup>

Resource Items	Cost	Source
12 Sensor Wear products (includes cost of graphed assessment report) 10–12 disposable sensor briefs are used over 72 hours per person (A)	\$280.00	Manufacturer <sup>b</sup>
Cost of integrated services per LTC home <sup>c</sup>	\$500.00	Manufacturer <sup>b</sup>
Cost of integrated services per patient <sup>d</sup> (B)	\$3.76	Manufacturer <sup>b</sup>
Total cost of device and material per person over 72-hour period (C = A + B)	\$283.76	Calculation
Time to develop care plan per person	15 min	Expert opinion
Hourly cost of nursing time	\$32.00	MOHLTC <sup>13</sup> and expert opinion
Cost of developing care plan per patiente (D)	\$8.00	Calculation
Total cost per person over 72-hour assessment <sup>f</sup> (C+D)	\$291.76	Calculation

Abbreviation: LTC, Long-term care; MOHLTC, Ministry of Health and Long-Term Care.

<sup>a</sup> Costs of assessment of urinary incontinence using electronic monitoring systems available in Ontario.

<sup>b</sup>Cost data were provided by the manufacturer in the submission for the review of the technology.

<sup>c</sup>Each LTC home with 100 beds would need two loggers for transmitting patterns of toilet visits, volume, and voiding. Information on use of data loggers and charging unit, set up, access to the web portal of the electronic monitoring system, and start-up package was provided by manufacturers'

representatives, industry reports and analysis, and device hotline and support.

<sup>d</sup>Each year a 100-bed LTC home would receive an average of 133 patients. Cost of integrated services per person would be \$500 divided by 133 patients.

<sup>e</sup>This cost was calculated by dividing 60 minutes of nursing time by 15 minutes of service and multiplying the product by the hourly cost of nursing time. <sup>I</sup>This cost was calculated by adding the cost of the device of the technology to the cost of a nurse making an individual care plan after the assessment.

After a person with urinary incontinence is assessed with an electronic monitoring system, the person would be assisted with toileting according to their individual care plan. As the quality of clinical evidence is very low, it is unclear whether an electronic monitoring system is more effective than standard care to improve the management of incontinence care. Therefore, in the reference case analysis, we conservatively assumed that there was no additional benefit from an electronic monitoring system versus standard care. The resource use of an electronic monitoring system is presented in Table 6. Costs incurred by people with urinary incontinence after being assessed by an electronic monitoring system were calculated by adding the daily

cost of a personal support worker's time to assist at each toileting visit to the cost of incontinence supplies after assessment (Table 6).

#### **Costs of Standard Care**

According to the Canadian Continence Foundation, the cost of supplies and nursing care to support a person with incontinence living in an LTC home can range from \$4,000 to \$14,000 each year.<sup>1</sup> Resource use before and after using an electronic monitoring system, estimated for the reference case analysis, is presented in Table 6.

Resource Items	Without Electronic Monitoring System (Pre-assessment)	Remarks	With Electronic Monitoring System (Post-assessment)	Remarks
Daily visits to toilets	6 visits	6–8 visits Expert opinion and Yu et al <sup>14</sup>	6 visits	5–6 visits Yu et al <sup>14</sup>
PSW time per toilet visit <sup>a</sup>	15 min	Expert opinion	15 min	Expert opinion
Number of PSWs accompanying patient per toilet visit	1	Expert opinion	1	Expert opinion
Daily cost of incontinence supplies <sup>b</sup>	\$5.75	Calculation	\$5.75	Calculation
Hourly cost of PSW <sup>c</sup>	\$24	MOHLTC <sup>24</sup> and expert opinion	\$24	MOHLTC <sup>24</sup> and expert opinion
Total daily cost of PSW accompanying patient per toilet visit <sup>d</sup>	\$36	Calculation	\$36	Calculation
Length of patient stay in LTC facility <sup>e</sup>	244.55 d/y	Calculation	244.55 d/y	Calculation
Cost per person of electronic monitoring system			\$291.76	Calculation
Total annual cost of supplies, PSW time, and device per patient	\$10,284 <sup>f</sup>	Calculation	\$10,576 <sup>9</sup>	Calculation

#### Table 6: Resource Use and Costs During 72-Hour Assessment Before and After Implementation of Electronic Monitoring System—Reference Case

Abbreviation: LTC, long-term care; MOHLTC, Ministry of Health and Long-Term Care; PSW, personal support worker.

alt took 15 minutes for nurse to accompany person with urinary incontinence to toilet.

<sup>b</sup>The Canadian Urinary Continence Association calculated daily cost of incontinence supplies for pre-assessment from a yearly cost of incontinence supplies ranging from \$1,400 to \$2,100 per person receiving home care. The Economic Analysis and Evaluation Unit of the MOHLTC suggested that when budget impact is analyzed for LTC homes, \$2,100 for cost of incontinence supplies should be applied. Daily cost of incontinence supplies after assessment was calculated from daily cost of incontinence supplies before assessment and adjusted for change in incontinence void. <sup>c</sup>Hourly wage for PSW includes 21% benefits (expert opinion).

<sup>d</sup>Cost was calculated with the following formula: numbers of toilet visits per day × PSW time per toilet visit × hourly cost per PSW.

\*Each LTC facility was assumed to have 33% new admissions per year. Therefore, each resident living in an LTC facility would stay 67% of year in an LTC home or 67% x 365 days = 244.55 days.

<sup>1</sup>Cost was calculated by the following formula: Number of PSW × Number of days person would stay in an LTC home each year × Total daily cost of PSW accompanying patient to toilet + Number of days person would stay in an LTC home each year × Daily cost of incontinence supplies per patient. <sup>9</sup>Cost was calculated by the following formula: Number of PSW × Number of days a person would stay in an LTC home yearly × Total daily cost of PSW accompanying a patient to toilet + Number of PSW × Number of days a person would stay in an LTC home yearly × Total daily cost of PSW accompanying a patient to toilet + Number of days person would stay in an LTC home yearly × Daily cost of incontinence supplies per patient++ Cost of electronic monitoring system per person with urinary incontinence.

Table 7 presents the yearly cost incurred by a person with urinary incontinence who was assessed using an electronic monitoring system versus standard care in the first year and subsequent years for the reference case analysis.

	Yearly Costs After Implementation, \$		
Strategies	First Year	Subsequent Years	
Electronic monitoring system <sup>a</sup>	10,576	10,284	
Standard care <sup>b</sup>	10,284	10,284	

#### Table 7: Average Yearly Cost for People With Urinary Incontinence—Reference Case

<sup>a</sup>Cost data were provided by manufacturer of an electronic monitoring system to assess urinary incontinence. People using this technology were each assessed only once; therefore, the cost was incurred in the first year only.

<sup>b</sup>The Canadian Urinary Continence Association's estimate of costs included incontinence supplies and nursing care.

In scenario analysis, we assumed that there were more benefits with an electronic monitoring system to assess urinary incontinence than with standard care (i.e., fewer prescribed toilet visits and less personal support worker's [PSW] time).

Scenario analyses presented in Table 8 include the resource use and costs in standard care and for a 72-hour electronic monitoring system assessment.

## Table 8. Resource Use and Costs Without and With an Electronic Monitoring System—Scenario Analysis

Resource Items	Without Electronic Monitoring System (Pre-assessment)	Remarks	With Electronic Monitoring System (Post-assessment)	Remarks
Daily visits to toilets	6 visits	6–8 visits Expert opinion and Yu et al <sup>14</sup>	5.5 visits	5–6 visits Yu et al <sup>14</sup>
PSW time per toilet visit <sup>a</sup>	15 min	Expert opinion	15 min	Expert opinion
Number of PSWs accompanying patient per toilet visit	1	Expert opinion	1	Expert opinion
Daily cost of incontinence supplies <sup>b</sup>	\$5.75	Calculation	\$4.71	Calculation
Hourly cost of PSW <sup>c</sup>	\$24	MOHLTC <sup>24</sup> and expert opinion	\$24	MOHLTC <sup>24</sup> and expert opinion
Total daily cost of PSW accompanying patient per toilet visit <sup>d</sup>	\$36.30	Calculation	\$33.28	Calculation
Length of patient stay in LTC facility <sup>e</sup>	244.55 d/y	Calculation	244.55 d/y	Calculation
Cost per person of electronic monitoring system			\$291.76	Calculation
Total annual cost of supplies, PSW time and device per patient	\$10,284 <sup>f</sup>	Calculation	\$9,582 <sup>9</sup>	Calculation

Abbreviation: LTC, long-term care; MOHLTC, Ministry of Health and Long-Term Care; PSW, personal support worker.

alt took 15 minutes for nurses to accompany person with urinary incontinence to toilet.

<sup>b</sup>The Canadian Urinary Continence Association calculated daily cost of incontinence supplies for pre-assessment from a yearly cost of incontinence supplies ranging from \$1,400 to \$2,100 per person receiving home care. The Economic Analysis and Evaluation Unit of the MOHLTC suggested that when budget impact is analyzed for LTC homes, \$2,100 for cost of incontinence supplies should be applied. Daily cost of incontinence supplies after assessment was calculated from daily cost of incontinence supplies before assessment and adjusted for change in incontinence void. <sup>c</sup>Hourly wage for PSW includes 21% benefits (expert opinion).

<sup>d</sup>Cost was calculated with the following formula: Numbers of toilet visits per day × PSW time per toilet visit × hourly cost per PSW.

eEach LTC facility was assumed to have 33% new admissions per year. Therefore, each resident living in an LTC facility would stay 67% of year in an LTC home or 67% x 365 days = 244.55 days.

<sup>1</sup>Cost was calculated by the following formula: Number of PSW *x* Number of days person would stay in an LTC home yearly *x* Total daily cost of PSW accompanying patient to toilet + Number of days person would stay in an LTC home yearly *x* Daily cost of incontinence supplies per patient. <sup>9</sup>Cost was calculated by the following formula: number of PSW *x* Number of days a person will stay in an LTC home yearly *x* Total daily cost of PSW accompanying patient to toilet + Number of days person would stay in an LTC home yearly *x* Daily cost of incontinence supplies per patient. <sup>9</sup>Cost was calculated by the following formula: number of PSW *x* Number of days a person will stay in an LTC home yearly *x* Total daily cost of PSW accompanying patient to toilet + Number of days person would stay in an LTC home yearly *x* Daily cost of incontinence supplies per patient + Cost of electronic monitoring system per person with urinary incontinence.

The yearly average cost for a person with urinary incontinence using an electronic monitoring system and standard care for the scenario analysis is presented in Table 9.

	Yearly Costs After Implementation, \$		
Strategies	First Year	Subsequent Years	
Electronic monitoring system <sup>a</sup>	9,582	9,290	
Standard care <sup>b</sup>	10,284	10,284	

## Table 9: Average Yearly Cost for People With Urinary Incontinence Using an Electronic Monitoring System—Scenario Analysis

<sup>a</sup>Cost data were provided by manufacturer of an electronic monitoring system to assess urinary incontinence. People using this technology were each assessed only once; therefore, the cost was incurred in the first year only.

<sup>b</sup>The Canadian Urinary Incontinence Association's estimate of costs included incontinence supplies and nursing care.

### Analysis

In the reference case analysis, we calculated the budget required to fund an electronic monitoring system (e.g., cost of the device) under the assumption that there was no additional benefit to incontinence management with an electronic monitoring system compared with standard care. We also calculated the net budget impact as the difference between the cost of using an electronic monitoring system versus cost of standard care, and the potential savings of reduced time needed from personal support workers.

The detailed calculation of net budget impact is presented below, where N = number of all people with urinary incontinence eligible for an electronic monitoring system.

Net budget impact in the first year =  $(N \times \text{yearly cost per person for one assessment})$ using the electronic monitoring system during the first year) –  $(N \times \text{yearly cost per person in standard care})$ 

Net budget impact in subsequent years = (N of newly admitted eligible patients  $\times$  yearly cost per person of one assessment during first year using the electronic monitoring system) + (N of patients remaining at LTC homes after first year of using the electronic monitoring system  $\times$  yearly cost per person in subsequent years with electronic monitoring system) – (N of all eligible patients  $\times$  yearly cost per person in standard care)

#### **Expert Consultation**

We consulted with experts on electronic monitoring systems between June and August 2017. The role of the expert advisors was to provide advice on research questions, review methods, and review results and to contextualize the evidence on the effectiveness and safety of an electronic monitoring system for urinary incontinence. However, the statements, conclusions, and views expressed in this report do not necessarily represent views of the experts we consulted.

#### **Results**

#### Reference Case Analysis

If no additional benefits accrue from an electronic monitoring system to assess urinary incontinence compared with standard care, we estimated that the budget required to publicly fund electronic monitoring systems to assess urinary incontinence for people who live in LTC

homes in Ontario who are eligible to receive treatment for urinary incontinence would be \$6,415,208 for the first year and \$1,591,743 for subsequent years.

Costs of labour, incontinence supplies, nursing time to develop an individual care plan, and the device are summarized as the expected net budget impact for the first year of implementing the system and subsequent years (Table 10). Implementing an electronic monitoring system to assess urinary incontinence in LTC homes would require an additional \$6,596,072 for the first year of implementation and \$1,636,619 for subsequent years.

Stratage	Yearly Cost After Implementation, \$a				
Strategy —	First Year	Subsequent Years			
Electronic monitoring system to assess urinary incontinence					
Yearly labour cost	200,694,188	200,694,188			
Yearly cost of incontinence supplies	31,809,336	31,809,336			
Yearly cost to develop an individual care plan	180,863	44,876			
Yearly cost of the device	6,415,208	1,591,743			
<u>Total yearly cost of an electronic monitoring</u> system	<u>239,099,595</u>	<u>234,140,143</u>			
Standard care					
Yearly labour cost	200,694,188	200,694,188			
Yearly cost of incontinence supplies	31,809,336	31,809,336			
Total yearly cost of standard care	232,503,524	<u>232,503,524</u>			
Net budget impact	6,596,072	1,636,619			

## Table 10: Budget Impact of Adopting Electronic Monitoring System to Assess Urinary Incontinence in Ontario—Reference Case

<sup>a</sup>Numbers might appear inexact owing to rounding.

#### Scenario Analysis

Assuming benefits (i.e., reduced toilet visits with personal support worker) of an electronic monitoring system would last for more than a year after assessment, the expected net budget impact for the first year of publicly funding the system and subsequent years is presented in Table 11. Using an electronic monitoring system to assess urinary incontinence in LTC homes would potentially reduce costs to the health care system assuming incontinence management would be better.

Stratemy	Yearly Cost After Implementation, \$a				
Strategy —	First Year	Subsequent Years			
Electronic monitoring system to assess urinary incontinence					
Yearly labour cost	183,969,672	183,969,672			
Yearly cost of incontinence supplies	26,062,532	26,062,532			
Yearly cost to develop an individual care plan	180,863	44,876			
Yearly cost of the device	6,415,208	1,591,743			
Total yearly cost of electronic monitoring system	<u>216,628,276</u>	<u>211,668,823</u>			
Standard care					
Yearly labour cost	200,694,188	200,694,188			
Yearly cost of incontinence supplies	31,809,336	31,809,336			
Total yearly cost of standard care	<u>232,503,524</u>	232,503,524			
Net budget impact	(15,875,248)	(20,834,700)			

 Table 11: Budget Impact of Adopting Electronic Monitoring System to Assess Urinary

 Incontinence in Ontario Assuming Clinical Benefits—Scenario Analysis

<sup>a</sup>Numbers might appear inexact owing to rounding.

#### Limitations

The budget required to fund an electronic monitoring system was calculated only for people with urinary incontinence who live in LTC homes (nursing homes and LTC residences) who were eligible. We were unable to calculate the budget required to fund this technology for people with urinary incontinence who are eligible to receive this treatment and require complex geriatric care in hospitals. As a result, the findings of this analysis could underestimate the actual budget to publicly fund this technology.

#### **Discussion**

Our analysis was based on the conservative assumption that 30% of people in LTC homes in Ontario would be eligible for an electronic monitoring system. This value is conservative in terms of use, and is likely to underestimate the direct costs of this technology to the health care system. Our calculations were based on the clinical outcomes of Yu et al,<sup>14</sup> which were limited by a short follow-up and by studying a single nursing home located outside Canada.

The scenario analysis showed that using an electronic monitoring system could potentially reduce costs to the Ontario health care system, largely through savings in personal support workers' time if using an electronic monitoring system improved the management of incontinence care. This savings is unlikely to have a direct budget impact, but instead could help improve efficiency in facilities through reallocation of human resources. However, given the uncertainty about how electronic monitoring systems would affect incontinence management, there is little confidence in this scenario analysis.

Not all people with urinary incontinence reside in an LTC home. If this technology were used by people receiving home care and improved management of urinary incontinence, potential

benefits might be realized for this population as well. However, we did not find any evidence to support its use for people receiving home care, and therefore the budget impact to publicly fund electronic monitoring systems for home care is unknown.

#### Conclusions

If an electronic monitoring system to assess urinary incontinence is publicly funded in Ontario for people with urinary incontinence who live in LTC homes, it would cost the health care system \$6.4 million for the first year and \$1.6 million in subsequent years for the procurement of the device. It would potentially reduce costs to the health care system if the clinical evidence shows greater effectiveness than standard care on managing incontinence, mostly by reducing time required from personal support workers.

## PATIENT, CAREGIVER, AND PUBLIC ENGAGEMENT

#### **Objective**

This analysis explored how urinary incontinence affects those who have lived experience with the condition. We focused on assessment with electronic monitoring systems for urinary incontinence.

#### Background

Public and patient engagement explores the lived experience of a person with a health condition, including the impact the condition and its treatment has on the patient, the patient's family or other caregivers, and the patient's personal environment. Public and patient engagement intends to increase awareness and build appreciation for the needs, priorities, and preferences of the person at the centre of a treatment program. Insights gained through public and patient engagement provide an in-depth picture of lived experience, through an intimate look at the values that underpin the experience.

Lived experience is a unique source of evidence about the personal impact of a health condition and how that condition is managed, including what it is like to navigate the health care system with that condition, and how technologies might or might not make a difference in people's lives. Information shared from lived experience can also identify gaps or limitations in published research (e.g., outcome measures that do not reflect what is important to those with lived experience).<sup>25-27</sup> Lived experience can also provide information or perspectives on the implications of technologies and treatments for ethical and social values. Because the needs, priorities, preferences, and values of those with lived experience in Ontario are not often adequately explored by published literature, Health Quality Ontario makes an effort to reach out to, and directly speak with, people who live with the health condition, including those who have experience with the intervention in question.

Urinary incontinence is distressing for patients and their families, and it has a substantial effect on their quality of life. Urinary incontinence mostly affects older adults. To understand how urinary incontinence affects quality of life, we heard from both people who have urinary incontinence and their families. The people we spoke to were managing urinary incontinence using various methods (including incontinence protection products); however, none of the participants had used an electronic monitoring system to assess urinary incontinence. Nevertheless, gaining an understanding of the day-to-day experience of managing urinary incontinence helps us place the potential value of this technology into context from the perspective of patients and caregivers.

#### **Methods**

#### Engagement Plan

Engagement as a concept captures a range of efforts to involve the public and patients in various domains and stages of decision-making.<sup>28</sup> Rowe and Frewer<sup>29</sup> outline three types of engagement: communication, consultation, and participation. Communication constitutes a one-way transfer of information from the sponsor to the individual, while participation involves the sponsor and individual collaborating through real-time dialogue. Consultation, on the other hand, refers to the sponsor's seeking out and soliciting information (for example, experiential

input) from the public, patients, and caregivers affected by the technology or intervention in question.<sup>30</sup>

The engagement plan for this health technology assessment was consultation. Within this type of engagement, the study design focused on interviews to examine the lived experience of patients and family members who have experience with urinary incontinence.

The qualitative interview was selected as an appropriate method because it allowed Health Quality Ontario staff to deeply explore the meaning of central themes in the lived experience of participants and their family members. We engaged people face-to-face and via phone interviews. Our main task in interviewing is to understand what people tell us and gain an understanding of the story behind their experiences.<sup>31</sup> Interviews are particularly useful for getting the story behind a participant's experiences, which was the objective in this portion of the health technology assessment. The sensitive nature of quality-of-life issues is another reason to use interviews for this project.

#### Participant Recruitment

We used an approach called purposive sampling,<sup>32-35</sup> which involves actively reaching out to patients, families, and caregivers with direct experience of the health condition and health technology or intervention being reviewed. Staff from the Patient, Caregiver, and Public Engagement team at Health Quality Ontario contacted more than 40 long-term care (LTC) facilities, nursing homes, and complex geriatric care departments in hospitals and rehabilitation centres across the province. Twenty-four facilities agreed to share our recruitment information with their residents.

This outreach resulted in connections with two family members who were interested in participating in this review. We also conducted in-person recruitment with people who reside at an LTC facility in Toronto that specializes in LTC and inpatient community health services. Unfortunately, several people who reside at this facility and have urinary incontinence were unable to participate in the interviews, as they either were unable to express themselves or did not feel comfortable sharing their experiences. This in-person recruitment resulted in six interviews. We were unable to recruit any people who had experience with using electronic monitoring systems, and we learned that many care facilities do not use an electronic monitoring system for urinary assessment because of cost constraints.

#### Inclusion Criteria

We sought to speak with people who had experienced urinary incontinence and their family members. They were not required to have direct experience with electronic monitoring systems.

#### **Exclusion Criteria**

No exclusion criteria were set.

#### Participants

We conducted six interviews with people with urinary incontinence and two interviews with family members. Two interviews were conducted over the phone, while six interviews were conducted in person at a facility in Toronto that specializes in LTC and inpatient community health services.

#### Approach

At the outset of the interviews, Patient, Caregiver, and Public Engagement staff at Health Quality Ontario explained the purpose of health technology assessments (including the role of Health Quality Ontario and the Ontario Health Technology Advisory Committee), risks to participants, and protection of personal health information. These attributes were explained to participants verbally and through a letter of information (Appendix 3). Verbal consent was then obtained from participants before commencing interviews. With the consent of these participants, interviews were audio recorded, except when consent to audio recording was not given, in which case written notes were taken.

Interviews lasted 20 to 30 minutes. They were semistructured and consisted of a series of openended questions. Questions were based on a list developed by the Health Technology Assessment International Interest Group on Patient and Citizen Involvement in Health Technology Assessment.<sup>36</sup> Questions focused on how urinary incontinence affected the quality of life for both patients and families, the lived experience with urinary incontinence, and methods of managing urinary incontinence, as well as patients' values, preferences, and expectations regarding incontinence protection products. In addition, we also sought their views on their experience (if any) with electronic monitoring systems. See Appendix 4 for our interview guide.

### Data Extraction and Analysis

We used a modified version of a grounded-theory methodology to analyze interview transcripts, because it captured and allowed for elements of the lived experience to be assigned themes and compared among participants. The inductive nature of grounded theory follows an iterative process of eliciting, documenting, and analyzing responses while simultaneously collecting and analyzing data using a constant comparative approach.<sup>37,38</sup> We used the qualitative data analysis software NVivo (QSR International) to identify and interpret patterns in interviews. The patterns we identified then allowed us to highlight how health conditions and treatments affected patients and their family members.

#### **Results**

#### Health Conditions Leading to Urinary Incontinence

Patients' length of experience with urinary incontinence varied from a few months to more than 10 years. For example, some people had first experienced urinary incontinence during childhood; others first experienced it during their later years. Patients and family members reported that various health conditions led to urinary incontinence including Alzheimer's disease, dementia, stroke, injuries, cancer, or surgeries, and that those conditions had eventually led them to be admitted to care facilities. Complications of urinary incontinence together with other health conditions caused serious challenges for patients as well as for their family members.

It happened when I collapsed with my back. Then, you know, I was numb from the waist down, so that caused the incontinence....

So the dementia added another layer of complication. He became more uncertain about when he had to go, and he couldn't always explain it. At this point, in 2017, I would say he is incontinent, but not because of lack of control, but because he just doesn't know whether he has to go or not. The amazing thing about him is that he will look at me earnestly. When I ask, "Do you have to go to the washroom?" ... he'll say, "I don't know."

I didn't really identify it; I just thought I had to pee a lot, and I didn't really know why, ... and I'd be surprised when I took down my pull-ups and they'd be wet, because I didn't expect them to be....

#### Quality of Life for Patients

While the consequences of urinary incontinence were unique to each person, almost everyone shared how urinary incontinence changed their own or their family members' quality of life. This included serious adjustments to their daily routine including restricting food and fluid intake, limits on places they visited, frequent toilet visits, and less engagement in social activities.

#### Social and Physical Impacts

Participants spoke about their lives before urinary incontinence as being fairly active and independent and then shared how their lifestyles were forced to change following the onset of urinary incontinence. Many shared that urinary incontinence led to fewer established social interactions and added a burden to activities they enjoyed before diagnosis.

Well, not just that, it's the walking too. Also I like to dance and I like to ride my bicycle and yeah, it's going to affect my life. I think I'm going to be saddled in the house.

I need to know where bathrooms are. I usually shop in the same places, and I know where the bathrooms are. But yes, I need to know where they are. Well, when I go to a new mall or store—I'm visually impaired, so I don't go to new places unless somebody is with me....

#### **Emotional Impacts**

Almost everyone shared their constant struggle with as well as the stress of managing urinary incontinence. Feelings of shame and embarrassment were common among respondents. Loss of body control, and especially being incontinent in public, was seen as a loss of dignity. This caused emotional stress and damaged respondents' self-esteem, sometimes leading to social isolation.

It depends. You know, it affects every part of [life], because I no longer have control when I move, or sneeze, or cough, or laugh.... Well, before I could just simply go out and not be affected by stress incontinence. And ... sometimes it's very undignified.

I don't like any of this stuff. Who does? Especially when, you know, you've been independent all your life and then you've got to rely on people to look after you when you wet yourself.

I went one time to the grocery store. Thank God, it was my daughter-in-law that took me. And while I was reaching for something, one of the bags broke ... in the grocery store.... And I said, "That's it; I will never, never—never." And I never did. Had I not been able to get back to going normal, I would never have left my room.

Some family members shared how their loved ones kept their urinary incontinence secret because they considered it to be a private topic and assumed there was a taboo surrounding an open discussion of such an issue. Such feelings inhibited them from seeking support from medical professionals or the staff at LTC homes. As a result, family members had to intervene and advocate on their behalf for them to receive the care and support that they required.

So she was getting worse; she was wearing, like, two pairs of underwear because she would leak.... So I let the nurse know.... It was sad to see my mother, you know, take one step further into the whole disease. [S]he was at the stage for eventually not having control over her bladder and her bowels. [It's] a sad thing.

#### **Quality of Life for Family Members**

Family caregivers described how caring for a person with urinary incontinence requires great attention. It requires making adjustments to the routine, in particular when people with urinary incontinence are away from their home and in public.

It was just part of life. With being a caregiver, this is all part of the whole business. You have to keep adjusting all the time, and this was a major part of it. It's amazing what you look back on and you think, "My gosh, how did I do that?"

I would take him in the women's [washroom]; this might be some humour. I insisted we go into women's washrooms always because I wasn't willing to deal with urinals, myself, in the men's. He would swish in the wheelchair, and if there was a woman at the sink, you know, doing her hair or washing her hands, we'd always get a funny look as we—and he would salute as we swished into the disability cubicle. We kept the door shut and we're very ... as discreet as we could be.

Interviews with family members also indicated challenges they faced because they lacked knowledge of how to look after someone with urinary incontinence. A lack of advice and information about managing the condition increased the workload and compromised the quality of life for family members.

Middle of the night was the hard time because I was on my own. You know, when I had to change the bed. It took me a long time to discover disposable pads. I didn't know they existed. And they were such a blessing. When one of the pharmacists mentioned, "Why aren't you using these?" And I said, "What? They exist? Let me at them." So we find out about these things as caregivers just by accident and by talking with each other, mostly, ... and people have to say, "Oh, didn't you know?" And I don't know what the answer to that is because it's a whole new world you move into, of course.

#### Managing Urinary Incontinence

Patients reported that they have used a variety of measures to manage urinary incontinence. Use of incontinence protection products was most common, while use of bedpans, commodes, and catheters was also reported. Although none of the people enjoyed wearing incontinence aids, pull-up briefs were the most preferred product. Bedpans and catheters were the least preferred products.

[Pull-up briefs are] easy for me right now to step into them.... Yes, I didn't like them, and I wanted to look forward to wearing my panties again, but that hasn't happened; I'm still on them.

A bedpan [was used] when I'm sick. I didn't like the bedpan, hard to get on the bedpan. Can't hold it in until the bedpan is placed.

There was [a catheter] in the beginning after surgery. I hated it; ... it hurts to put it in and pull it out, and it's uncomfortable to go anywhere. It's a terrible procedure, I think.

I got a commode—I rented it for \$50 a month, and I had it right beside my bed, so if I got the urge, I could make it, but I usually never made it in time.

#### Patient Preferences for Incontinence Products

Various urinary incontinence products, including adult diapers, pull-up diapers, pads, briefs, and liners were used by those who participated in the interviews. When participants considered what incontinence products would be most suitable, factors included absorbency, size, comfort, cost, quality, and ability to protect skin. While effective protection against leaks was important when choosing a product, bulkiness of the product was crucial, as these people worried that wearing such products would be visible to others.

She's just a tiny lady, so it was a kind of product that was small enough for her; ... the first [product she had tried] was a little bulky, and she was then aware that she wasn't wearing underwear and that kind of made her sad. So we were able to find a smaller one that fit better and then ... she didn't get the feeling that she was wearing a diaper. [S]he was more [receptive] to wearing that one. ... It was important that she had something that ... would still protect her and her clothing.

They were soft, and with the smaller size, it didn't feel like a diaper.... I guess with modern technology they're able to make or use products that are thinner but still absorb as much.

When they were able to find the right size and with a thinner material, she ... felt like nobody could see it through her clothes.

#### Benefits of Incontinence Protection Products

Both patients and family members thought that incontinence protection products helped them and their loved ones to regain at least some of their independence and a degree of freedom. Wearing incontinence products gave them the sense of protection when being away from home or from LTC homes and reduced the burden of toilet route planning.

I [thought wearing incontinence products] was very important for her because she didn't feel like she was losing her dignity. Because she was a woman that was very prim and proper, ... and that kind of thing was very important to her.

Several participants spoke of the health benefits of using incontinence protection products. These included protection against skin irritation or sores, as well as reducing concerns about odour.

Urinary incontinence just goes on. I know they use briefs, and it's been a marvelous product so far. It does seem to be protecting him down there. He doesn't seem to have any bedsores or any chafing or wetness that is causing trouble.... I mean, of course he's sore, but it's nothing like what it was when I had him at home. I was using baby powder and the wet wipes—not in that order—to keep him as dry as possible.

#### Challenges With Managing Urinary Incontinence

Patients and family members were asked about the challenges they experienced when managing urinary incontinence. Despite the fact that incontinence aids are designed to absorb

liquid fully and protect skin, in some cases these products were not meeting all expectations of patients.

#### Social Challenges

Some patients thought that wearing incontinence products was humiliating, particularly if products were visible to others. Further, several participants were vocal about how dependence on others for their self-care reduced their freedom and privacy.

When it was up my back with—like I've been wearing my long jacket ... because I think, "Oh, people will know I've got the pad on." So I've been wearing this long jacket.... Well, it's embarrassing and you don't want people to see it on you.

The uncomfortableness. Like I feel I have a rash, you know, on my legs. I've been putting stuff on it. It's just embarrassing, too, you know. But now I'm going to be getting up on the walker so I don't want to look abnormal, and that's why I went to the smaller pad. But I don't know. Can you still tell if I'm wearing one? I'm wearing the wrong jacket, but can you tell that I'm wearing one?

#### Challenges in Long-Term Care Facilities

Overall, patients and family members appreciated the care and support that they received from staff at LTC homes; however, several interviewees shared their frustration over the challenges they faced during their stays. Not being able to make decisions about their self-care routine was commonly highlighted. According to some people, it took longer to get assistance from staff during meal times or at night when fewer staff are available.

I think [I wait] 10 to 15 minutes. Does that sound right? I think it's average.... Then you wet yourself and you wet the bed.... Well, sometimes somebody comes with a flashlight in the middle of the night.

The lack of privacy and the lack of power to make decisions regarding their care or toileting times, together with the lack of individualized care plans was worrisome, while the sex of personal support workers was also a concern for some people. It is clear from interviews that there are some unmet needs of the patients especially with regard to care routines.

Been independent all my life. Oh, yeah. I find it embarrassing, especially when you have men nurses. And there's a few here. Four or five men nurses.... I don't request them. They just change your nurse every day or every two days.... You know, you've been independent all your life, and then you've got to rely on people to look after you when you wet yourself.

Of course, they try to get them onto a routine as much as possible. But this is why he is parked on the toilet for an hour every morning. They pretty much got him going at that time. It's still erratic, as I say. He might go in the afternoon, and you can only find out when you smell him and think, "Oh, oh. Something's happened." And I have to run and get someone.

A few people shared it was embarrassing for them to request staff support for a "false alarm," which would waste time for staff; however, the worry of incontinence left them with no alternative.

Yes, because I did know it was coming, I just couldn't do anything about it. And that was very off ... I'd just break air or something and I was sure I had gone to the bathroom.... But lots of times ... Oh, I felt bad, you know, making them come if I didn't have a problem. But they never made me feel bad.... Yeah, I'd go, "Gee, I'm sorry," you know, that kind of thing.

#### Financial Barriers

Nearly all participants stated that the cost of incontinence protection products is their biggest barrier to managing urinary incontinence. Some people acknowledged that they have financial support from their family; however, several respondents felt the lack of a publicly funded system to cover the cost of incontinence protection products. A lack of financial resources also led some people to compromise the quality of the products they purchased or to delay changing times, both of which reduced their quality of life and health.

I don't like having to wear a sanitary napkin. I'm down to the smaller ones now, but it's expensive, too. I've used a smaller one. I've been using bigger ones. I mean it's quite costly.

They're expensive—very expensive. Because my daughter's paying for them, and my son. Yeah, my children pay for my extra expenses, ... and I wouldn't have been able to pay for that if my kids hadn't paid for it. So they've been paying for my extra stuff.

#### Views on Electronic Monitoring System to Assess Urinary Incontinence

None of the patients or family members had heard of an incontinence product with electronic sensors that can detect and record urination patterns. When information was presented to participants about these systems during interviews, many stated that they were interested in learning more about the products.

Well, I can tell you I have fascinated the staff on his floor. They said, "What? A sensor in the briefs? Really? How would it work?" And I'm curious too. Would the sensor be manually moved from brief to brief or do the briefs come with them built in? I'm fascinated that such a technology can exist. And they're all mulling this over, too, the ones I talked with.

That sounds like magic to me. It's just amazing. But it sounds very good. I don't know if it would fit that profile as well simply because of the complication of the codeine he's getting. But I know that's—I'm sure you'll work on that, too. Maybe it'll work better on new residents when you're trying to figure out right away what is the right routine for this person.

#### **Discussion**

Six people with urinary incontinence and two family caregivers participated in interviews. The findings of the patient engagement review revealed the substantial burden and challenges experienced by people with urinary incontinence and their families regardless of how long they had had the condition. Various health conditions led people to develop urinary incontinence and eventually to be admitted to LTC homes. They revealed that urinary incontinence greatly affected their day-to-day function, and in particular limited their independence and social interactions. The emotional consequences of urine incontinence were substantial: many lived with the fear of being embarrassed and reported losing self-esteem. Several measures were

#### **Patient Preferences and Values**

used by people to manage incontinence. Urine incontinence protection products, such as disposable briefs, ranked at the top. When people selected the most appropriate product, they considered several factors, including absorbency, size, comfort, cost, quality, and ability to protect skin.

Many patients believed that urinary incontinence protection products help them manage the social and emotional effects of incontinence by supporting regained independence and a certain degree of freedom. Financial challenges were the most significant barrier people faced, and many were concerned about the lack of financial support to cover their costs. None of the participants was aware of disposable briefs with electronic sensors that can detect and record urination patterns. Many were interested in learning more about the product.

# Conclusion

Patients with urinary incontinence face serious emotional, social and physical challenges that affect their families as well. Respondents reported the condition limits their independence, sense of freedom, social interactions, and ability to engage in day-to-day activities. Patients use various measures to manage incontinence, and incontinence protection products, such as disposable briefs, were ranked at the top. None of the patients or families we interviewed were aware of a disposable product with electronic sensors that can detect and record urination patterns. We do not know how people would see the benefits or challenges of using an electronic monitoring system to assess urinary incontinence, what expectations they would have for the product, or how its use would affect people with urinary incontinence and their families.

# **OVERALL CONCLUSIONS**

It is uncertain if the use of an electronic monitoring system to assess incontinence improves the management of incontinence compared with manual assessments of incontinence for people living in a LTC home, nursing facilities, or hospital units with complex geriatric in-patients

We did not identify any cost-effectiveness or cost-utility studies of an electronic monitoring system to assess urinary incontinence. If an electronic monitoring system to assess urinary incontinence is publicly funded in Ontario for people with urinary incontinence who live in LTC homes, it would cost the health care system \$6.4 million for the first year and \$1.6 million in subsequent years. It would potentially reduce costs to the health care system if the clinical evidence shows greater effectiveness than standard care on the management of urinary incontinence, mostly by reducing time required from personal support workers.

People with urinary incontinence face emotional, social, and physical challenges that affect their families as well. Respondents reported the condition limits their independence, sense of freedom, social interactions, and ability to engage in day-to-day activities. Many LTC homes do not use an electronic monitoring system to assess urinary incontinence because of its cost. None of the people or families we interviewed were aware of a disposable product with electronic sensors that can detect and record urination patterns. We do not know how people with urinary incontinence would see the benefits or challenges of using the electronic monitoring system to assess their incontinence patterns, what expectations they would have for the product, or how its use would affect people with urinary incontinence and their families.

# ABBREVIATIONS

GRADE	Grading of Recommendations Assessment, Development, and Evaluation
ICER	Incremental cost-effectiveness ratio
IQR	Interquartile range
LHIN	Local Health Integrated Network
LTC	Long-term care
NICE	National Institute for Health and Care Excellence
PRISMA	Preferred Reporting Items for Systematic reviews and Meta- analyses
QALY	Quality-adjusted life-year

# GLOSSARY

Disposable sensor briefs	A single-use undergarment with an electronic sensor designed to monitor and track the wearer's voiding patterns and volume. The information from the censor assists continence care professionals in making informed decisions about a person's incontinence management needs.
Observational study	A study in which the researcher is unable to control how subjects are assigned to groups or which treatments each group receives. Generally, investigators observe real-world changes in health status in relation to changes in other patient characteristics.

# **APPENDICES**

## **Appendix 1: Literature Search Strategies**

#### Clinical Evidence Search

#### Search date: June 9, 2017

**Databases searched:** All Ovid MEDLINE, Embase, Cochrane Database of Systematic Reviews, CRD Health Technology Assessment Database, Cochrane Central Register of Controlled Trials, NHS Economic Evaluation Database, CINAHL

Database: EBM Reviews - Cochrane Central Register of Controlled Trials <April 2017>, EBM Reviews - Cochrane Database of Systematic Reviews <2005 to May 31, 2017>, EBM Reviews - Health Technology Assessment <4th Quarter 2016>, EBM Reviews - NHS Economic Evaluation Database <1st Quarter 2016>, Embase <1980 to 2017 Week 23>, All Ovid MEDLINE(R) <1946 to Present>

Search Strategy:

- -----
- 1 exp urinary incontinence/ (94858)
- 2 Incontinence pads/ (1933)
- 3 Absorbent pads/ (224)
- 4 Diapers, Adult/ (120)
- 5 (incontinen\* or continence or diaper\* or voiding or urination or micturition or
- toileting).ti,ab,kf. (175868)
- 6 or/1-5 (204263)
- 7 Monitoring, Physiologic/is (10244)
- 8 telemetry/ (24206)
- 9 Telemedicine/ (34016)
- 10 Monitoring, Ambulatory/ (17809)
- 11 Biosensing Techniques/ (51065)
- 12 Clinical Alarms/ (1383)
- 13 Electronics, Medical/ (6650)
- 14 Remote Sensing Technology/ (7208)
- 15 Diagnosis, Computer-Assisted/ (58879)
- 16 Computer Systems/ (36383)
- 17 or/7-16 (237767)
- 18 6 and 17 (618)

19 ((incontinen\* or continence or diaper\* or voiding or urination or micturition or toileting) adj6 (sensor or sensors or monitor\* or telemonitor\* or tracker\* or tracking or detector\* or logger\* or logging or alarm or alarms)).ti,ab,kf. (607)

20 ((urinary or urine) adj5 ((sensor or sensors or monitor\* or telemonitor\* or tracker\* or tracking or detector\* or logger\* or logging or alarm or alarms) adj3 (electronic\* or smart or intelligent or Internet or wireless\* or mobile or Bluetooth))).ti,ab,kf. (41)

21 ((incontinen\* or continence or diaper\* or voiding or urination or micturition or toileting) and ((electronic\* or smart or intelligent or Internet or wireless\* or mobile or Bluetooth) adj5 (system or systems or management or device\* or technolog\* or assessment\*))).ti,ab,kf. (286)

- 22 (TENA or Simavita or Simpad or SenseUrine).ti,ab,kf. (112)
- 23 or/18-22 (1537)
- 24 exp Animals/ not Humans/ (14493416)
- 25 23 not 24 (1087)

26 adolescent/ or exp child/ or exp infant/ or (child or children or childhood or teen\* or adolescen\* or juvenile or young people or young person\* or pediatric\* or paediatric\*).ti. (6772709)

- exp adult/ or (adult\* or elder\* or geriatric\*).ti,ab. (14648239)
- 28 26 not 27 (3796347)
- 29 25 not 28 (943)
- 30 limit 29 to english language [Limit not valid in CDSR; records were retained] (847)
- 31 30 use ppez,coch,cctr,clhta,cleed (476)
- 32 urine incontinence/ (39625)
- 33 mixed incontinence/ (1522)
- 34 stress incontinence/ (30148)
- 35 urge incontinence/ (6742)
- 36 urine incontinence device/ (10)
- 37 incontinence aid/ (36)
- 38 diaper/ (1422)
- 39 adult diaper/ (120)
- 40 (incontinent or continence or diapert or voiding or urination or micturition or
- toileting).tw,kw. (177662)
- 41 or/32-40 (195026)
- 42 physiologic monitoring/ (56165)
- 43 telemedicine/ (34016)
- 44 telehealth/ (20642)
- 45 urological monitoring device/ (9)
- 46 telemonitoring/ (1955)
- 47 alarm monitor/ (776)
- 48 alarm monitoring/ (748)
- 49 medical electronics/ (6649)
- 50 remote sensing/ (5330)
- 51 wireless communication/ (3537)
- 52 electronic sensor/ (1817)
- 53 or/42-52 (110667)
- 54 41 and 53 (320)

55 ((incontinen\* or continence or diaper\* or voiding or urination or micturition or toileting) adj6 (sensor or sensors or monitor\* or telemonitor\* or tracker\* or tracking or detector\* or logger\* or logging or alarm or alarms)).tw,kw,dv. (642)

56 ((urinary or urine) adj5 ((sensor or sensors or monitor\* or telemonitor\* or tracker\* or tracking or detector\* or logger\* or logging or alarm or alarms) adj3 (electronic\* or smart or intelligent or Internet or wireless\* or mobile or Bluetooth))).tw,kw,dv. (44)

57 ((incontinen\* or continence or diaper\* or voiding or urination or micturition or toileting) and ((electronic\* or smart or intelligent or Internet or wireless\* or mobile or Bluetooth) adj5 (system or systems or management or device\* or technolog\* or assessment\*))).tw,kw,dv. (336)

- 58 (TENA or Simavita or Simpad or SenseUrine).tw,kw,dv. (121)
- 59 or/54-58 (1356)
- 60 (exp animal/ or nonhuman/) not exp human/ (10145147)
- 61 59 not 60 (1204)

62 exp juvenile/ or (child or children or childhood or teen\* or adolescen\* or juvenile or youth or young people or young person\* or pediatric\* or paediatric\*).ti. (4223915)

- 63 exp adult/ or (adult\* or elder\* or geriatric\*).ti,ab. (14648239)
- 64 62 not 63 (2760873)
- 65 61 not 64 (1071)
- 66 limit 65 to english language [Limit not valid in CDSR; records were retained] (956)

- 67 66 use emez (448)
- 68 31 or 67 (924)
- 69 68 use ppez (424)
- 70 68 use coch (0)
- 71 68 use cctr (51)
- 72 68 use clhta (0)
- 73 68 use cleed (1)
- 74 68 use emez (448)
- 75 remove duplicates from 68 (660)

#### EBSCOhost CINAHL

#	Query	Results
S1	(MH "Urinary Incontinence+")	9,015
S2	(MH "Incontinence Aids")	873
S3	(MH "Toileting")	464
S4	(MH "Diapers")	291
	TI(incontinen* or continence or diaper* or voiding or urination or	
S5	micturition or toileting)	9,333
	AB(incontinen* or continence or diaper* or voiding or urination or	
S6	micturition or toileting)	9,620
S7	S1 OR S2 OR S3 OR S4 OR S5 OR S6	18,491
S8	(MH "Monitoring, Physiologic")	15,858
S9	(MH "Telemetry")	1,522
S10	(MH "Telemedicine")	6,804
S11	(MH "Biosensing Techniques")	240
S12	(MH "Equipment Alarm Systems")	592
S13	(MH "Wearable Sensors")	349
S14	(MH "Diagnosis, Computer Assisted")	3,366
S15	(MH "Computer Systems")	1,625
S16	(MH "Therapy, Computer Assisted")	4,622
S17	S8 OR S9 OR S10 OR S11 OR S12 OR S13 OR S14 OR S15 OR S16	33,543
S18	S7 AND S17	62
	((incontinen* or continence or diaper* or voiding or urination or micturition	
	or toileting) N6 (sensor or sensors or monitor* or telemonitor* or tracker*	
S19	or tracking or detector* or logger* or logging or alarm or alarms))	56
	((urinary or urine) and ((sensor or sensors or monitor* or telemonitor* or	
	tracker* or tracking or detector* or logger* or logging or alarm or alarms)	
	N3 (electronic* or smart or intelligent or Internet or wireless* or mobile or	
S20	Bluetooth)))	31
	((incontinen* or continence or diaper* or voiding or urination or micturition	
	or toileting) and ((electronic* or smart or intelligent or Internet or wireless*	
	or mobile or Bluetooth) N5 (system or systems or management or	
S21	device* or technolog* or assessment*)))	45
S22	(TENA or Simavita or Simpad or SenseUrine)	17
S23	S18 OR S19 OR S20 OR S21 OR S22	189
S24	(MH "Vertebrates+") NOT (MH "Human")	135,083
S25	S23 NOT S24	189
	(MH "Adolescence+") OR (MH "Child+") OR (child or children or	
	childhood or teen* or adolescen* or juvenile or youth or young people or	
S26	young person* or pediatric* or paediatric*)	863,466

S27	(MH "Adult+") OR (adult* or elder* or geriatric*)	1,408,067
S28	S26 NOT S27	542,105
S29	S25 NOT S28	170
S30	S25 NOT S28 Limiters - English Language	165

#### **Grey Literature**

Performed on: March 16-21, 2017

#### Websites searched:

HTA Database Canadian Repository, Alberta Health Technologies Decision Process reviews, Canadian Agency for Drugs and Technologies in Health (CADTH), Institut national d'excellence en santé et en services sociaux (INESSS), Institute of Health Economics (IHE), McGill University Health Centre Health Technology Assessment Unit, National Institute for Health and Care Excellence (NICE), Agency for Healthcare Research and Quality (AHRQ) Evidence-based Practice Centers, Australian Government Medical Services Advisory Committee, Centers for Medicare & Medicaid Services Technology Assessments, Institute for Clinical and Economic Review, Ireland Health Information and Quality Authority Health Technology Assessments, Washington State Health Care Authority Health Technology Reviews, ClinicalTrials.gov

#### Keywords used:

Incontinence, continence, urination, diaper, diapers, voiding, micturition, toileting, urinary, urine

Results: 3

# Economic Evidence Search

#### Search date: June 12, 2017

**Databases searched:** All Ovid MEDLINE, Embase, Cochrane Database of Systematic Reviews, CRD Health Technology Assessment Database, Cochrane Central Register of Controlled Trials, NHS Economic Evaluation Database, CINAHL

\_\_\_\_\_

Database: EBM Reviews - Cochrane Central Register of Controlled Trials <April 2017>, EBM Reviews - Cochrane Database of Systematic Reviews <2005 to June 9, 2017>, EBM Reviews - Health Technology Assessment <4th Quarter 2016>, EBM Reviews - NHS Economic Evaluation Database <1st Quarter 2016>, Embase <1980 to 2017 Week 24>, All Ovid MEDLINE(R) <1946 to Present>

Search Strategy:

- 1 exp urinary incontinence/ (95001)
- 2 Incontinence pads/ (1936)
- 3 Absorbent pads/ (226)
- 4 Diapers, Adult/ (121)
- 5 (incontinen\* or continence or diaper\* or voiding or urination or micturition or
- toileting).ti,ab,kf. (176158)
- 6 or/1-5 (204601)
- 7 Monitoring, Physiologic/is (10244)
- 8 telemetry/ (24231)

- 9 Telemedicine/ (34118)
- 10 Monitoring, Ambulatory/ (17823)
- 11 Biosensing Techniques/ (51156)
- 12 Clinical Alarms/ (1388)
- 13 Electronics, Medical/ (6654)
- 14 Remote Sensing Technology/ (7233)
- 15 Diagnosis, Computer-Assisted/ (58926)
- 16 Computer Systems/ (36407)
- 17 or/7-16 (238095)
- 18 6 and 17 (618)

19 ((incontinen\* or continence or diaper\* or voiding or urination or micturition or toileting) adj6 (sensor or sensors or monitor\* or telemonitor\* or tracker\* or tracking or detector\* or logger\* or logging or alarm or alarms)).ti,ab,kf. (607)

20 ((urinary or urine) adj5 ((sensor or sensors or monitor\* or telemonitor\* or tracker\* or tracking or detector\* or logger\* or logging or alarm or alarms) adj3 (electronic\* or smart or intelligent or Internet or wireless\* or mobile or Bluetooth))).ti,ab,kf. (41)

21 ((incontinen\* or continence or diaper\* or voiding or urination or micturition or toileting) and ((electronic\* or smart or intelligent or Internet or wireless\* or mobile or Bluetooth) adj5 (system or systems or management or device\* or technolog\* or assessment\*))).ti,ab,kf. (289)

- 22 (TENA or Simavita or Simpad or SenseUrine).ti,ab,kf. (112)
- 23 or/18-22 (1540)
- 24 economics/ (252084)

25 economics, medical/ or economics, pharmaceutical/ or exp economics, hospital/ or economics, nursing/ or economics, dental/ (770735)

26 economics.fs. (401378)

27 (econom\* or price or prices or pricing or priced or discount\* or expenditure\* or budget\* or pharmacoeconomic\* or pharmaco-economic\*).ti,ab,kf. (752140)

- 28 exp "costs and cost analysis"/ (538440)
- 29 (cost or costs or costing or costly).ti. (232101)
- 30 cost effective\*.ti,ab,kf. (268578)

31 (cost\* adj2 (util\* or efficacy\* or benefit\* or minimi\* or analy\* or saving\* or estimate\* or allocation or control or sharing or instrument\* or technolog\*)).ab. (174331)

- 32 models, economic/ (10609)
- 33 markov chains/ or monte carlo method/ (69659)
- 34 (decision adj1 (tree\* or analy\* or model\*)).ti,ab,kf. (34636)
- 35 (markov or markow or monte carlo).ti,ab,kf. (110522)
- 36 quality-adjusted life years/ (32618)
- 37 (QOLY or QOLYs or HRQOL or HRQOLs or QALY or QALYs or QALE or QALEs).ti,ab,kf. (55815)
- 38 ((adjusted adj (quality or life)) or (willing\* adj2 pay) or sensitivity analys\*s).ti,ab,kf. (90384)
- 39 or/24-38 (2264550)
- 40 23 and 39 (74)
- 41 40 use ppez,coch,cctr,clhta (31)
- 42 23 use cleed (1)
- 43 41 or 42 (32)
- 44 limit 43 to english language [Limit not valid in CDSR; records were retained] (27)
- 45 urine incontinence/ (39712)
- 46 mixed incontinence/ (1528)
- 47 stress incontinence/ (30183)
- 48 urge incontinence/ (6755)
- 49 urine incontinence device/ (10)

- 50 incontinence aid/ (36)
- 51 diaper/ (1423)
- 52 adult diaper/ (121)

53 (incontinent or continence or diaper\* or voiding or urination or micturition or

- toileting).tw,kw. (177958)
- 54 or/45-53 (195359)
- 55 physiologic monitoring/ (56215)
- 56 telemedicine/ (34118)
- 57 telehealth/ (20681)
- 58 urological monitoring device/ (9)
- 59 telemonitoring/ (1964)
- 60 alarm monitor/ (781)
- 61 alarm monitoring/ (749)
- 62 medical electronics/ (6653)
- 63 remote sensing/ (5354)
- 64 wireless communication/ (3563)
- 65 electronic sensor/ (1821)
- 66 or/55-65 (110895)
- 67 54 and 66 (320)

68 ((incontinen<sup>\*</sup> or continence or diaper<sup>\*</sup> or voiding or urination or micturition or toileting) adj6 (sensor or sensors or monitor<sup>\*</sup> or telemonitor<sup>\*</sup> or tracker<sup>\*</sup> or tracking or detector<sup>\*</sup> or logger<sup>\*</sup> or logging or alarm or alarms)).tw,kw,dv. (642)

69 ((urinary or urine) adj5 ((sensor or sensors or monitor\* or telemonitor\* or tracker\* or tracking or detector\* or logger\* or logging or alarm or alarms) adj3 (electronic\* or smart or intelligent or Internet or wireless\* or mobile or Bluetooth))).tw,kw,dv. (44)

70 ((incontinen\* or continence or diaper\* or voiding or urination or micturition or toileting) and ((electronic\* or smart or intelligent or Internet or wireless\* or mobile or Bluetooth) adj5 (system or systems or management or device\* or technolog\* or assessment\*))).tw,kw,dv. (339)

71 (TENA or Simavita or Simpad or SenseUrine).tw,kw,dv. (121)

- 72 or/67-71 (1359)
- 73 Economics/ (252084)

74 Health Economics/ or Pharmacoeconomics/ or Drug Cost/ or Drug Formulary/ (126344)

- 75 Economic Aspect/ or exp Economic Evaluation/ (414033)
- 76 (econom\* or price or prices or pricing or priced or discount\* or expenditure\* or budget\* or pharmacoeconomic\* or pharmaco-economic\*).tw,kw. (776233)
- 77 exp "Cost"/ (538440)
- 78 (cost or costs or costing or costly).ti. (232101)
- 79 cost effective\*.tw,kw. (279310)

80 (cost\* adj2 (util\* or efficac\* or benefit\* or minimi\* or analy\* or saving\* or estimate\* or allocation or control or sharing or instrument\* or technolog\*)).ab. (175402)

- 81 Monte Carlo Method/ (56576)
- 82 (decision adj1 (tree\* or analy\* or model\*)).tw,kw. (38325)
- 83 (markov or markow or monte carlo).tw,kw. (115417)
- 84 Quality-Adjusted Life Years/ (32618)
- 85 (QOLY or QOLYs or HRQOL or HRQOLs or QALY or QALYs or QALE or QALEs).tw,kw. (59557)
- 86 ((adjusted adj (quality or life)) or (willing\* adj2 pay) or sensitivity analys\*s).tw,kw. (109486)
- 87 or/73-86 (1914567)
- 88 72 and 87 (128)
- 89 88 use emez (34)
- 90 limit 89 to english language [Limit not valid in CDSR; records were retained] (31)

- 91 44 or 90 (58)
- 92 91 use ppez (24)
- 93 91 use emez (31)
- 94 91 use cctr (2)
- 95 91 use coch (0)
- 96 91 use clhta (0)
- 97 91 use cleed (1)
- 98 remove duplicates from 91 (42)

### EBSCOhost CINAHL

#	Query	Results
S1	(MH "Urinary Incontinence+")	9,016
S2	(MH "Incontinence Aids")	873
S3	(MH "Toileting")	464
S4	(MH "Diapers")	291
S5	TI(incontinen* or continence or diaper* or voiding or urination or micturition or toileting)	9,334
S6	AB(incontinen* or continence or diaper* or voiding or urination or micturition or toileting)	9,620
S7	S1 OR S2 OR S3 OR S4 OR S5 OR S6	18,492
S8	(MH "Monitoring, Physiologic")	15,859
S9	(MH "Telemetry")	1,522
S10	(MH "Telemedicine")	6,805
S11	(MH "Biosensing Techniques")	240
S12	(MH "Equipment Alarm Systems")	592
S13	(MH "Wearable Sensors")	349
S14	(MH "Diagnosis, Computer Assisted")	3,366
S15	(MH "Computer Systems")	1,625
S16	(MH "Therapy, Computer Assisted")	4,622
S17	S8 OR S9 OR S10 OR S11 OR S12 OR S13 OR S14 OR S15 OR S16	33,545
S18	S7 AND S17	62
S19	((incontinen* or continence or diaper* or voiding or urination or micturition or toileting) N6 (sensor or sensors or monitor* or telemonitor* or tracker* or tracking or detector* or logger* or logging or alarm or alarms))	56

S20	((urinary or urine) and ((sensor or sensors or monitor* or telemonitor* or tracker* or tracking or detector* or logger* or logging or alarm or alarms) N3 (electronic* or smart or intelligent or Internet or wireless* or mobile or Bluetooth)))	31
S21	((incontinen* or continence or diaper* or voiding or urination or micturition or toileting) and ((electronic* or smart or intelligent or Internet or wireless* or mobile or Bluetooth) N5 (system or systems or management or device* or technolog* or assessment*)))	45
S22	(TENA or Simavita or Simpad or SenseUrine)	17
S23	S18 OR S19 OR S20 OR S21 OR S22	189
S24	(MH "Economics")	11,245
S25	(MH "Economic Aspects of Illness")	6,787
S26	(MH "Economic Value of Life")	520
S27	MH "Economics, Dental"	108
S28	MH "Economics, Pharmaceutical"	1,789
S29	MW "ec"	143,318
S30	(econom* or price or prices or pricing or priced or discount* or expenditure* or budget* or pharmacoeconomic* or pharmaco-economic*)	220,496
S31	(MH "Costs and Cost Analysis+")	86,016
S32	TI cost*	40,594
S33	(cost effective*)	29,455
S34	AB (cost* N2 (util* or efficacy* or benefit* or minimi* or analy* or saving* or estimate* or allocation or control or sharing or instrument* or technolog*))	20,340
S35	(decision N1 (tree* or analy* or model*))	5,325
S36	(markov or markow or monte carlo)	3,480
S37	(MH "Quality-Adjusted Life Years")	2,721
S38	(QOLY or QOLYs or HRQOL or HRQOLs or QALY or QALYs or QALE or QALEs)	6,599
S39	((adjusted N1 (quality or life)) or (willing* N2 pay) or sensitivity analys?s)	12,371
S40	S24 OR S25 OR S26 OR S27 OR S28 OR S29 OR S30 OR S31 OR S32 OR S33 OR S34 OR S35 OR S36 OR S37 OR S38 OR S39	294,862
S41	S23 AND S40	12
S42	S23 AND S40 Narrow by Language: - english	12

## **Grey Literature**

Performed on: May 16-21, 2017; June 12, 2017.

Websites searched:

HTA Database Canadian Repository, Alberta Health Technologies Decision Process reviews, Canadian Agency for Drugs and Technologies in Health (CADTH), Institut national d'excellence en santé et en services sociaux (INESSS), Institute of Health Economics (IHE), McGill University Health Centre Health Technology Assessment Unit, National Institute for Health and Care Excellence (NICE), Agency for Healthcare Research and Quality (AHRQ) Evidence-based Practice Centers, Australian Government Medical Services Advisory Committee, Centers for Medicare & Medicaid Services Technology Assessments, Institute for Clinical and Economic Review, Ireland Health Information and Quality Authority Health Technology Assessments, Washington State Health Care Authority Health Technology Reviews, ClinicalTrials.gov, Tufts Cost-Effectiveness Analysis Registry.

Keywords used:

Incontinence, continence, urination, diaper, diapers, voiding, micturition, toileting, urinary, urine.

Results: 3

# **Appendix 2: Critical Appraisal of Clinical Evidence**

#### Table A1: GRADE Evidence Profile for Comparison of Standard Care and Electronic Monitoring to Assess Urinary Incontinence

Number of Studies (Design)	Risk of Bias <sup>a</sup>	Inconsistency	Indirectness	Imprecision	Publication Bias	Upgrade Considerations	Quality
Incontinence void (	weight of urine void	led into incontinen	ce aid)				
1 (observational)	Very serious limitations (-2) <sup>a</sup>	Not applicable	Serious limitations (-1) <sup>b</sup>	No serious limitations	Undetected	None	⊕ Very Low
Number of prescrib	ed toilet visits in ca	ire plan					
1 (observational)	Very serious limitations (-2) <sup>a</sup>	Not applicable	Serious limitations (-1) <sup>b</sup>	No serious limitations	Undetected	None	⊕ Very Low
Number of actual to	ilet visits						
1 (observational)	Very serious limitations (-2) <sup>a</sup>	Not applicable	Serious limitations (-1) <sup>b</sup>	No serious limitations	Undetected	None	⊕ Very Low
Number of success	ful toilet visits						
1 (observational)	Very serious limitations (-2) <sup>a</sup>	Not applicable	Serious limitations (-1) <sup>b</sup>	No serious limitations	Undetected	None	⊕ Very Low
Percentage of succ	essful toilet visits						
1 (observational)	Very serious limitations (-2) <sup>a</sup>	Not applicable	Serious limitations (-1) <sup>b</sup>	No serious limitations	Undetected	None	⊕ Very Low
Compliance with ca	re plan prescriptio	n					
1 (observational)	Very serious limitations (-2) <sup>a</sup>	Not applicable	Serious limitations (-1) <sup>b</sup>	No serious limitations	Undetected	None	⊕ Very Low

Abbreviation: GRADE, Grading of Recommendations Assessment, Development, and Evaluation.

<sup>a</sup>Study was downgraded for risk of bias because there was a possibility of selection bias and analytic errors.

<sup>b</sup>Authors of the primary study used a combination of an electronic monitoring system plus education as intervention, whereas we were interested in an electronic monitoring system alone. We were also more interested in important patient outcomes (such as falls, skin breakdown, and quality of life), but authors reported surrogate outcomes (such as number of successful toilet visits).

#### Table A2: Risk of Bias<sup>a</sup> for Comparison of Standard Care and Electronic Monitoring to Assess Urinary Incontinence

Author, Year	Confounding	Selection Bias	Measurement Bias	Reporting Bias	Missing Data	Other Bias
Yu, 2014 <sup>14</sup>	Ν	Y	Ν	Ν	Ν	Yb

Abbreviations: Y, Yes; N, No.

<sup>a</sup>Risk of bias assessed through modified ROBINS-I checklist.<sup>12</sup> <sup>b</sup>Bias from analytic errors.

# Appendix 3: Call for Participation From Health Quality Ontario



#### LETTER OF INFORMATION

Health Quality Ontario is conducting a review of **Electronic Monitoring of Urine Incontinence**. The purpose is to understand whether this technology should be funded in Ontario.

An important part of this review involves speaking to patients and caregivers of those who have experience of urine incontinence and who may or may not have used urine incontinence monitoring. We are looking to speak with people with urine incontinence and who are residing in either long-term care homes, nursing homes or complex geriatric care in hospitals or rehabilitation centres. Our goal is to make sure the experiences of people with urine incontinence and their caregivers are considered in the funding recommendations for this technology.

#### WHAT DO YOU NEED FROM ME

- ✓ Willingness to share your story
- ✓ 30-50 minutes of your time for a phone or in-person interview
- ✓ Permission to audio- (not video-) record the interview

#### WHAT YOUR PARTICIPATION INVOLVES

If you agree to share your experiences, you will be asked to have an interview with Health Quality Ontario staff. The interview will likely last 30-50 minutes. It will be held in a private location or over the telephone. With your permission, the interview will be audio-taped. The interviewer will ask you questions about your or your loved one's condition and your perspectives about treatment options in Ontario.

Participation is voluntary. You may refuse to participate, refuse to answer any questions or withdraw before or at any point during your interview. Withdrawal will in no way affect the care you receive.

#### CONFIDENTIALITY

All information you share will be kept confidential and your privacy will be protected except as required by law. The results of this review will be published, however no identifying information will be released or published. Any records containing information from your interview will be stored securely until project completion. After the project completion, the records will be destroyed.

#### **RISKS TO PARTICIPATION**

There are no known physical risks to participating. Some participants may experience discomfort or anxiety after speaking about their experience.

IF YOU ARE INTERESTED, PLEASE CONTACT

# **Appendices**

# **Appendix 4: Interview Guide**

- 1) Can you give me a little bit of information about your/ your loved ones journey of having urine incontinence, when was diagnosis, are there any other health conditions that were diagnosed as well?
- 2) What methods were used to manage the urine incontinence in the past, what's used now? Were they accessible and affordable?
- 3) Were there any other products used?
- 4) Did you notice a difference from the previous method to the current one?
- 5) Was an electronic monitoring system used to create a voiding pattern? Was it manual?
- 6) What is the impact of urine incontinence in your life?
- 7) We are trying to include diverse perspectives within Ontario. Do you feel that you are part of a group or community that is not served well by our health system

# REFERENCES

- (1) The Cameron Institute. Incontinence: the Canadian perspective [Internet]. Peterborough (ON): The Canadian Continence Foundation; 2014 [cited 2017 26 September]. Available from: <u>http://www.canadiancontinence.ca/pdfs/en-incontinence-a-canadian-perspective-2014.pdf</u>
- (2) thehealthline.ca [Internet]. London (ON): Information Network; 2017 [cited 2017 Jul 20]. Available from: thehealthline.ca
- (3) Ramage-Morin PL, Gilmour H. Urinary incontinence and loneliness in Canadian seniors. Health Rep. 2013;24(10):3-10.
- (4) Shaban A, Drake MJ, Hashim H. The medical management of urinary incontinence. Auton Neurosci. 2010;152(1-2):4-10.
- (5) Foley AL, Loharuka S, Barrett JA, Mathews R, Williams K, McGrother CW, et al. Association between the Geriatric Giants of urinary incontinence and falls in older people using data from the Leicestershire MRC Incontinence Study. Age Ageing. 2012;41(1):35-40.
- (6) Lee CY, Chen LK, Lo YK, Liang CK, Chou MY, Lo CC, et al. Urinary incontinence: an under-recognized risk factor for falls among elderly dementia patients. Neurourol Urodyn. 2011;30(7):1286-90.
- (7) Haylen BT, de Ridder D, Freeman RM, Swift SE, Berghmans B, Lee J, et al. International Urogynecological Association (IUGA)/International Continence Society (ICS) joint report on the terminology for female pelvic floor dysfunction. Neurourol Urodyn. 2010;29:4-20.
- (8) Ontario Association of Non-Profit Homes & Services for Seniors. Continence care and bowel management program: policy, procedures and training package [Internet]. 2010 [cited 2017 26 September]. Available from: <u>https://www.advantageontario.ca/oanhssdocs/MembersOnly/Full%20Members%20Only %20Pages/GovernmentAndMediaRelations/LTC%20Homes%20Act/Continence Care a nd Bowel Mgmt PP Training Package.pdf</u>
- (9) Registered Nurses' Association of Ontario. Promoting continence using prompted voiding [Internet]. Toronto (ON): Registered Nurses' Association of Ontario; 2002 [cited 2017 Dec 7]. Available from: <u>http://rnao.ca/sites/rnao-</u> ca/files/Promoting\_Continence\_Using\_Prompted\_Voiding.pdf
- (10) Government of Canada, Minister of Justice. Medical device regulations [Internet]. Toronto (ON): Queen's Printer for Ontario; 2017 [Amended Feb 13, 2017]. Available from: <u>http://laws-lois.justice.gc.ca/PDF/SOR-98-282.pdf</u>.
- (11) McGowan J, Sampson M, Salzwedel DM, Cogo E, Foerster V, Lefebvre C. PRESS peer review of electronic search strategies: 2015 guideline statement. J Clin Epidemiol. 2016;75:40-6.
- (12) Sterne JAC HM, Reeves BC, Savović J, Berkman ND, Viswanathan M, Henry D, Altman DG, Ansari MT. ROBINS-I: a tool for assessing risk of bias in non-randomised studies of interventions. BMJ. 2016;355:i4919.
- (13) Guyatt GH, Oxman AD, Vist GE, Kunz R, Falck-Ytter Y, Alonso-Coello P, et al. GRADE: an emerging consensus on rating quality of evidence and strength of recommendations. BMJ. 2008;336(7650):924-6.
- (14) Yu P, Hailey D, Fleming R, Traynor V. An exploration of the effects of introducing a telemonitoring system for continence assessment in a nursing home. J Clin Nurs. 2014;23(21-22):3069-76.
- (15) Moher D, Liberati A, Tetzlaff J, Altman DG, Group P. Preferred reporting items for systematic reviews and meta-analyses: the PRISMA statementnt. J Clin Epidemiol. 2009;62(10):1006-12.

## References

- (16) Nikoletti S, Young J, King M. Evaluation of an electronic monitoring device for urinary incontinence in elderly patients in an acute care setting. J Wound Ostomy Continence Nurs. 2004;31(3):138-49.
- (17) Wagg A. A trial of effectiveness of a smart sensor for continence care: the ARCTICC study (ARCTICC) (NCT02511314) [Internet]. 2017 [cited 2017 26 September]. Available from: <u>https://www.clinicaltrials.gov/ct2/show/NCT02511314</u>
- (18) Gravenstein S, Davidson HE. A pilot clinical trial of TENA Identifi in the nursing home setting (NCT03209570) [Internet]. 2017 [cited 2017 26 September]. Available from: <u>https://clinicaltrials.gov/ct2/show/NCT03209570</u>
- (19) National Institute for Health and Care Excellence. Process and methods guides. The guidelines manual. Appendix G: methodology checklist [Internet]. London (ON): The Institute; 2012 [updated 2012; cited 2017 Jun 25]. Available from: <u>http://publications.nice.org.uk/the-guidelines-manual-appendices-bi-pmg6b/appendix-gmethodology-checklist-economic-evaluations</u>
- (20) McCooty S, Nightingale P, Latthe P. The predictive value of ePAQ in the urodynamic diagnoses—a prospective cohort study. Neurourol Urodyn. 2017;13:13.
- (21) Canadian Institute for Health Information. Profiling seniors in continuing care: compare by care setting [Internet]. Ottawa (ON): The Institute; 2017 [cited 2017 Jul 1]. Available from: <u>https://www.cihi.ca/en/seniors-in-transition/web-tools/compare-by-care-setting</u>
- (22) Ouslander JG, Schnelle JF, Uman G, Fingold S, Nigam JG, Tuico E, et al. Predictors of successful prompted voiding among incontinent nursing home residents. JAMA. 1995;273(17):1366-70.
- (23) Ministry of Health and Long term Care. Available from the website: <u>https://www.rtso.ca/wp-content/uploads/2015/06/MOHLTC-fht\_inter\_provider-Oct-2013.pdf</u> (accessed on 30 August 2017). 2015.
- Ministry of Health and Long-Term Care. Health bulletin: Ontario increases wages for personal support workers [Internet]. Toronto (ON): Queen's Printer for Ontario; 2015 [cited 2017 Aug 29]. Available from: http://www.health.gov.on.ca/en/news/bulletin/2015/hb 20150622.aspx
- (25) Barham L. Public and patient involvement at the UK National Institute for Health and Clinical Excellence. Patient. 2011;4(1):1-10.
- (26) Messina J, Grainger DL. A pilot study to identify areas for further improvements in patient and public involvement in health technology assessments for medicines. Patient. 2012;5(3):199-211.
- (27) OHTAC Public Engagement Subcommittee. Public engagement for health technology assessment at Health Quality Ontario—final report from the Ontario Health Technology Advisory Committee Public Engagement Subcommittee [Internet]. Toronto (ON): Queen's Printer for Ontario; 2015 [cited 2017 November]. Available from: http://www.hqontario.ca/Portals/0/documents/evidence/special-reports/report-subcommittee-20150407-en.pdf
- (28) Tjornhoj-Thomsen T, Hansen HP. Knowledge in health technology assessment: who, what, how? Int J Technol Assess Health Care. 2011;27(4):324-9.
- (29) Rowe G, Frewer LJ. A typology of public engagement mechanisms. Sci Technol Hum Val. 2005;30(2):251-90.
- (30) Brundisini F, Giacomini M, DeJean D, Vanstone M, Winsor S, Smith A. Chronic disease patients' experiences with accessing health care in rural and remote areas: a systematic review and qualitative meta-synthesis. Ont Health Technol Assess Ser. 2013;13(15):1-33.
- (31) Kvale S. Interviews: an introduction to qualitative research interviewing. Thousand Oaks (CA): Sage Publications; 1996.

## References

- (32) Kuzel AJ. Sampling in qualitative inquiry. In: Miller WL, Crabtree BF, editors. Doing qualitative research. Thousand Oaks (CA): Sage Publications; 1999. p. 33–45.
- (33) Morse J. Emerging from the data: cognitive processes of analysis in qualitative research. In: Morse J, editor. Critical issues in qualitative research methods Thousand Oaks (CA): Sage Publications; 1994. p. 23-41.
- (34) Patton MQ. Qualitative research and evaluation methods. 3rd ed. Thousand Oaks (CA): Sage Publications; 2002.
- (35) Strauss AL, Corbin JM. Basics of qualitative research: techniques and procedures of developing a grounded theory. 2nd ed. Thousand Oaks (CA): Sage Publications; 1998.
- (36) Health Technology Assessment International Interest Group on Patient and Citizen Involvement in HTA. Introduction to health technology assessment [Internet]. Edmonton (AB): Health Technology Assessment International; 2015 [cited 2017 November]. Available from: <u>http://www.htai.org/fileadmin/HTAi\_Files/ISG/PatientInvolvement/v2\_files/Resource/PCI</u> SG-Resource-Intro to HTA\_KFacey\_Jun13.pdf
- (37) Strauss AL, Corbin JM. Grounded theory research: procedures, canons, and evaluative criteria. Qual Sociol. 1990;13(1):3-21.
- (38) Strauss AL, Corbin JM. Grounded theory methodology: an overview. In: Denzin NK, Lincoln YS, editors. Handbook of qualitative research. Thousand Oaks (CA): Sage Publications; 1994. p. 273-85.

# **About Health Quality Ontario**

Health Quality Ontario is the provincial advisor on the quality of health care. We are motivated by a single-minded purpose: **Better health for all Ontarians.** 

# Who We Are.

We are a scientifically rigorous group with diverse areas of expertise. We strive for complete objectivity, and look at things from a vantage point that allows us to see the forest and the trees. We work in partnership with health care providers and organizations across the system, and engage with patients themselves, to help initiate substantial and sustainable change to the province's complex health system.

# What We Do.

We define the meaning of quality as it pertains to health care, and provide strategic advice so all the parts of the system can improve. We also analyze virtually all aspects of Ontario's health care. This includes looking at the overall health of Ontarians, how well different areas of the system are working together, and most importantly, patient experience. We then produce comprehensive, objective reports based on data, facts and the voice of patients, caregivers and those who work each day in the health system. As well, we make recommendations on how to improve care using the best evidence. Finally, we support large scale quality improvements by working with our partners to facilitate ways for health care providers to learn from each other and share innovative approaches.

#### Why It Matters.

We recognize that, as a system, we have much to be proud of, but also that it often falls short of being the best it can be. Plus certain vulnerable segments of the population are not receiving acceptable levels of attention. Our intent at Health Quality Ontario is to continuously improve the quality of health care in this province regardless of who you are or where you live. We are driven by the desire to make the system better, and by the inarguable fact that better has no limit.

# About the Ontario Health Technology Advisory Committee (OHTAC)

# About OHTAS

## How to Obtain OHTAS Reports

#### **Disclaimer**

Health Quality Ontario 130 Bloor Street West, 10<sup>th</sup> Floor Toronto, Ontario M5S 1N5 Tel: 416-323-6868 Toll Free: 1-866-623-6868 Fax: 416-323-9261 Email: <u>EvidenceInfo@hqontario.ca</u> www.hqontario.ca

ISSN 1915-7398 (online) ISBN 978-1-4868-2039-9 (PDF)

© Queen's Printer for Ontario, 2018