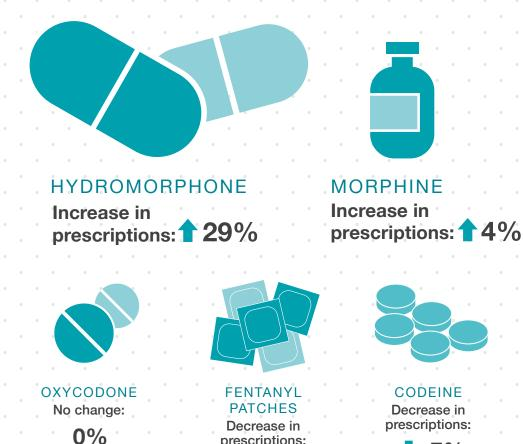
WHAT DO WE KNOW ABOUT THE GROWING USE OF **PRESCRIPTION OPIOIDS IN ONTARIO?** Health Quality Ontario's

More people in Ontario are filling prescriptions for stronger opioids.

Commonly prescribed opioids and their strength: (approximiate morphine equilvalent)*

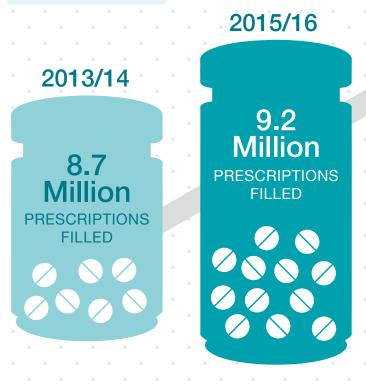


Percentage of change in opioid prescriptions filled from 2013/14 to 2015/16:



latest report looks at the current state of opioid prescribing in Ontario.

The number of opioids prescriptions filled in Ontario has increased in the last three years.



Prescriptions are up by nearly 450,000 since 2013/14.

*Strength does not factor in the dose, nor the length of the prescription. These levels are approximations only *Varies depending on patch strength and length of time on skin

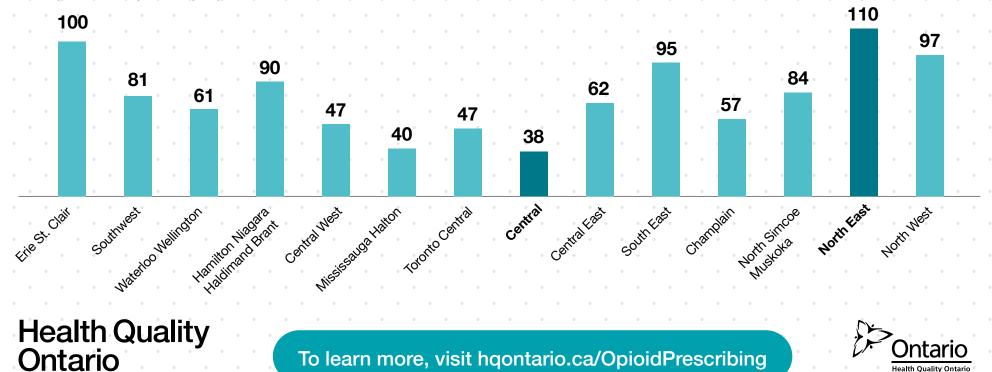
prescriptions:

-18%

The number of opioid prescriptions filled varies substantially by region in Ontario.

-7%

Prescriptions filled per 100 people



Let's make our health system healthier

To learn more, visit hqontario.ca/OpioidPrescribing

