Best Practices for Hand Hygiene in All Health Care Settings

This document is current to December 2010, and is not updated. It was prepared at a time when the Provincial Infectious Diseases Advisory Committee ("PIDAC") reported directly to the Minister of Health and Long-Term Care and Chief Medical Officer of Health. Note that effective April 1, 2011, the responsibility for and functions of PIDAC were transferred to the Ontario Agency for Health Protection and Promotion ("Agency"), and that PIDAC now reports to that Agency. You may wish to consult www.pidac.ca or the Agency's website at www.oahpp.ca for more information.

Provincial Infectious Diseases Advisory Committee (PIDAC)

Best Practices for Hand Hygiene

In All Health Care Settings

THIS DOCUMENT IS INTENDED TO PROVIDE BEST PRACTICES ONLY.

HEALTH CARE SETTINGS ARE ENCOURAGED TO WORK TOWARDS THESE BEST PRACTICES IN AN EFFORT TO IMPROVE QUALITY OF CARE

Ministry of Health and Long-Term Care Originally Published May 2008 Revised June 2009 Reviewed and revised December 2010

Disclaimer for Best Practice Documents

This document was developed by the Provincial Infectious Diseases Advisory Committee (PIDAC). PIDAC is a multidisciplinary scientific advisory body that provides to the Chief Medical Officer of Health evidence-based advice regarding multiple aspects of infectious disease identification, prevention and control. PIDAC's work is guided by the best available evidence and updated as required. Best Practice documents and tools produced by PIDAC reflect consensus positions on what the committee deems prudent practice and are made available as a resource to the public health and health care providers.

Revisions to 'Best Practices for Hand Hygiene in All Health Care Settings', originally published May, 2008 and revised June, 2009:

PIDAC acknowledges and endorses the Ministry of Health and Long-Term Care's Hand Hygiene Program for acute care facilities, "Just Clean Your Hands", from which much of the materials and tools found in this document have been obtained. This is a comprehensive, multifaceted hand hygiene program developed for Ontario hospitals.

Tools provided from the "Just Clean Your Hands" Program will assist in understanding how the recommendations in this best practice document may be implemented. Program documents are available for download via the 154Hwww.ontario.ca/handhygiene website.

New material is highlighted in grey in the text.

Suggested Citation

Ontario. Provincial Infectious Diseases Advisory Committee. Best Practices for Hand Hygiene in All Health Care Settings. December 2010. Available at: http://www.health.gov.on.ca/english/providers/program/infectious/diseases/ic hh.html.

All or part of this report may be reproduced for educational purposes only without permission, with the following acknowledgement to indicate the source:

©Ontario Ministry of Health and Long-Term Care/Public Health Division/Provincial Infectious Diseases Advisory Committee
Toronto, Canada
December 2010

© Queen's Printer for Ontario, 2010 ISBN: 978-1-4249-5767-5 (English)

PIDAC would like to acknowledge the contribution and expertise of the subcommittee that developed this document:

Infection Prevention and Control Subcommittee:

Dr. Mary Vearncombe, Chair

Medical Director
Infection Prevention and Control,
Microbiology
Sunnybrook Health Sciences Centre and
Women's College Hospital
Toronto. Ontario

Dr. Irene Armstrong

Associate Medical Officer of Health Toronto Public Health Toronto, Ontario

Donna Baker

Manager, Infection Prevention and Control Bruyère Continuing Care Ottawa, Ontario

Mary Lou Card

Manager, Infection Prevention and Control London Health Sciences Centre and St. Joseph's Health Care London, Ontario

Dr. Maureen Cividino

Occupational Health Physician St. Joseph's Healthcare Hamilton, Ontario

Dr. Kevin Katz

Infectious Diseases Specialist and Medical Microbiologist Medical Director, Infection Prevention and Control North York General Hospital Toronto, Ontario

Dr. Allison McGeer

Director, Infection Control Mount Sinai Hospital Toronto, Ontario

Pat Piaskowski

Network Coordinator Northwestern Ontario Infection Control Network Thunder Bay, Ontario

Dr. Kathryn Suh

Associate Director, Infection Prevention and Control The Ottawa Hospital Ottawa, Ontario

Dr. Dick Zoutman

Professor and Chair
Divisions of Medical Microbiology and
Infectious Diseases
Medical Director of Infection Control
South Eastern Ontario Health Sciences
Centre
Queen's University
Kingston, Ontario
Co-Chair, Provincial Infectious Diseases
Advisory Committee (PIDAC)

Joann Braithwaite (ex-officio)

Team Lead, Infectious Diseases and Infection Prevention and Control Health Protection and Prevention Branch Ministry of Health and Long-Term Care

Liz Van Horne (ex-officio)

Senior Infection Prevention and Control Professional Infectious Disease Prevention and Control Ontario Agency for Health Protection and Promotion Toronto, Ontario

PIDAC would also like to acknowledge the writing of this best practices guide provided by Shirley McDonald.

Table of Contents

TAB	ble of Contents	4
Ав	BREVIATIONS	6
GLO	OSSARY OF TERMS	6
PREA	MBLE	10
1.	ABOUT THIS DOCUMENT	10
2.	EVIDENCE FOR RECOMMENDATIONS	10
3.	How and When to Use This Document	10
4.	ASSUMPTIONS FOR BEST PRACTICES IN INFECTION PREVENTION AND CONTROL	11
BEST	PRACTICES FOR HAND HYGIENE IN ALL HEALTH CARE SETTINGS	15
1.	Background	15
2.	EVIDENCE FOR HAND HYGIENE	15
3.	What is Hand Hygiene?	18
BEST	PRACTICES FOR HAND HYGIENE	20
1.	THE HAND HYGIENE PROGRAM	20
2.	HAND HYGIENE POLICIES AND PROCEDURES	22
3.	Indications and Moments for Hand Hygiene During Health Care Activities	22
L	Long-term Care Homes	23
ŀ	Personal Care	24
4.	HAND CARE AND HAND ADORNMENTS	24
A	A. Condition of the Hands	24
E	B. Nails	25
(C. Nail Polish	25
L	D. Artificial Nails or Nail Enhancements	26
E	E. Rings, Hand Jewellery and Bracelets	26
ŀ	F. Other Impediments to Effective Hand Hygiene	26
5.	HAND HYGIENE PRODUCTS	27
A	A. Alcohol-Based Hand Rub (ABHR)	27
E	B. Risk of Fire Related to the Use of ABHRs	29
(C. Hand Washing Soaps	29
(C. Surgical Hand Preparation	30
L	D. Non-alcohol-based Waterless Antiseptic Agents	31
6.	TECHNIQUES FOR PERFORMING HAND HYGIENE	31
,	A. Technique for Using an ABHR	31
E	B. Technique for Hand Washing	32
(C. Technique for Surgical Hand Antisepsis in Operative Settings	32
7.	CONSIDERATIONS WITH GLOVES	33
8.	HAND HYGIENE CONSIDERATIONS IN FACILITY DESIGN	34
A	A. Hand Washing Sinks	34
E	B. Hand Drying (paper towel, air dryers)	36
(C. Placement of ABHR Dispensers	37
L	D. Hand Hygiene Product Dispensers (soap, lotions, ABHR)	37
9.	HAND HYGIENE MOTIVATION AND BEHAVIOUR	38

10.	HAND HYGIENE EDUCATION	39
A.	Education for Health Care Providers	39
В.	Education for Clients/Patients/Residents and Visitors	40
11.	HAND HYGIENE MONITORING AND FEEDBACK	40
12.	OTHER ISSUES RELATING TO HAND HYGIENE	41
A.	Hand Hygiene and Clostridium difficile	41
В.	Systemic Alcohol Absorption	41
•••••		43
APPENE	ducation for Health Care Providers	
APPENE	DIX B: TECHNIQUES FOR PERFORMING HAND HYGIENE	53
APPENE	DIX C: PIDAC'S HAND HYGIENE FACT SHEET FOR HEALTH CARE SETTINGS	56
APPENE	DIX D: "JUST CLEAN YOUR HANDS": ONTARIO'S EVIDENCE-BASED HAND HYGIENE PROGI	RAM 57
APPENE	DIX E: YOUR 4 MOMENTS FOR HAND HYGIENE	60
APPENE	DIX F: ENVIRONMENT OF THE CLIENT/PATIENT/RESIDENT	61
RFFFRF	NCFS	62

Abbreviations

ABHR Alcohol-Based Hand Rub

DIN Drug Identification Number

HAI Health Care-Associated Infection

ICU Intensive Care Unit

MICU Medical Intensive Care Unit

MOHLTC Ministry of Health and Long-Term Care (Ontario)

MRSA Methicillin-Resistant Staphylococcus aureus

NICU

Neonatal Intensive Care Unit

OHS

Occupational Health and Safety

PHAC

Public Health Agency of Canada

PIDAC Provincial Infectious Diseases Advisory Committee

PPE Personal Protective Equipment

RICN Regional Infection Control Networks

VRE Vancomycin-Resistant Enterococci

Glossary of Terms

Alcohol-Based Hand Rub (ABHR): A liquid, gel or foam formulation of alcohol (e.g., ethanol, isopropanol) which is used to reduce the number of microorganisms on hands in clinical situations when the hands are not visibly soiled. ABHRs contain emollients to reduce skin irritation and are less time-consuming to use than washing with soap and water.

Antibiotic-Resistant Organism (ARO): A microorganism that has developed resistance to the action of several antimicrobial agents and that is of special clinical or epidemiological significance.

Antimicrobial Soap/Antiseptic Soap: Soap (detergent) that contains an antimicrobial agent (e.g., chlorhexidine, hexachlorophene, iodine compounds, triclosan, chloroxylenol/PCMX) to reduce the numbers of microorganisms on the skin. Low concentrations of these chemical agents are often used as a preservative in liquid soap, but are not effective as an antimicrobial agent (see also *Plain Soap*, below).

Champions: Health care providers who publicly share their commitment to improving hand hygiene practice in the health care setting.

Client/Patient/Resident: Any person receiving care within a health care setting.

Complex Continuing Care (CCC): Continuing, medically complex and specialized services provided to both young and old, sometimes over extended periods of time. Such care also includes support to families who have palliative or respite care needs.

Contamination: The presence of an infectious agent on hands or on a surface, such as clothing, gowns, gloves, bedding, toys, surgical instruments, client/patient/resident care equipment, dressings or other inanimate objects.

Continuum of Care: Across all health care sectors, including settings where emergency (including pre-hospital) care is provided, hospitals, complex continuing care, rehabilitation hospitals, long-term

Page 6 of 68 pages

care homes, outpatient clinics, community health centres and clinics, physician offices, dental offices, offices of allied health professionals, Public Health and home health care.

Direct Care: Provision of hands-on care (e.g., bathing, washing, turning client/patient/resident, changing clothes, continence care, dressing changes, care of open wounds/lesions, toileting).

Environment of the Client/Patient/Resident^{1, 2}: The immediate space around a client/patient/resident that may be touched by the client/patient/resident and may also be touched by the health care provider when providing care. In a single room, the client/patient/resident environment is the room. In a multi-bed room, the client/patient/resident environment is the area inside the individual's curtain. In an ambulatory setting, the client/patient/resident environment is the area that may come into contact with the client/patient/resident within their cubicle. In a nursery/neonatal setting, the patient environment includes the inside of the bassinette or isolette, as well as the equipment outside the bassinette or isolette used for that infant (e.g., ventilator, monitor). Refer to Appendix F, 'Environment of the Client/Patient/Resident', for a graphical depiction of the environment around a client/patient/resident. See also, Health Care Environment.

Hand Care: Actions and products that reduce the risk of skin irritation.

Hand Care Program: A hand care program for staff is a key component of hand hygiene and includes hand care assessment, staff education, Occupational Health assessment if skin integrity is an issue, provision of hand moisturizing products and provision of alcohol-based hand rub that contains an emollient.

Hand Hygiene: A general term referring to any action of hand cleaning. Hand hygiene relates to the removal of visible soil and removal or killing of transient microorganisms from the hands. Hand hygiene may be accomplished using an alcohol-based hand rub or soap and running water. Hand hygiene includes surgical hand antisepsis.

Hand Hygiene Indication^{1, 2}: The reason why hand hygiene is necessary at a given moment.

Hand Hygiene Moment^{1, 2}: The point(s) in an activity at which hand hygiene is performed. There may be several hand hygiene moments in a single care sequence or activity. For more information refer to Appendix E, 'Your 4 Moments for Hand Hygiene'.

Hand Hygiene Opportunity^{1, 2}: Terminology used when performing an audit of hand hygiene. A hand hygiene opportunity is an <u>observed indication</u> for hand hygiene. Each opportunity must correspond to an action. Several indications for hand hygiene may come together to create an opportunity.

Hand Washing: The physical removal of microorganisms from the hands using soap (plain or antimicrobial) and running water.

Health Care-Associated Infection (HAI): A term relating to an infection that is acquired during the delivery of health care (also known as *nosocomial infection*).

Health Care Environment: People and items which make up the care environment (e.g. objects, medical equipment, staff, clients/patients/residents) of a hospital, clinic or ambulatory setting, outside the immediate environment of the client/patient/resident. See also, *Environment of the Client/Patient/Resident*.

Health Care Facility: A set of physical infrastructure elements supporting the delivery of health-related services. A health care facility does not include a client/patient/resident's home or physician offices where health care may be provided.

Health Care Provider: Any person <u>delivering care</u> to a client/patient/resident. This includes, but is not limited to, the following: emergency service workers, physicians, dentists, nurses, respiratory therapists and other health professionals, personal support workers, clinical instructors, students and home health care workers. In some settings, volunteers might provide care and would be included as a health care provider. See also *Staff*, below.

Page 7 of 68 pages

Health Care Setting: Any location where health care is provided, including settings where emergency care is provided, hospitals, complex continuing care, rehabilitation hospitals, long-term care homes, mental health facilities, outpatient clinics, community health centres and clinics, physician offices, dental offices, offices of health professionals and home health care.

Infection: The entry and multiplication of an infectious agent in the tissues of the host. Asymptomatic or sub-clinical infection is an infectious process running a course similar to that of clinical disease but below the threshold of clinical symptoms. Symptomatic or clinical infection is one resulting in clinical signs and symptoms (disease).

Infection Prevention and Control: Evidence-based practices and procedures that, when applied consistently in health care settings, can prevent or reduce the risk of transmission of microorganisms to health care providers, other clients/patients/residents and visitors.

Infectious Agent: A microorganism, i.e., a bacterium, fungus, parasite, virus or prion, which is capable of invading body tissues, multiplying and causing infection.

Joint Health and Safety Committee: An advisory group of worker and management representatives. The workplace partnership to improve health and safety depends on the joint committee. It meets regularly to discuss health and safety concerns, review progress and make recommendations.

Long-Term Care (LTC): A broad range of personal care, support and health services provided to people who have limitations that prevent them from full participation in the activities of daily living. The people who use long-term care services are usually the elderly, people with disabilities and people who have a chronic or prolonged illness.

Moistened Towelette: Single-use, disposable towelette that is pre-moistened, usually with a skin antiseptic (e.g., alcohol), that is used to physically remove visible soil from hands in situations where running water is not available (e.g., pre-hospital care).

Moment: See Hand Hygiene Moment.

Occupational Health and Safety (OHS): Preventive and therapeutic health services in the workplace provided by trained occupational health professionals, e.g., nurses, hygienists, physicians.

Opportunity: See Hand Hygiene Opportunity.

Personal Protective Equipment (PPE): Clothing or equipment worn by staff for protection against hazards.

Plain Soap: Detergents that do not contain antimicrobial agents or that contain very low concentrations of antimicrobial agents that are present only as preservatives.

Point-of-Care¹: The place where three elements occur together: the client/patient/resident, the health care provider and care or treatment involving client/patient/resident contact. The concept refers to a hand hygiene product which is easily accessible to staff by being as close as possible, i.e., within arm's reach, to where client/patient/resident contact is taking place. Point-of-care products should be accessible to the health care provider without the provider leaving the zone of care, so they can be used at the required moment.

Pre-Hospital Care: Acute emergency client/patient/resident assessment and care delivered in an uncontrolled environment by designated practitioners, performing delegated medical acts at the entry to the health care continuum.

Provincial Infectious Diseases Advisory Committee (PIDAC): A multidisciplinary scientific advisory body that provides to the Chief Medical Officer of Health evidence-based advice regarding multiple aspects of infectious disease identification, prevention and control. More information is available at: http://www.pidac.ca.

Public Health Agency of Canada (PHAC): A national agency which promotes improvement in the health status of Canadians through public health action and the development of national guidelines. The PHAC website is located at: http://www.phac-aspc.gc.ca.

Page 8 of 68 pages

Regional Infection Control Networks (RICN): The RICN of Ontario coordinate and integrate resources related to the prevention, surveillance and control of infectious diseases across all health care sectors and for all health care providers, promoting a common approach to infection prevention and control and utilization of best-practices within the region. There are 14 regional networks in Ontario. More information is available at: http://www.ricn.on.ca.

Reservoir: Any person, animal, substance or environmental surface in which an infectious agent survives or multiplies, posing a risk for infection.

Resident Bacteria: Bacteria found in deep layers or crevices of skin which are resistant to removal with hand hygiene agents. These bacteria do not generally cause health care-associated infection and can be beneficial to the good health of the skin.

Routine Practices: The system of infection prevention and control practices to be used with <u>all</u> clients/patients/residents during <u>all</u> care to prevent and control transmission of microorganisms in <u>all</u> health care settings. For a full description of Routine Practices, refer to PIDAC's *Routine Practices* and Additional Precautions for all Health Care Settings³ [available at:

http://www.health.gov.on.ca/english/providers/program/infectious/diseases/ic_routine.html]. PIDAC's Routine Practices fact sheet is available at:

http://www.health.gov.on.ca/english/providers/program/infectious/pidac/fact_sheet/fs_routine_010107.pdf.

Staff: Anyone conducting activities in settings where health care is provided, including health care providers. See also, *Health Care Providers*.

Surgical Hand Antisepsis¹: The preparation of hands for surgery, using either antimicrobial soap and water or an alcohol-based hand rub, preferably one with sustained antimicrobial activity.

Surgical Hand Rub¹: Surgical hand preparation with an alcohol-based hand rub that has sustained antimicrobial activity.

Surgical Hand Scrub¹: Surgical hand preparation with antimicrobial soap that has sustained antimicrobial activity, and water.

Transient Flora: Bacteria or viruses that contaminate the upper layers of the skin and are acquired during direct contact with clients/patients/residents, health care providers, contaminated equipment or the environment. Transient flora may be removed or killed by hand hygiene agents.

User-Friendly Product: Product used for hand hygiene that meets the recommendations in this document and that users have found supports healthy hand care.

Visibly Soiled Hands: Hands on which dirt or body fluids can be seen.

Waterless Antiseptic Agent: An antiseptic agent that does not require the use of exogenous water (e.g., alcohol-based hand rub).

Page 9 of 68 pages

PREAMBLE

1. About This Document

This document deals with the performance of hand hygiene in health care settings across the continuum of care (see below) including, but not limited to, acute care, complex continuing care, rehabilitation facilities, long-term care homes, chronic care, pre-hospital care and home health care.

This document provides infection prevention and control practices for:

- knowing why and when to perform hand hygiene;
- understanding barriers and enablers that might influence hand hygiene;
- · choosing hand hygiene agents; and
- applying the correct hand hygiene techniques.

2. Evidence for Recommendations

The best practices in this document reflect the best evidence and expert opinion available at the time of writing. As new information becomes available, this document will be reviewed and updated.

> Refer to Appendix A, 'Ranking System for Recommendations', for the grading system used for these recommendations.

3. How and When to Use This Document

FOR RECOMMENDATIONS IN THIS DOCUMENT:

- "shall" indicates mandatory requirements based on legislated requirements or national standards (e.g., Canadian Standards Association – CSA);
- "must" indicates best practice, i.e., the minimum standard based on current recommendations in the medical literature;
- "should" indicates a recommendation or that which is advised but not mandatory; and
- "may" indicates an advisory or optional statement.

The best practices for hand hygiene set out in this document must be practiced in all settings where care is provided, across the continuum of health care. This includes settings where emergency (including pre-hospital) care is provided, hospitals, complex continuing care facilities, rehabilitation facilities, long-term care homes, outpatient clinics, community health centres and clinics, physician offices, dental offices, offices of health professionals, public health clinics and home health care.

This document should be used in conjunction with *Just Clean Your Hands*, Ontario's evidence-based hand hygiene program,² available at: http://www.health.gov.on.ca/en/ms/handhygiene/.

Page 10 of 68 pages

4. Assumptions for Best Practices in Infection Prevention and Control

The best practices in this document are based on the assumption that health care settings in Ontario already have basic infection prevention and control systems and programs in place, such as those outlined in the following document:

PIDAC's Best Practices for Infection Prevention and Control Programs in Ontario in All Health Care Settings,⁴ available at: http://www.health.gov.on.ca/english/providers/program/infectious/diseases/best_prac/bp_ipcp_20080905.pdf).

Health care settings that do not have Infection Control Professionals should work with organizations that have infection prevention and control expertise, such as academic health science centres, regional infection control networks, public health units that have professional staff certified in infection prevention and control and local infection prevention and control associations (e.g., Community and Hospital Infection Control Association – Canada chapters), to develop evidence-based programs.

In addition to the general assumption (*above*) about basic infection prevention and control, these best practices are based on the following additional assumptions and principles:

- 1. Best practices to prevent and control the spread of infectious diseases are routinely implemented in all health care settings, including:
 - a) PIDAC's Routine Practices and Additional Precautions in All Health Care Settings,³ available at:
 http://www.health.gov.on.ca/english/providers/program/infectious/diseases/ic_routine.
 - b) Health Canada's *Routine Practices and Additional Precautions for Preventing the Transmission of Infection in Health Care* (Can Commun Dis Rep. 1999; 25 Suppl 4:1-142) [under revision])⁵
- 2. Adequate resources are devoted to infection prevention and control in all health care settings. See PIDAC's Best Practices for Infection Prevention and Control Programs in Ontario, available at:
 - http://www.health.gov.on.ca/english/providers/program/infectious/diseases/best_prac/bp_ipcp_20080905.pdf.
- 3. Programs are in place in all health care settings that ensure effective disinfection and sterilization of used medical equipment according to PIDAC's *Best Practices for Cleaning, Disinfection and Sterilization in All Health Care Settings*, available online at: http://www.health.gov.on.ca/english/providers/program/infectious/diseases/ic_cds.html.
- 4. Adequate resources, including human resources, are devoted to Environmental Services/Housekeeping in all health care settings to enable written procedures for cleaning and disinfection of client/patient/resident rooms and equipment; education of new cleaning staff and continuing education of all cleaning staff; increased capacity for outbreak management; and ongoing review of procedures. See PIDAC's Best Practices for Environmental Cleaning in All Health Care Settings,⁷ available at: http://www.health.gov.on.ca/english/providers/program/infectious/diseases/ic_enviro_clean.html.

Page 11 of 68 pages

- 5. Regular education (including orientation and continuing education) and support to help staff consistently implement appropriate infection prevention and control practices is provided in all health care settings.
- 6. Effective education programs emphasize:
 - a) the risks associated with infectious diseases, including acute respiratory illness and gastroenteritis;
 - b) hand hygiene, including the use of alcohol-based hand rubs and hand washing;
 - c) principles and components of Routine Practices as well as additional transmission-based precautions (Additional Precautions);
 - d) assessment of the risk of infection transmission and the appropriate use of personal protective equipment (PPE), including safe application, removal and disposal;
 - e) appropriate cleaning and/or disinfection of health care equipment, supplies and surfaces or items in the health care environment
 - f) individual staff responsibility for keeping clients/patients/residents, themselves and co-workers safe; and
 - g) collaboration between professionals involved in Infection Prevention and Control and Occupational Health and Safety (OHS).

NOTE: Education programs should be flexible enough to meet the diverse needs of the range of health care providers and other staff who work in the health care setting. The local public health unit and regional infection control networks may be a resource and can provide assistance in developing and providing education programs for community settings.

- 7. Collaboration between professionals involved in OHS and Infection Prevention and Control is promoted in all health care settings to implement and maintain appropriate infection prevention and control standards that protect workers.
- 8. There are effective working relationships between the health care setting and local Public Health. Clear lines of communication are maintained and Public Health is contacted for information and advice as required and the obligation (under the *Health Protection and Promotion Act, R.S.O. 1990*, c.H.7)⁸ to report reportable and communicable diseases is fulfilled. Public Health provides regular aggregate reports of outbreaks of reportable diseases in facilities and/or in the community to all health care facilities.
- 9. Access to ongoing infection prevention and control advice and guidance to support staff and resolve differences is available to the health care setting.
- 10. There are established procedures for receiving and responding appropriately to all international, national, regional and local health advisories in all health care settings. Health advisories are communicated promptly to all staff responsible for reprocessing medical equipment/devices and regular updates are provided. Current advisories are available from Public Health, the Ministry of Health and Long-Term Care (MOHLTC), Health Canada and the Public Health Agency of Canada (PHAC) websites as well as local regional infection prevention and control networks.
- 11. Where applicable, there is a process for evaluating personal protective equipment (PPE) in the health care setting, to ensure it meets quality standards.

Page 12 of 68 pages

- 12. There is regular assessment of the effectiveness of the infection prevention and control program and its impact on practices in the health care setting. This information is used to further refine the program.⁴
- 13. The Ministry of Health and Long-Term Care's Long-Term Care Home Compliance and Enforcement Program requirements shall be met. Specific legislative requirements for long-term care providers may be found in:
 - The Long-Term Care Homes Act, 2007, Regulation 79/10, Section 229, available at: http://www.e-laws.gov.on.ca/Download?dDocName=elaws_regs_100079_e.
 - For more information, contact your local Ministry of Health Service Area Office. A list of these offices is available at:
 http://www.infogo.gov.on.ca/infogo/searchDirectory.do?actionType=searchtelephone&infoType=telephone&locale=en.
- 14. Occupational Health and Safety requirements shall be met:

Health care facilities are required to comply with applicable provisions of the *Occupational Health and Safety Act* (OHSA), *R.S.O. 1990*, c.0.1 and its Regulations. ¹⁰ Employers, supervisors and workers have rights, duties and obligations under the OHSA. Specific requirements under the OHSA are available at:

http://www.e-laws.gov.on.ca/Download?dDocName=elaws statutes 90o01 e.

The *Occupational Health and Safety Act* places duties on many different categories of individuals associated with workplaces, such as employers, constructors, supervisors, owners, suppliers, licensees, officers of a corporation and workers. A guide to the requirements of the *Occupational Health and Safety Act* is available at: http://www.labour.gov.on.ca/english/hs/pubs/ohsa/index.php.

Specific requirements for certain health care and residential facilities may be found in the *Regulation for Health Care and Residential Facilities*, available at: http://www.e-laws.gov.on.ca/Download?dDocName=elaws_regs_930067_e.

In addition, the OHSA section 25(2)(h), the 'general duty clause', requires an employer to take every precaution reasonable in the circumstances for the protection of a worker. There is a general duty for an employer to establish written measures and procedures for the health and safety of workers, in consultation with the joint health and safety committee or health and safety representative, if any. Such measures and procedures may include, but are not limited to, the following:

- a) safe work practices;
- b) safe working conditions;
- c) proper hygiene practices and the use of hygiene facilities; and
- d) the control of infections.

At least once a year the measures and procedures for the health and safety of workers shall be reviewed and revised in the light of current knowledge and practice. The employer, in consultation with the joint health and safety committee or health and safety representative, if any, shall develop, establish and provide training and educational programs in health and safety measures and procedures for workers that are relevant to the workers' work.

Page 13 of 68 pages

A worker who is required by his or her employer or by the *Regulation for Health Care and Residential Facilities* to wear or use any protective clothing, equipment or device shall be instructed and trained in its care, use and limitations before wearing or using it for the first time and at regular intervals thereafter and the worker shall participate in such instruction and training. The employer is reminded of the need to be able to demonstrate training, and is therefore encouraged to document the workers trained, the dates training was conducted, and materials covered during training. Under the *Occupational Health and Safety Act*, a worker must work in compliance with the Act and its regulations, and use or wear any equipment, protective devices or clothing required by the employer.

For more information, contact your local Ministry of Labour office. A list of local Ministry of Labour offices in Ontario may be found at http://www.labour.gov.on.ca/.

Page 14 of 68 pages

BEST PRACTICES FOR HAND HYGIENE IN ALL HEALTH CARE SETTINGS

TERMS USED IN THIS DOCUMENT (see glossary for details and examples):

Health Care Provider: Any person delivering care to a client/patient/resident

Staff: Anyone conducting activities within a health care setting (includes

health care providers)

1. Background

Hand hygiene is one of the five key initiatives set out by the World Alliance for Patient Safety's Global Patient Safety Challenge. The World Health Organization (WHO) states: "The goal of Clean Care is Safer Care is to ensure that infection control is acknowledged universally as a solid and essential basis towards patient safety and supports the reduction of health care-associated infections and their consequences".

For more information about Clean Care is Safer Care, visit: http://www.who.int/gpsc/en/.

The hands of health care providers are the most common vehicle for the transmission of microorganisms from client/patient/resident to client/patient/resident, from client/patient/resident to equipment and the environment, and from equipment and the environment to the client/patient/resident. During the delivery of health care, the health care provider's hands continuously touch surfaces and substances including inanimate objects, client/patient/resident's intact or non-intact skin, mucous membranes, food, waste, body fluids and the health care provider's own body. The total number of hand exposures in a health care facility might reach as many as several tens of thousands per day. With each hand-to-surface exposure a bidirectional exchange of microorganisms between hands and the touched object occurs and the transient hand-carried flora is thus continuously changing. In this way, microorganisms can spread throughout a health care environment within a few hours.¹

Because health care providers move from client/patient/resident-to-client/patient/resident carrying out a number of tasks and procedures, there are many more indications for hand hygiene during the delivery of health care than there are in the activities of daily living outside of the health care setting.

2. Evidence for Hand Hygiene

Health care-associated infections (HAIs) occur worldwide and affect both developed and developing countries. At any time, over 1.4 million people worldwide suffer from infections acquired in hospital. It is estimated that in developed countries, 5 to 10% of patients admitted to acute care hospitals acquire an infection. In high risk settings, such as intensive care units, more than one-third of patients can be affected. In long-term care, both endemic and epidemic infections are common occurrences. In 11, 12

"Adherence to hand hygiene recommendations is the single most important practice for preventing the transmission of microorganisms in health care and directly contributes to patient safety."

[Public Health Agency of Canada]

Page 15 of 68 pages

HAIs remain a client/patient/resident safety issue and represents a significant adverse outcome of the health care system. ^{13, 14} In Canada, it has been estimated that 220,000 incidents of HAI occur each year, resulting in more than 8,000 deaths. ¹⁵

Hand hygiene is the responsibility of <u>all</u> individuals involved in health care.

Hand hygiene is considered the most important and effective infection prevention and control measure to prevent the spread of HAIs. Despite this, compliance with hand hygiene protocols by health care providers has been, and continues to be,

unacceptably low at 20% to 50%. ¹⁶⁻¹⁸ It has been shown that a facility-wide, multifaceted hand hygiene program, which includes administrative leadership, sanction, support and incentives, can be effective in reducing the incidence of HAIs (Table 1). ¹⁸⁻²⁰

Table 1: Association between Improved Adherence with Hand Hygiene Practice and HAI Rates

Year	Authors	Hospital Setting	Significant Results	Duration of follow-up	Reference
1977	Casewell & Phillips	Adult ICU	Significant reduction in HAI caused by <i>Klebsiella spp.</i> linked to improved hand hygiene	2 years	21
1989	Conly et al.	Adult ICU	Significant reduction in HAI rates during periods of improved hand hygiene adherence	6 years	22
1992	Doebbeling et al.	Adult ICU	Significant difference in HAI rates with better hand hygiene compliance	8 months	23
2000	Larson et al.	MICU/NICU	Significant relative reduction of VRE rate in the intervention hospital	8 months	24
2000	Pittet et al.	Hospital- wide	Significant reduction in the annual overall prevalence of HAIs and MRSA rates. Active surveillance cultures and contact precautions were implemented during the same time period	8 years	18
2003	Hilburn et al.	Orthopaedic Surgical Unit	Decrease in urinary tract infection rates when ABHR introduced	10 months	19
2004	MacDonald et al.	Hospital- wide	Significant reduction in hospital- acquired MRSA cases following introduction of hand hygiene observation of health care workers with feedback of results	1 year	25
2004	Swoboda et al.	Adult intermediate care unit	Improvement in HAI rates associated with improved hand hygiene compliance	2.5 months	26
2004	Won et al.	NICU	Improved hand washing compliance associated with significant reduction in HAI rates in the NICU	2 years	27
2005	Rosenthal et al.	Adult ICU	Reduction in HAI rates following implementation of a hand hygiene program that included focused education and performance feedback	21 months	28

Page 16 of 68 pages

Year	Authors	Hospital Setting	Significant Results	Duration of follow-up	Reference	
2005	Zerr et al.	Hospital- wide	Significant reduction in hospital- acquired rotavirus infections associated with institution of a hand hygiene program that included monitoring and observation	4 years	29	
2005	Johnson et al.	Hospital- wide	Significant reduction in MRSA bacteraemia following implementation of a multifaceted hand hygiene program	3 years	30	
2007	Pessoa-Silva et al.	NICU	Reduction in HAI rates, particularly in very low birth weight neonates, associated with promotion of hand hygiene	27 months	31	
2008	Grayson et al.	Hospital- wide	Significant reduction in MRSA bacteraemia following implementation of a multimodal hand hygiene program	2 years	32	
2009	Herud et al.	Hospital- wide	Demonstrated an inverse association between use of hand hygiene products and rates of infection	8 years	33	
	HAI = health care-associated infection ICU = intensive care unit					
MRSA = methicillin-resistant <i>Staphylococcus aureus</i> VRE = vancomycin-resistant enterococci MICU = medical ICU NICU = neonatal ICU						

Adapted from the World Health Organization: 'WHO Guidelines on Hand Hygiene in Health Care, May 2009' [Table 1.22.1]¹

A multifaceted, multidisciplinary hand hygiene program that incorporates the following elements must be implemented in all health care settings^{1, 18, 34}:

a) assessment of staff readiness and cultural influences in order to effectively implement a hand hygiene program;

A multifaceted, multidisciplinary hand hygiene program must be implemented in all health care settings.

- b) a written policy and procedure regarding hand hygiene;
- c) easy access to hand hygiene agents at point-of-care;
- d) 70 to 90% alcohol-based hand rub (ABHR) is preferred and must be provided in the health care setting; for more information about alcohol concentration, see Section 5, "Alcohol-based Hand Rub";
- e) education that includes indications for hand hygiene, hand hygiene techniques, indications for hand hygiene agents and hand care;
- f) education in the appropriate selection, limitations and use of gloves (e.g., gloves not a substitute for hand hygiene);
- g) access to free-standing hand washing sinks dedicated to hand hygiene and used for no other purpose:
- h) a hand care program; and
- a program to monitor, evaluate and improve hand hygiene compliance, with feedback to individual employees, managers, chiefs of service and the Medical Advisory Committee/Professional Advisory Committee.

The implementation of a multifaceted, multidisciplinary hand hygiene program, which includes education, motivation and system changes, has been shown to be successful and costeffective, ^{24, 35} resulting in sustained improvement in compliance with hand hygiene among health care providers as well as significant reductions in HAI rates ^{18, 24} with associated reduction of client/patient/resident morbidity and mortality from HAIs. ^{23, 30, 36-38}

"91% of patients feel more confident about the health care system knowing there is a hand hygiene program in place."

"Just Clean Your Hands", Ontario's Evidence-Based Hand Hygiene Program

3. What is Hand Hygiene?

Hand hygiene is a general term referring to any action of hand cleaning.¹ Hand hygiene relates to the removal of visible soil and removal or killing of transient microorganisms from the hands while maintaining the good skin integrity resulting from a hand care program. Hand hygiene includes surgical hand antisepsis.

All humans carry microorganisms on their skin. These have been divided into two groups – transient and resident bacteria. *Transient* (or contaminating) *bacteria* colonize the upper layers of the skin and are acquired during direct contact with clients/patients/residents, health care providers, contaminated equipment or the environment. Transient bacteria may also be easily passed on to others or to objects in the environment and are a frequent cause of HAIs. *Resident bacteria* are found in deeper layers of skin and are more resistant to removal. These bacteria do not generally cause HAIs and can be beneficial to the good health of the skin.

Effective hand hygiene kills or removes transient bacteria on the skin and maintains good hand health. There are two methods of killing/removing microorganisms on hands:

- a) hand sanitizing with a 70 to 90% alcohol-based hand rub (ABHR) is the preferred method (when hands are not visibly soiled) for cleaning hands (for more information about alcohol concentration, see Section 5, "Alcohol-based Hand Rub"). Using easily-accessible ABHR in health care settings takes less time than traditional hand washing³⁹ and has been shown to be more effective than washing with soap (even using an antimicrobial soap) and water when hands are not visibly soiled 18, 39-44; and
- b) hand washing with soap and running water must be performed when hands are visibly soiled.^{1, 40, 41} The effectiveness of alcohol is inhibited by the presence of organic material. The mechanical action of washing, rinsing and drying is the most important contributor to the removal of transient bacteria that might be present.

If hands are visibly soiled and running water is not available, use a moistened towelette to remove the visible soil, followed by ABHR.

Page 18 of 68 pages

Alcohol-Based Hand Rub vs. Soap and Water

Alcohol-based hand rub (ABHR):

- preferred when hands are not visibly soiled
- should contain 70 90% alcohol
- takes less time than hand washing
- more effective than hand washing with soap and water when hands are not visibly soiled
- mechanical rubbing action is important to kill transient bacteria
- less drying to hands than soap and water

Hand washing with soap and running water:

- preferred when hands are visibly soiled because alcohol is inhibited by organic matter
- mechanical action of washing, rinsing and drying removes most transient bacteria

Page 19 of 68 pages

BEST PRACTICES FOR HAND HYGIENE

1. The Hand Hygiene Program

There have been many approaches to improving hand hygiene compliance in health care settings, but the introduction of a multifaceted, multidisciplinary strategy is the most effective.³⁵ See Figure 1 for the components of a multifaceted hand hygiene program. Key elements include¹²:

- a) staff education and motivation programmes;
- b) adoption of ABHR as the gold standard;
- c) use of performance indicators; and
- d) strong commitment by all stakeholders including frontline staff, managers and health care leaders, to add hand hygiene as an essential component of client/patient/resident and staff safety.⁴¹

It is imperative that the enablers and barriers to an effective hand hygiene program are assessed and addressed in order to support the health care provider and promote compliance. These include the selection of user-friendly hand hygiene products, providing ABHR at point-of-care and implementing an effective hand care program.

For an example of some of the components and tools of a multifaceted hand hygiene program, Refer to Appendix D, "Just Clean Your Hands, Ontario's Evidence-based Hand Hygiene Program."²

An integral part of an effective hand hygiene program is the promotion of hand hygiene by <u>champions</u> and role models ^{1, 24} within the health care setting. By being role models for best practices, these champions will take personal responsibility and hold others accountable as part of a facility's internal responsibility system.

A <u>multidisciplinary group</u> within the health care setting may facilitate adherence to best practices and provide leadership and decision-making.⁴¹ Members of this committee should be actively engaged in the process and should include, but are not limited to:

- senior management representative
- middle management representative(s)
- physician representative(s)
- infection prevention and control representative(s)
- occupational health representative(s)
- environmental services/housekeeping representative
- plant services/maintenance representative
- hand hygiene program champions
- product purchasing representative
- public relations/communications representative

An effective hand hygiene program is based on using the right product in the right place at the right time by health care providers who have received education in appropriate hand hygiene indications and techniques, combined with a good hand care program.

Page 20 of 68 pages

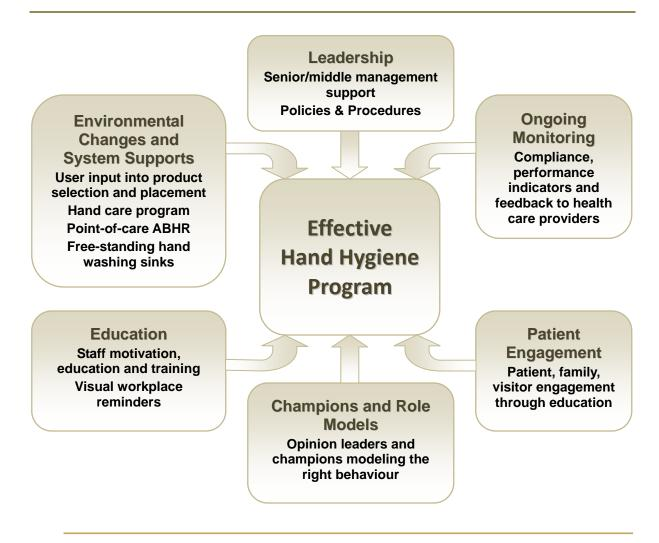


FIGURE 1: Components of a Multifaceted Hand Hygiene Program

Recommendation:

- 1. A multidisciplinary, multifaceted hand hygiene program must be developed and implemented in all health care settings, [BI] including hand hygiene agents that are available at point-of-care in all health care settings. [AI] In health care facilities the hand hygiene program must also include:
 - a) senior and middle management support and commitment to make hand hygiene an organizational priority;
 - b) environmental changes and system supports, including alcohol-based hand rub at the point-of-care and a hand care program;
 - c) education for health care providers about when and how to clean their hands;
 - d) ongoing monitoring and observation of hand hygiene practices, with feedback to health care providers;
 - e) client/patient/resident engagement; and
 - f) opinion leaders and champions modelling the right behaviour.

2. Hand Hygiene Policies and Procedures

For each health care setting, a written hand hygiene policy and procedure must be developed that includes the following:

- a) indications for hand hygiene;
- b) how to perform hand hygiene;
- c) selection of products used for hand hygiene;
- d) appropriate placement of hand hygiene products;
- e) management of product dispensing containers;
- f) hand care program;
- g) use of ABHR as the preferred method of hand hygiene; and
- h) hand hygiene compliance and feedback.
- For more information visit the *Just Clean Your Hands* website: http://www.health.gov.on.ca/en/ms/handhygiene/.

Recommendation:

2. Each health care setting must have written hand hygiene policies and procedures.[BIII]

3. Indications and Moments for Hand Hygiene During Health Care Activities

Just Clean Your Hands. Ontario's evidence-based hand hygiene program

Some items in this section are excerpted from the *Just Clean Your Hands* program for hospitals and long-term care homes. These items and related Appendices are provided for information only, to assist in understanding how the recommendations in this best practice document are being implemented by the Ministry. *Just Clean Your Hands* program documents are available via the website at: http://www.health.gov.on.ca/en/ms/handhygiene/.²

A **hand hygiene indication** points to the reason hand hygiene is necessary at a given moment. There may be several hand hygiene indications in a single care sequence or activity. Examples of hand hygiene indications are:

- a) before initial contact with a client/patient/resident^{1, 40, 41} or items in their environment¹; this should be done on entry to the room or bed space, even if the client/patient/resident has not been touched:
- b) before putting on gloves when performing an invasive/aseptic procedure^{1, 40, 41};
- c) before preparing, handling or serving food or medications to a client/patient/resident^{1, 40, 41} (see also, long-term care homes, below);
- d) after care involving contact with blood, body fluids, secretions and excretions of a client/patient/resident, even if gloves are worn;
- e) immediately after removing gloves and before moving to another activity 1, 40, 41:
- f) when moving from a contaminated body site to a clean body site during health care 1, 40, 41;

Page 22 of 68 pages

- g) after contact with a client/patient/resident^{1,41} or items in their immediate surroundings^{1,41} when leaving, even if the client/patient/resident has not been touched; and
- h) whenever in doubt.40

The essential indications for hand hygiene can be simplified into **four moments** for training purposes.² This makes it easier to understand the moments where the risk of transmission of microorganisms via the hands is highest, to memorize them, and to assimilate them into the dynamics of health care activities.

For more information about hand hygiene moments <u>refer to Appendix E</u>, "Your 4 Moments for Hand Hygiene", also available at: http://www.ontario.ca/handhygiene.²

The 4 Moments for Hand Hygiene in Health Care

- 1. BEFORE initial patient/patient environment contact
- 2. BEFORE aseptic procedure
- 3. AFTER body fluid exposure risk
- 4. AFTER patient/patient environment contact

Long-term Care Homes

The *Just Clean Your Hands* program has been adapted for long-term care homes. Many of the activities in long-term care homes are shared activities and the approach to hand hygiene incorporates these shared activities:

- a) in the resident's room (entire room in a single room) or bed space (inside the privacy curtain in a multi-bed room), staff, volunteers and family members are to clean hands according to the four moments for hand hygiene;
- b) in common areas where residents gather, to reduce the spread of organisms, residents, staff, volunteers and family members are to clean hands before beginning and after ending the activity; some residents may need help cleaning their hands before they begin and after they end an activity:
- c) if staff, volunteers or family members provide any **direct care** (see *glossary*) in areas where shared or group activities occur, the four moments for hand hygiene are to be followed;
- d) hands of residents, staff, volunteers or family members are to be cleaned before assisting with meals or snacks; and
- e) if, during assisting with meals or snacks of one or more residents, there is exposure of the hands to saliva or mucous membranes, hands should be cleaned before continuing.
- The *Just Clean Your Hands* program for long-term care homes is available at: http://www.health.gov.on.ca/en/ms/handhygiene/ltch/default.aspx.

Page 23 of 68 pages

Personal Care

Personal hand hygiene for clients/patients/residents is also important and is often overlooked. In clinic settings⁴⁵ and emergency waiting rooms, ABHR should be provided for clients/patients/residents and visitors to reduce the risks of environmental contamination with respiratory viruses⁴⁶, gastrointestinal viruses and antibiotic-resistant organisms (AROs). Clients/patients/residents should be encouraged or assisted to perform hand hygiene after toileting, before leaving their room and prior to eating.⁴⁰

Recommendations:

- 3. The four moments for hand hygiene in health care are:
 - a) before initial contact with each client/patient/resident or items in their environment; [BI]
 - b) before performing an invasive/aseptic procedure; [BI]
 - c) after care involving risk of exposure to, or contact with, body fluids; [Al] and
 - d) after contact with a client/patient/resident or their environment.
- 4. Provide hand hygiene facilities for clients/patients/residents and visitors in all health care settings. Encourage and assist clients/patients/residents to perform hand hygiene upon arrival, before eating and before leaving their room or clinic area. [BIII]

4. Hand Care and Hand Adornments

The condition of the hands and the presence of hand adornments can influence the effectiveness of hand hygiene.

A. Condition of the Hands

Intact skin is the body's first line of defence against bacteria; therefore careful attention to hand care is an essential part of the hand hygiene program. The presence of dermatitis, cracks, cuts or abrasions can trap bacteria and compromise hand hygiene. Dermatitis also increases shedding of skin squames and, therefore, shedding of bacteria. A common barrier to compliance with hand hygiene is the adverse effects of products on the skin.

It is estimated that approximately 30% of health care providers report symptoms or signs of dermatitis involving their hands, ⁴⁷ and as many as 85% give a history of having skin problems. ⁴¹ Hence, promoting skin integrity through providing good hand hygiene products and teaching the correct techniques for hand hygiene is vital for the safety of both the health care provider and clients/patients/residents.

Occupational hand dermatitis is mostly caused by hand washing and work where skin is occluded by wearing gloves. ABHRs have been shown to be less irritating to skin than soap and water, 39, 44, 49, 50 despite perceptions to the contrary. If an individual feels a burning sensation following the application of ABHR, it is generally due to pre-irritated skin. Allergic contact dermatitis associated with ABHRs is uncommon. Staff education relating to the benefits of ABHR will help to alleviate anxiety and promote their use.

Page 24 of 68 pages

Hand Care Programs

A hand care program for staff should be a key component of improving effective and safe hand hygiene practices to protect staff and clients/patients/residents from infections. An effective hand care program includes the following:

ABHRs have been shown to be less irritating to skin than soap and water, despite perceptions to the contrary.

- a) hand care assessment of new staff and staff who have developed skin problems related to the use of hand hygiene products and gloves;
 - refer to Appendix D, "'Just Clean Your Hands' Ontario's Evidence-Based Hand Hygiene Program", for links to sample tools;
- b) staff education on the benefits of using ABHRs and appropriate hand hygiene technique;
- c) referring individuals to Occupational Health for assessment if skin integrity is an issue;
- d) providing staff with appropriate hand moisturizing skin care products (and encouraging regular frequent use) to minimize the occurrence of irritant contact dermatitis associated with hand hygiene 41, 48 (for work that puts a lot of strain on the skin, the cream's fat content should be approximately 70%) 51; and
- e) providing an ABHR product that contains an emollient, which can significantly decrease irritant contact dermatitis under frequent-use conditions.⁵²

Barrier Creams

Unlike hand lotions, which penetrate the skin via pores, barrier creams are adsorbed to the skin and are designed to form a protective layer that is not removed by standard hand washing. ⁴¹ In certain occupational settings, barrier creams may actually be harmful as they trap agents beneath them, ultimately increasing risk for either irritant or allergic contact dermatitis. Furthermore, inappropriate barrier cream application may exacerbate irritation rather than provide benefit. ⁵³

In a recent study, there were no differences in skin condition between an agent applied for skin care (lotion) and an agent applied for skin protection (barrier cream). Both worked equally well to improve skin when applied correctly, regularly and frequently.⁵⁴ Another randomized, controlled study yielded a higher percentage of improvement in skin condition in a group that used a lotion compared to a group that used a barrier cream.⁵⁵ It is apparent that more study is required to determine whether barrier creams are effective in preventing irritant contact dermatitis among health care providers.⁵⁶

B. Nails

Long nails are difficult to clean, can pierce gloves⁵⁷ and harbour more microorganisms than short nails.⁵⁸ Keep natural nails clean and short.⁴¹ The nail should not show past the end of the finger.⁵⁹

C. Nail Polish

Studies have shown that chipped nail polish or nail polish worn longer than 4 days can harbour microorganisms that are not removed by hand washing, even with surgical hand scrubs. ^{60, 61} Freshly applied nail polish does not result in increased numbers of bacteria around the nails. Fingernail polish, if worn, must be fresh and in good condition.

Page 25 of 68 pages

D. Artificial Nails or Nail Enhancements

Acrylic nails harbour more microorganisms and are more difficult to clean than natural nails.⁶² Artificial nails and nail enhancements have been implicated in the transfer of microorganisms such as *Pseudomonas* species,^{58, 63} *Klebsiella pneumoniae*⁶⁴ and yeast⁶⁵; and in outbreaks, particularly in neonatal nurseries^{58, 64} and other critical care areas.^{58, 62-69} Surgical site infections^{65, 66} and hemodialysis-related bacteremias⁷⁰ have been linked to artificial nails. Artificial nails and nail enhancements are also associated with poor hand hygiene practices and result in more tears to gloves.⁶⁹ For these reasons, artificial nails and nail enhancements are not to be worn by those having direct contact with a client/patient/resident.

E. Rings, Hand Jewellery and Bracelets

It is recommended that rings and bracelets not be worn by those with direct contact with a client/patient/resident. If the health care setting policy allows health care providers to wear hand and/or arm jewellery, it must be limited to a smooth wedding band without projections or mounted stones^{71,72} and/or a watch.

Impediments to effective hand hygiene include:

- a) jewellery, that is very hard to clean and hides bacteria and viruses from the action of the hand hygiene agent⁷²⁻⁷⁷;
- b) rings, that increase the number of microorganisms present on hands^{72, 73, 76, 78-80}, although this has not been linked to increases in infections^{81, 82}; and that may increase the risk of tears in gloves⁸³; and
- c) eczema, that often starts under a ring as irritants may be trapped under ring causing irritation.⁸⁴

F. Other Impediments to Effective Hand Hygiene

There is no evidence that hand contamination is reduced with a 'bare below the elbows' policy^{85, 86}. However, long sleeves or jewellery should not interfere with, or become wet when performing, hand hygiene. If watches and other wrist jewellery are present, remove or push up above the wrist before performing hand hygiene.

Recommendations:

- 5. Health care providers should strive to maintain hand skin integrity to enable effective hand hygiene. [BI]
- 6. In all health care settings, implement a hand care program that includes hand assessment, staff education and staff input into product selection. [BI]
- 7. Provide staff with hand moisturizing skin-care products (and encourage regular frequent use) to minimize the occurrence of irritant contact dermatitis associated with hand hygiene. [Al]
- 8. Refer individuals to Occupational Health if skin integrity is an issue. [BIII]
- 9. To enable effective hand hygiene:
 - a) nails must be kept clean and short; [BII]
 - b) nail polish, if worn, must be fresh and free of cracks or chips; [BII]

Page 26 of 68 pages

- c) artificial nails or nail enhancements must not be worn; [Al]
- d) it is preferred that rings not be worn; [BII] and
- e) hand and arm jewellery, including watches, must be removed or pushed up above the wrist by staff caring for clients/patients/residents before performing hand hygiene. [BIII]

5. Hand Hygiene Products

Careful selection of products that influence hand hygiene practice (e.g., ABHR, soaps, lotions, paper towels) will have a positive impact on hand hygiene compliance. The following should be taken into consideration:

- a) the primary factor influencing hand hygiene product selection should be efficacy of the product:
- b) choose hand hygiene products that are "user-friendly," with staff input into the product choice regarding feel, fragrance and skin tolerance;^{40, 41}
- c) provide staff with hand hygiene products that have low irritancy potential, particularly when these products are used multiple times per shift;⁴¹
- d) select an ABHR that contains emollients;
- e) solicit information from manufacturers regarding any effects that hand lotions, creams or ABHRs may have on the persistent effects of antimicrobial soaps being used in the health care setting;⁴¹
- f) solicit information from manufacturers regarding interactions between hand hygiene products or hand care products and gloves used in the health care setting;⁴¹
- g) make manufacturer product information available to staff;
- h) evaluate the dispenser system of product manufacturers to ensure that dispensers function adequately and deliver an appropriate volume of product;⁴¹
- i) select paper towels that are non-irritating and dispensers where the paper towel can be accessed without touching the dispenser with the hands.

Staff must be provided with hand hygiene products that are effective and non-irritating to the skin. Staff input into product selection will enhance acceptance and use of the hand hygiene agent.⁴¹

A. Alcohol-Based Hand Rub (ABHR)

ABHRs are the first choice for hand hygiene when hands are not visibly soiled. 40,41 ABHRs are less time-consuming to use than washing with soap and water.

ABHR is the preferred method for decontaminating hands, when hands are not visibly soiled.

Using ABHR is more effective than washing hands (even with an antibacterial soap) when hands are not visibly soiled.

When visible soil is present and running water is not immediately available, use moistened towelettes followed by ABHR.

Page 27 of 68 pages

For maximum compliance and use, health care providers should perform hand hygiene at the appropriate moment of care. ABHRs should be located at point-of-care, leading i.e., the place where three elements occur together: the client/patient/resident, the health care provider and care or treatment involving client/patient/resident contact. Point-of-care products should be accessible without leaving the client/patient/resident.

For maximum compliance, ABHRs must be available at <u>point-of-care</u>, i.e., the place where three elements occur together: the client/patient/resident, the health care provider and care or treatment involving patient contact.

1. Efficacy of ABHR

The efficacy of the ABHR depends on the quality of the product, the amount of product used, the time spent rubbing and the hand surface rubbed. ABHR should not be used with water, as water will dilute the alcohol and reduce its effectiveness. ABHR should not be used after hand washing with soap and water as it will result in more irritation of the hands. 1,41

Alcohols provide for a rapid kill of most transient microorganisms due to their ability to denature proteins. The most common types of alcohols used for hand hygiene include ethanol, isopropanol or combinations of these. The antimicrobial action of ethanol and isopropanol are similar, however ethanol has greater activity against viruses than isopropanol. Ethanol is the primary agent used in North America; isopropanol is the primary agent used in Europe.

ABHRs available for health care settings range in concentration from 60 to 90% alcohol. Concentrations higher than 90% are less effective because proteins are not denatured easily in the absence of water. Norovirus and other non-enveloped viruses (e.g., rotavirus, enterovirus) are a frequent cause of gastroenteritis outbreaks in health care facilities. Studies⁸⁸ suggest that norovirus is inactivated by alcohol concentrations ranging from 70% to 90%. Since norovirus is a concern in all health care settings, this should be taken into consideration when choosing an ABHR product. A minimum concentration of 70% alcohol should be chosen.

2. ABHR Formulations and Product Selection

ABHR products being considered for purchase must have a Drug Identification Number (DIN) or Natural Product Number (NPN) from Health Canada. The active concentration of alcohol in products may be checked by searching on the DIN number in the Health Canada Drugs and Health Products Database, located at: http://www.hc-sc.gc.ca/dhp-mps/prodpharma/databasdon/index-eng.php.

ABHRs are available as rinses, gels and foams. The choice of product will depend on a number of factors (e.g., efficacy, safety, environmental concerns). Before selecting a product²:

- a) form a point-of-care assessment team that includes representation from the hand hygiene implementation committee, front-line health care providers and content experts;
- b) choose a product with proven efficacy according to the published literature;
- c) verify local fire regulations regarding choice of ABHR (see Section 5.B); some types of foam products are not permitted in health care facilities;
- d) conduct a local risk assessment related to placement of ABHR dispensers, taking into consideration the client/patient/resident population, protrusion of dispensers in an unsafe manner, and product leakage on surfaces (e.g., carpeting) that could cause falls or other injuries (see Section 8.C); and
- e) identify locations which will provide the best access to ABHR at point-of-care as well as workflow patterns (see Section 8.D); this might influence choice of product dispenser.

Page 28 of 68 pages

Sustained antimicrobial activity is not required or recommended for point-of-care products. The addition of other chemical agents to ABHR formulations for non-surgical use is not necessary and may cause more hand irritation than the use of ABHR alone. See Section 5.C for more information regarding surgical hand preparation.

B. Risk of Fire Related to the Use of ABHRs

The risk of fire related to the use of ABHR is very small.^{89, 90} Hands must be <u>fully dry</u> before touching the client/patient/resident or their environment/equipment for the ABHR to be effective and to eliminate the extremely rare risk of flammability in the presence of an oxygen-enriched environment⁹¹ or static electricity from carpeting.⁹²

Placement and storage of ABHR must be in compliance with fire prevention guidelines⁹³:

- a) in corridors, not more than one dispenser (maximum 1.2 L) of ABHR gel or liquid shall be located at each entry into a room;
- b) pressurized foam products (i.e., Level I aerosol) shall not be installed in corridors;
- c) client/patient/resident rooms may have up to 1.2 L of ABHR gel or liquid installed at each point-of-care;
- d) special settings with an open concept patient care area (e.g., ICU, NICU) may have ABHR at each bedside;
- e) ABHR that is attached to the wall must not be installed within 150 mm. (six inches) of a source of ignition (i.e., electrical outlet, light switch); in addition, the wall space between the dispenser and the floor must remain clear and unobstructed;
- f) ABHR that is placed on the bed itself should be secured in an approved holder made for this purpose; the product should be placed so that the spout faces outward from the bed to reduce the risk of excess alcohol dripping on the bed linen;
- g) ABHR must not be installed near radiant heaters that can raise the temperature of the contents:
- h) ABHR shall not be installed directly over carpeted surfaces unless measures are taken to control excess accumulation of product in the carpet; and
- i) ABHR stock shall be located in a storage room protected with a 1-hour fire separation or in a fire safety cabinet

Where optimal placement or storage of ABHR for hand hygiene adherence appears to conflict with local fire safety regulations or guidelines, the fire Marshall and the infection prevention and control team must be consulted to resolve the issue.

C. Hand Washing Soaps

The physical actions of scrubbing with soap and water and rinsing are important for effective removal of material from the hands. It has been shown that at least 15 seconds of lathering with soap is required to remove transient flora.

1. Efficacy of Soaps

Plain soaps act on hands by emulsifying dirt and organic substances (e.g., blood, mucous), which are then flushed away with rinsing. Antimicrobial agents in plain soaps are only present as a preservative.

Page 29 of 68 pages

Antimicrobial soaps have residual antimicrobial activity and are not affected by the presence of organic material. Studies have shown that antimicrobial soap is more effective than plain soap and water⁹⁴⁻⁹⁸ in critical care settings such as intensive care units and burn units.

Since the advent of ABHR, comparisons between ABHR and antimicrobial soap have confirmed the superiority of ABHR⁹⁹. The best evidence suggests that antimicrobial soap is equivalent to ABHR in terms of microorganism reduction but is harsher on the hands and more time-consuming to use:¹⁰⁰

- a) where ABHR is available at the point-of-care, antimicrobial soap is not required, including critical care areas⁴¹;
- b) disadvantages of antimicrobial soap include:
 - antimicrobial soaps are harsher on hands than plain soaps and frequent use may result in skin breakdown; and
 - ii) frequent use of antimicrobial soap may lead to resistance;
- c) antimicrobial soap is not required in clinical laboratories. 101, 102

2. Soap Formulations and Product Selection

Liquid and foam soaps may become contaminated. Liquid products must be dispensed in a disposable pump dispenser that is discarded when empty. They should never be "topped-up" or refilled.⁴¹

Bar soaps for hand hygiene must not be used in health care facilities except for the personal use of a single patient/resident. In this case, the soap should be supplied in small pieces that are single-patient/resident use, and the bar must be stored in a soap rack to allow drainage and drying. It should be discarded on patient/resident discharge.⁴¹

C. Surgical Hand Preparation

A surgical hand preparation must eliminate the transient flora and reduce the resident flora of the hands. It should also inhibit growth of bacteria under the gloved hand. The spectrum of antimicrobial activity for a surgical hand preparation should be as broad as possible, so that it is active against bacteria and fungi.¹

The antimicrobial activity of ABHRs is superior to that of all other currently available methods of preoperative surgical hand preparation.

Due to the rapid multiplication of bacteria under surgical gloves and the high percentage of glove punctures found after surgery, a hand hygiene product with a prolonged antiseptic effect on the skin is desirable. ⁴¹ In an operative setting, an ABHR (surgical hand rub) or an antimicrobial soap (surgical hand scrub) with persistent antimicrobial activity should be used.

Alcohols are effective for preoperative cleaning of the hands of surgical staff.⁴¹ Several ABHRs have been licensed for use as a surgical hand rub and many formulations also contain long-acting compounds such as chlorhexidine gluconate. The antimicrobial activity of ABHRs is superior to that of all other currently available methods of preoperative surgical hand preparation.¹

Page 30 of 68 pages

D. Non-alcohol-based Waterless Antiseptic Agents

At the present time, there is no evidence for the efficacy of non-alcoholic, waterless antiseptic agents in the health care environment. Non-alcoholic products have a quaternary ammonium compound (QAC) as the active ingredient, which has not been shown to be as effective against most microorganisms as ABHR or soap and water. QACs are prone to contamination by Gram-negative organisms. ABHR or soap and water with an increase in skin irritancy. Non-alcohol-based waterless antiseptic agents are not recommended for hand hygiene in health care settings and should not be used.

Recommendations:

- 10. Use 70 to 90% alcohol-based hand rub for hand hygiene in all health care settings. [BI]
- 11. Wash hands with soap and water if there is visible soiling with dirt, blood, body fluids or other body substances. [Al] If hands are visibly soiled and running water is not available, use moistened towelettes to remove the visible soil, followed by alcoholbased hand rub.
- 12. In all health care settings, provide hand hygiene products at point-of-care for use by staff and clients/patients/residents. [BI]
- 13. All hand hygiene and hand care products must be dispensed in a disposable dispenser that delivers an appropriate volume of the product. [All]
- 14. Single-use product dispensers are preferred and must be discarded when empty; containers must not be "topped-up" or refilled. Responsibility for maintaining product dispensers must be clearly defined. [Al]
- 15. Bar soap for hand hygiene is not acceptable in health care settings except for individual client/patient/resident use. [DII]
- 16. Non-alcoholic, waterless antiseptic agents should NOT be used as hand hygiene agents in any health care setting. [DII]
- 17. User acceptability should be a factor in hand hygiene product selection. [BI]
- 18. Hand hygiene and hand care products with low irritant potential should be chosen. [BI]
- 19. Hand hygiene products must not interfere with glove integrity or with the action of other hand hygiene or hand care products. [AII]
- 20. Evaluate the dispenser system of product manufacturers to ensure that dispensers function adequately and deliver an appropriate volume of product. [Al]

6. Techniques for Performing Hand Hygiene

A. Technique for Using an ABHR

The following procedure should be used for cleaning hands with ABHR (<u>refer to Appendix B</u>, "*Techniques for Performing Hand Hygiene*" for more information):

- a) ensure hands are visibly clean (if soiled, follow hand washing steps);
- b) remove hand and arm jewellery; if a watch is worn, it must be worn above the wrist and fit snugly; clothing or other items that impede frequent and effective hand hygiene should be removed; a simple and practical solution allowing effective hand hygiene is for health care providers to wear their rings around their neck on a chain as a pendant¹;

Page 31 of 68 pages

- c) apply one to two full pumps of product onto one palm; the volume should be such that 15 seconds of rubbing is required for drying;
- d) spread product over all surfaces of hands⁴¹, concentrating on finger tips, between fingers, back of hands, and base of thumbs; these are the most commonly missed areas; and
- e) continue rubbing hands until product is <u>dry</u>^{41, 48}; this will take a minimum of 15 seconds if sufficient product is used.

<u>Hands must be fully dry</u> before touching the client/patient/resident or the care environment/equipment for the ABHR to be effective and to eliminate the extremely rare risk of flammability in the presence of an oxygen-enriched environment.⁹⁰

B. Technique for Hand Washing

The following procedure should be used for hand washing (<u>refer to Appendix B</u>, "*Techniques for Performing Hand Hygiene*", for more information):

- a) remove hand and arm jewellery; if a watch is worn, it must be worn above the wrist and fit snugly; clothing or other items that impede frequent and effective hand hygiene should be removed or pushed back; a simple and practical solution allowing effective hand hygiene is for health care providers to wear their rings around their neck on a chain as a pendant;¹
- b) wet hands with warm (not hot or cold) water; hot or cold water is hard on the hands, and will lead to dryness;
- c) apply liquid or foam soap; do not use bar soap in health care settings as it may harbour bacteria that can then be spread to other users;
- d) vigorously lather all surfaces of hands for a minimum of 15 seconds;⁴¹ removal of transient or acquired bacteria requires a minimum of 15 seconds of mechanical action; pay particular attention to finger tips, between fingers, backs of hands and base of the thumbs; these are the most commonly missed areas;
- e) using a rubbing motion, thoroughly rinse soap from hands; residual soap can lead to dryness and cracking of skin;
- f) dry hands thoroughly by blotting hands gently with a paper towel; rubbing vigorously with paper towels can damage the skin;
- g) turn off taps with paper towel, to avoid recontamination of the hands: 1,40
- h) if hand air dryers are used in non-clinical areas, hands-free taps are required;
- DO NOT use ABHR immediately after washing hands, as skin irritation will be increased.

If running water is not immediately available, use moistened towelettes to remove the visible soil, followed by ABHR.

There is no evidence to suggest that the use of towelettes containing alcohol may be used as a substitute for ABHR for hand antisepsis in health care settings.⁴¹

C. Technique for Surgical Hand Antisepsis in Operative Settings

The following considerations must be incorporated into procedures used for surgical hand antisepsis (refer to Appendix B, "*Techniques for Performing Hand Hygiene*" for more information):

 a) surgical hand antisepsis using either an ABHR with persistent activity ("surgical hand rub") or an antimicrobial soap ("surgical hand scrub") is recommended before donning sterile gloves when performing surgical procedures^{1,41}; see Section 5 for more information about types of hand hygiene agent used for surgical hand antisepsis;

Page 32 of 68 pages

- b) when performing surgical hand antisepsis using an antimicrobial soap, scrub hands and forearms for the length of time recommended by the manufacturer, usually two to five minutes; long scrub times are not needed (e.g., 10 minutes);^{1, 41} brushes should not be used for hand scrubs;
- c) when using an alcohol-based surgical hand-rub product with persistent activity, follow the manufacturer's instructions; apply the product to dry hands and forearms only;
- d) after application of the alcohol-based product as recommended, allow hands and forearms to dry thoroughly before donning sterile gloves.^{41, 48}
- e) do not sequentially combine a surgical hand scrub with a surgical hand rub;⁴⁸

Recommendations:

- 21. When using an alcohol-based hand rub, apply sufficient product such that it will remain in contact with the hands for a minimum of 15 seconds before the product becomes dry (usually one to two pumps). [BI]
- 22. When using soap and water, a minimum of 15 seconds of mechanical lathering is required before rinsing. [BI]
- 23. Dry hands using a method that does not re-contaminate the hands. [BI]
- 24. Dry hands completely before donning gloves. [BI]
- 25. Do not use alcohol-based hand rub immediately after washing hands with soap and water. [All]
- 26. Perform surgical hand antisepsis using either an antimicrobial soap or an alcoholbased surgical hand rub that ensures sustained antimicrobial activity, before donning sterile gloves. [BI]
- 27. When performing surgical hand antisepsis using an antimicrobial soap, scrub hands and forearms for the length of time recommended by the manufacturer, usually two to five minutes. Long scrub times (e.g., 10 minutes) are not required. [BI]

7. Considerations With Gloves

Several studies provide evidence that wearing gloves can help reduce transmission of pathogens in health care settings. However, gloves do not provide complete protection against hand contamination. The use of gloves does not replace the need for hand hygiene.

The barrier integrity of gloves varies on the basis of type and quality of glove material, intensity of use, length of time used, manufacturer, whether gloves were tested before or after use and method used to detect glove leaks. It is preferable to provide more than one type of glove to health care providers, because it allows the individual to select the type that best suits their care activities.^{1,41}

Because gloves are not completely free of leaks, and tears/punctures can occur, hands must be cleaned before donning gloves for an aseptic/clean procedure and after glove removal. Gloves must be removed immediately and discarded after the activity for which they were used and before exiting the environment of a client/patient/resident. Gloves must not be washed or re-used. Gloves must never be re-worn between clients/patients/residents. Gloves may be adversely affected by petroleum-based hand lotions or creams.¹

Page 33 of 68 pages

To reduce hand irritation related to gloves:

- a) wear gloves for as short a time as possible 48;
- b) hands must be clean and dry before donning gloves⁴⁸; and
- c) gloves must be intact and clean and dry inside.
- For more information about standards for gloves, visit the Canadian General Standards Board's Certification and Qualification Programs web page at: http://www.tpsqc-pwgsc.gc.ca/apropos-about/fi-fs/ongc-cgsb-eng.html.
- ➤ Detailed information about the indications and appropriate use of gloves are included in PIDAC's "Routine Practices and Additional Precautions in All Health Care Settings", available at: http://www.health.gov.on.ca/english/providers/program/infectious/diseases/ic_routine.html.

Recommendations:

- 28. The use of gloves does not replace the need for hand hygiene. [BI]
- 29. Wear gloves when it is anticipated that the hands will be in contact with mucous membranes, non-intact skin or body fluids. [CI]
- 30. The same pair of gloves must not be used for the care of more than one client/patient/resident. [BI]
- 31. Remove gloves immediately and discard after the activity for which they were used, then perform hand hygiene. [All]
- 32. Change or remove gloves if moving from a contaminated body site to a clean body site within the same client/patient/resident. [All]
- 33. Change or remove gloves after touching a contaminated environmental surface and before touching a client/patient/resident or a clean environmental surface. [AII]
- 34. Do not wash or re-use gloves. [BI]

8. Hand Hygiene Considerations in Facility Design

Hand hygiene facilities must be readily available in all clinical areas. Hand washing facilities which are not immediately accessible are one of the main reasons that health care providers do not comply with hand hygiene protocols. Studies offer convincing and important evidence that providing a conveniently located hand hygiene sink in each client/patient/resident room reduces HAIs rates. See Table 2 for a summary of hand washing sink indications and placement criteria, for consideration in renovations or new construction.

A. Hand Washing Sinks

There must be sufficient sinks to encourage and assist staff to readily conform to hand hygiene protocols. Nearby surfaces should be nonporous to resist fungal growth and must be protected from splashes with impermeable back/side splashguards. Hand washing sinks must be cleaned on a regular basis. Hand washing sinks should be regularly inspected to ensure they are maintained in good condition.

Page 34 of 68 pages

Improper sink placement and design can add to the environmental reservoir of contaminants and can lead to outbreaks, particularly with gram-negative bacilli (e.g., *Pseudomonas spp.*). Sinks need to be convenient and accessible and, where possible, follow established criteria regarding placement and design:

a) Placement Criteria

- i) Sinks must not be used for both hand washing and other purposes (e.g. cleaning of equipment, emptying intravenous and other solutions), as this will significantly increase the risk of subsequent hand contamination.
- ii) Sinks should be located in such a way and at sufficient distance that they do not contaminate clients/patients/residents, clean supplies or adjacent counters through splashing.¹¹¹
- iii) Foot pedal-operated waste bins, with a waste bag, should be provided by each hand washing sink. 109, 113
- iv) To avoid recontamination of the hands, there should be single-use towels available to turn off faucets.⁴⁰
- v) Paper towel waste container should be located near the exit door for disposal of the paper towel used on the door hardware. 114

b) Design Criteria

- Hand washing sinks must be free-standing, ¹⁰⁹ made of non-porous material, with no storage underneath (due to proximity to sanitary sewer connections and risk of leaks or water damage). ¹¹¹ They are not inserted into, or immediately adjacent to, a counter.
- ii) The design of hand washing sinks (e.g., depth, position of drain) should prevent splash back that may contaminate hands or faucets.
- iii) Backsplashes must extend a minimum 0.6 metres/two feet above sink level and a minimum of 25 cm./10 inches below sink level.¹⁰⁹
- iv) Backsplashes must be seam-free. All edges must be sealed with a waterproof barrier. Backsplashes must include the area under the paper towel dispenser and soap dispenser. 109, 111, 113, 115
- v) Controls (faucets) should be hands-free. Electric eye operation or foot, elbow or knee operated handles/blades are acceptable.
- vi) Faucets should not swivel (e.g., gooseneck taps)^{114, 116} and should not be fitted with aerators¹¹⁷⁻¹¹⁹ or similar devices.
- vii) Water temperature must be able to be adjusted. Electric eye technology should have a means for manual adjustment of water temperature. Automatic temperature control or ultrasonic controls are not acceptable.
- viii) If electric eye-triggered devices are used, there must be a contingency plan to deal with power failure (e.g., tie in to emergency power system).

Page 35 of 68 pages

Table 2: Indications for, and Placement of, Hand Washing Sinks in Health Care Facilities

Indication and Sink Placement	Reference
Inside each client/patient/resident room, adjacent to the entrance, and in addition to sink in client/patient/resident washroom.	109, 111, 120
If three or more clients/patients/residents share a room, then at least one sink is required for every three clients/patients/residents, with a sink being no more than 6.1 metres/20 feet from each individual bed space.	109, 111, 120
Inside any room where treatment is provided or procedures or physical examinations are performed.	120
Inside any room with a toilet.	120
Inside or within 6.1 metres/20 feet of each nursing station.	
Inside each soiled utility/soiled holding room (in addition to sinks or hoppers that are used for contaminated material).	120
Inside each area where unbagged, soiled linen is handled.	120
Inside or within 6.1 metres/20 feet of each staff lounge.	
Within 7.6 metres/25 feet of each laboratory workstation.	120
Inside each room in which medication is prepared (including in pharmacies) or within 6.1 metres/20 feet of room entrance.	120
Inside any room in which food (e.g., infant formula, breast milk, nourishment) or health care items (e.g., tray) are prepared .This includes, but is not limited to, clean utility rooms used for equipment preparation, nourishment centres and rooms where infant formula is prepared.	120
Inside each clinical laboratory and morgue.	101, 120
In areas where hands are likely to be contaminated, such as in goods receiving areas, chemical storage and waste storage and disposal areas.	115
For airborne precautions rooms there should be one hand washing sink in the ante-room, one in the room itself, and one in the client/patient/resident bathroom.	109

B. Hand Drying (paper towel, air dryers)

Effective hand drying is important for maintaining hand health. 109 Considerations include:

- a) disposable paper hand-towels provide the lowest risk of cross-contamination and should be used for drying hands in clinical practice areas^{109, 113};
- b) Cloth drying towels must not be used⁴¹;
- c) towel dispensers must be mounted such that access to them is unobstructed and splashing or dripping onto adjacent wall and floor surfaces is minimized. 109, 113
- d) towel dispenser design should be such that only the towel is touched during removal of towel for use.
- e) hot-air dryers must not be used in clinical areas as warm air currents dry hands slowly and can be used by only one individual at a time. This results in queues and the temptation to dry hands on clothing. 109
- f) where hot-air dryers are used in non-clinical areas, hands-free taps are required.
- g) If hot-air dryers are used in non-clinical areas, there must be a contingency for power interruptions.

Page 36 of 68 pages

C. Placement of ABHR Dispensers

Installing alcohol-based-based hand rub dispensers at the point-of-care improves adherence to hand hygiene. ^{18, 87, 110} Point-of-care is the place where three elements occur together: the client/patient/resident, the health care provider and care or treatment involving client/patient/resident contact. Hand hygiene products available at point-of-care are easily accessible to staff by being as close as possible, i.e., within arm's reach, to where client/patient/resident contact is taking place. ¹²

There should be an assessment of <u>workflow pattern</u> when making the decision about where to place products. A point-of-care risk assessment will also help to guide placement of ABHR for clients/patients/residents who do not have the mental capacity to realize the negative effects of ingestion or misuse of any kind, such as paediatrics, units with cognitively-impaired clients/patients/residents and mental health units. Consideration should also be given to dispensers protruding in a way that could cause injuries and product leaking on surfaces that could cause falls or other injuries. For a sample assessment tool visit the *Just Clean Your Hands* website: http://www.health.gov.on.ca/en/ms/handhygiene/docs/poc_placement.pdf.

The multidisciplinary team and end users should be involved in this decision so that products are placed in the pattern of the workflow and are convenient to use. Requirements of the Ontario Fire Marshall's Office⁹³ with respect to placement of ABHR must be followed (see Section 5.B). The following should also be considered:

- a) ABHR dispensers should be placed at point-of-care;
- b) ABHRs should not be placed at, or adjacent to, hand washing sinks;
- c) ABHR dispensers should be mounted on the external wall immediately adjacent to the entrance to each client/patient/resident room¹⁰⁹, unless contraindicated by the risk assessment; this facilitates situations in which health care is given in hallways and allows visitors and others who are not providing health care to easily access ABHR;
- d) dispensers should be placed so that they minimize splashing or dripping onto adjacent wall and floor surfaces:
- e) ABHR dispensers should be available immediately adjacent to the entrance to every health care area (e.g., outpatient clinic room, emergency department), unless contraindicated by guidelines from the Ontario Fire Marshall's Office (e.g., pressurized foam products)⁹³;
- f) ABHR dispensers should not be installed over or directly adjacent to an ignition source such as an electrical outlet or switch, or over carpeted areas 121;
- g) in health care area, the responsibility for replacing dispensers of ABHR (who and when) should be clearly delineated;
- h) ABHR should be dispensed in a non-refillable bottle; and
- placement of ABHR should facilitate hand hygiene when donning and doffing personal protective equipment (PPE) and should ensure compliance with best practices.

D. Hand Hygiene Product Dispensers (soap, lotions, ABHR)

Liquid product dispensers must be mounted to permit unobstructed access and minimize splashing or dripping onto adjacent wall and floor surfaces. Liquid dispensers should be dispensed in a non-refillable bottle and must be placed to prevent splash-up contamination. Dispensers must be clearly labelled and easily distinguishable from each other.

Page 37 of 68 pages

Recommendations:

- 35. Before installing hand washing sinks and dispensers, prepare a workflow pattern and risk assessment to facilitate the decision about where to place sinks and products. [BIII]
- 36. Hand washing sinks must be hands-free, free-standing and used only for hand washing. [AIII]
- 37. There should be sufficient hand washing sinks such that staff do not need to walk more than 6.1 metres/20 feet to reach the sink. [BIII]
- 38. Use disposable paper towels for drying hands in clinical areas. [BIII]
- 39. Towel dispenser design should be such that only the towel is touched during removal of towel for use. [BIII]
- 40. Where hot-air dryers are used in non-clinical areas, hands-free taps are required. [BIII]
- 41. There must be a contingency plan to deal with power interruptions and temperature regulation when hot-air dryers or sink controls based on electric-eye technology are used. [BIII]
- 42. Locate alcohol-based hand rub dispensers at point-of-care and at the entrance to other locations where activities occur, unless contraindicated by the risk assessment or guidelines from the Ontario Fire Marshall's Office. [BIII]

9. Hand Hygiene Motivation and Behaviour

Patterns of hand hygiene behaviour are developed and established in early life. ¹²² As most health care providers do not begin their careers until their early twenties, improving compliance means modifying a behaviour pattern that has already been practiced for decades and continues to be reinforced in community situations. ¹ These patterns of hand washing are carried into the health care setting. Sustained alteration to this ritualized behaviour is difficult to achieve. ^{122, 123}

Behavioural studies have shown that there are two types of hand hygiene practice^{1, 122}:

- a) The health care provider's internalized need about when hand hygiene is necessary (*inherent* hand hygiene practice):
 - i) health care providers generally clean hands when one's hands are visibly soiled, sticky or gritty; before eating; or for personal hygiene purposes (e.g., after using the toilet;
 - ii) usually these indications require hand washing with soap and water.
- b) Other hand hygiene indications (*non-inherent* hand hygiene practice) not triggered by an intrinsic need to cleanse the hands:
 - examples of non-inherent practice include touching a client/patient/resident, taking a
 pulse or blood pressure, or touching the environment;
 - ii) this type of hand hygiene is frequently omitted in health care settings.

An understanding of these concepts should assist in driving hand hygiene education programs. Behavioral beliefs may be strongly in favor of hand hygiene, but adherence is driven by peer pressure and the perception of high self-efficacy, rather than by reasoning about the impact of hand hygiene on client/patient/resident safety. While health care providers must be schooled in how, when and why to clean hands, emphasis on the derivation of their community and occupational hand hygiene behaviour patterns may assist in altering attitudes. 1

Page 38 of 68 pages

Leadership, role-modeling and a hospital–wide commitment are essential to improving hand hygiene compliance rates. Staff compliance is significantly influenced by the behaviour of other health care providers. Having hand hygiene champions and role models will have a positive impact on the motivation of staff. Champions are health care providers who publicly share their commitment to improving hand hygiene practice in the health care setting.

It has been clearly demonstrated that sustainable success at improving hand hygiene adherence is achieved when several critical factors are in place. These include^{1, 12}:

- a) demonstrable organizational commitment to improvement;
- b) multidisciplinary leadership;
- c) hand hygiene role models and champions;
- d) presence of drivers for improvement;
- e) program adaptability;
- f) involvement of front-line staff;
- g) local ownership;
- h) availability of finances; and
- i) links to health care regulation.

Recommendations:

- 43. Focus promotional programs for health care providers on factors known to influence behaviour. [BI]
- 44. Incorporate peer role models and "champions" into the hand hygiene program. [BIII]

10. Hand Hygiene Education

An important and integral part of an effective hand hygiene program is education of all staff about the importance of hand hygiene in a health care setting. General education should include:

- a) indications for hand hygiene (see Section 3 and Appendix E);
- b) factors that influence hand hygiene (see Section 4);
- c) hand hygiene agents (see Section 5);
- d) hand hygiene techniques (see Section 6 and Appendix B); and
- e) hand care to promote skin integrity (see Section 4 and Appendix D).

It must be kept in mind, however, that educational programs alone are inadequate and other behaviour modifying strategies must be included in a multifaceted approach to achieve change.¹

A. Education for Health Care Providers

It has been shown that valid information and knowledge on hand hygiene do influence good practices among health care providers. A successful educational program must provide facts that are supported by evidence from the medical literature.

All health care providers should receive basic training and periodic retraining to reinforce their practice. For health care providers, education must include the clinical indications/moments for hand hygiene during client/patient/resident care (see Section 3, "Indications and Moments for Hand Hygiene" and refer to Appendix E, "Your 4 Moments for Hand Hygiene").

Page 39 of 68 pages

Basic training materials are available from the Ministry of Health and Long-Term Care.² Information about Ontario's evidence-based hand hygiene program, "Just Clean Your Hands", including tools and educational materials may be found at: http://www.health.gov.on.ca/en/ms/handhygiene/.

B. Education for Clients/Patients/Residents and Visitors

Education aimed at clients/patients/residents and their families and visitors should be provided. Encouraging partnerships between clients/patients/residents, their families and health care providers to promote hand hygiene in health care has been shown to be successful. Information fact sheets, brochures and posters may be used along with instructions regarding when and how to perform hand hygiene.

Recommendations:

- 45. Educate health care providers about [AII]:
 - a) indications for hand hygiene;
 - b) factors that influence hand hygiene;
 - c) hand hygiene agents;
 - d) hand hygiene techniques; and
 - e) hand care to promote skin integrity.
- 46. Encourage partnerships between clients/patients/residents, their families and health care providers to promote hand hygiene in health care. [CIII]

11. Hand Hygiene Monitoring and Feedback

Monitoring hand hygiene practices and the provision of immediate feedback are vital to improve motivation and compliance. The use of a standardized observation tool for trained "observers" allows ongoing evaluation and comparison of data between facilities. Components of a standardized observation audit include:

- a) trained observers (using CD-ROM, practice scenarios);
- b) standardized observation tool with clear instructions;
- c) quality control checks of data entry; and
- d) periodic inter-rater reliability testing.

Feedback must be bilateral. Staff should have input on the hand hygiene program, product selection and availability, and the education provided.

Facilities where results of monitoring and feedback identify issues relating to compliance should provide ongoing educational and motivational activities to encourage long-lasting improvement in hand hygiene practices. A plan of action should be evident for persistent failure with compliance of hand hygiene. Non-compliance should not be tolerated, as this is a client/patient/resident safety and occupational health issue. Aggregate unit compliance results should be part of the performance appraisal of the unit manager.

➤ Details regarding Ontario's evidence-based hand hygiene program, "Just Clean Your Hands", including tools and training materials for monitoring and providing feedback, may be found at: http://www.health.gov.on.ca/en/ms/handhygiene/.

Page 40 of 68 pages

Recommendations:

- 47. Routinely monitor hand hygiene compliance with the provision of timely feedback by using a reliable, validated observer audit tool and training process. [All]
- 48. Monitoring should assess compliance with each of the four moments to direct education and provide reliability. [BIII]
- 49. Review results of hand hygiene compliance as part of the ongoing safety agenda of facility committees, such as Joint Health and Safety, Infection Prevention and Control, Medical Advisory Committee and Senior Management. [BIII]

12. Other Issues Relating to Hand Hygiene

A. Hand Hygiene and Clostridium difficile

Clostridium difficile is a spore-forming bacterium that causes serious diarrhea and intestinal illness in individuals following treatment with antibiotics. Clients/patients/residents known to have *C. difficile* infection are managed on Contact Precautions, i.e., gloves and gowns are used for care. Wearing gloves and subsequent removal on leaving the care environment has been shown to prevent transmission of *C. difficile*. 126

When *C.difficile* is diagnosed or suspected:

- a) observe meticulous hand hygiene with either ABHR or soap and water;
- b) soap and water is theoretically more effective in removing spores than ABHR;
- c) when a dedicated hand washing sink is immediately available, hands should be washed with soap and water after glove removal;
- d) when a dedicated hand washing sink is not immediately available, hands should be cleaned using ABHR, after glove removal;
- e) hand hygiene should not be performed at a client/patient/resident's sink, as this may recontaminate the health care provider's hands;
- f) education should be provided to the client/patient/resident regarding the need and procedure to be used for hand hygiene; clients/patients/residents who are unable to perform hand hygiene independently should be assisted by the health care provider.
- For more information relating to *C. difficile* and hand hygiene, refer to PIDAC's '*Annex C: Testing, Surveillance and Management of Clostridium difficile in All Health Care Settings*', ¹²⁷ available at: http://www.health.gov.on.ca/english/providers/program/infectious/diseases/ic_cdiff.html.

B. Systemic Alcohol Absorption

Some ethnic groups, which ban alcohol use on the basis of religious beliefs, have raised concerns about the possibility of ABHR being absorbed systemically through the skin, resulting in increased levels of alcohol in the system. However, recent studies have shown that the frequent use of ABHRs does not raise serum blood alcohol levels in adults 128, 129 or children. 130

The Muslim Scholar Board of the World Muslim League has declared: "It is allowed to use medicines that contain alcohol in any percentage that may be necessary for manufacturing, if it cannot be

Page 41 of 68 pages

substituted. Alcohol may be used as an external wound cleanser, to kill germs and in external creams and ointments". 1

The impact of religious faith and cultural specificities must be taken into consideration when implementing a multimodal strategy to promote hand hygiene. 131

Page 42 of 68 pages

SUMMARY OF RECOMMENDATIONS FOR BEST PRACTICES FOR HAND HYGIENE IN ALL HEALTH CARE SETTINGS

This summary table is intended to assist with self-assessment internal to the health care setting for quality improvement purposes. See complete text for rationale.

	Recommendation		Partial Compliance	Non-compliant	Action Plan	Accountability
	1. The Hand Hyg	ene I	Prog	jram	١	
1.	A multidisciplinary, multifaceted hand hygiene program must be developed and implemented in all health care settings, [Bl] including hand hygiene agents that are available at point-of- care in all health care settings. [Al] In health care facilities the hand hygiene program must also include:					
	 a) senior and middle management support and commitment to make hand hygiene an organizational priority; b) environmental changes and system supports, including alcohol-based hand rub at the point-of-care and a hand care program; c) education for health care providers about when and how to clean their hands; d) ongoing monitoring and observation of hand hygiene practices, with feedback to health care providers; e) client/patient/resident engagement; and f) opinion leaders and champions modelling the right behaviour. 					

	Recommendation	Compliant	Partial Compliance	Non-compliant	Action Plan	Accountability
	2. Hand Hygiene Policie	s an	d P	roce	edures	
2.	Each health care setting must have written hand hygiene policies and procedures. [BIII]					
	3. Indications and Moments for Hand Hyg	gien	e Dı	ırin	g Health Care Activities	
3.	 The four moments for hand hygiene in health care are: a) before initial contact with each client/patient/resident or items in their environment; [BI] b) before performing an invasive/aseptic procedure; [BI] c) after care involving risk of exposure to, or contact with, body fluids; [AI] and d) after contact with a client/patient/resident or their environment. 					
4.	Provide hand hygiene facilities for clients/patients/residents and visitors in all health care settings. Encourage and assist clients/patients/residents to perform hand hygiene upon arrival, before eating and before leaving their room or clinic area. [BIII]					
	4. Hand Care and Ha	nd A	dor	nme	ents	
5.	Health care providers should strive to maintain hand skin integrity to enable effective hand hygiene. [BI]					

	Recommendation	Compliant	Partial Compliance	Non-compliant	Action Plan	Accountability
6.	In all health care settings, implement a hand care program that includes hand assessment, staff education and staff input into product selection. [BI]					
7.	Provide staff with hand moisturizing skin-care products (and encourage regular frequent use) to minimize the occurrence of irritant contact dermatitis associated with hand hygiene. [AI]					
8.	Refer individuals to Occupational Health if skin integrity is an issue. [BIII]					
9.	To enable effective hand hygiene: a) nails must be kept clean and short; [BII] b) nail polish, if worn, must be fresh and free of cracks or chips; [BII] c) artificial nails or nail enhancements must not be worn; [AI] d) it is preferred that rings not be worn; [BII] and e) hand and arm jewellery, including watches, must be removed or pushed up above the wrist by staff caring for clients/patients/residents before performing hand hygiene. [BIII]					

	Recommendation	Compliant	Partial Compliance	Non-compliant	Action Plan	Accountability
	5. Hand Hygiene	e Pro	duc	ets		
10.	Use 70 to 90% alcohol-based hand rub for hand hygiene <u>in</u> <u>all health care settings</u> . [BI]					
11.	Wash hands with soap and water if there is visible soiling with dirt, blood, body fluids or other body substances. [AI] If hands are visibly soiled and running water is not available, use moistened towelettes to remove the visible soil, followed by alcohol-based hand rub.					
12.	In all health care settings, provide hand hygiene products at point-of-care for use by staff and clients/patients/residents. [BI]					
13.	All hand hygiene and hand care products must be dispensed in a disposable dispenser that delivers an appropriate volume of the product. [All]					
14.	Single-use product dispensers are preferred and must be discarded when empty; containers must not be "topped-up" or refilled. Responsibility for maintaining product dispensers must be clearly defined. [AI]					
15.	Bar soap for hand hygiene is not acceptable in health care settings except for individual client/patient/resident use. [DII]					

	Recommendation	Compliant	Partial Compliance	Non-compliant	Action Plan	Accountability
16.	Non-alcoholic, waterless antiseptic agents should NOT be used as hand hygiene agents in any health care setting.[DII]					
17.	User acceptability should be a factor in hand hygiene product selection. [BI]					
18.	Hand hygiene and hand care products with low irritant potential should be chosen. [BI]					
19.	Hand hygiene products must not interfere with glove integrity or with the action of other hand hygiene or hand care products. [AII]					
20.	Evaluate the dispenser system of product manufacturers to ensure that dispensers function adequately and deliver an appropriate volume of product. [Al]					
	6. Techniques for Perform	ning	На	nd ŀ	Hygiene	
21.	When using an alcohol-based hand rub, apply sufficient product such that it will remain in contact with the hands for a minimum of 15 seconds before the product becomes dry (usually one to two pumps). [BI]					
22.	When using soap and water, a minimum of 15 seconds of mechanical lathering is required before rinsing. [BI]					

	Recommendation	Compliant	Partial Compliance	Non-compliant	Action Plan	Accountability
23.	Dry hands using a method that does not re-contaminate the hands. [BI]					
24.	Dry hands completely before donning gloves. [BI]					
25.	Do not use alcohol-based hand rub immediately after washing hands with soap and water. [All]					
26.	Perform surgical hand antisepsis using either an antimicrobial soap or an alcohol-based surgical hand rub that ensures sustained antimicrobial activity, before donning sterile gloves. [BI]					
27.	When performing surgical hand antisepsis using an antimicrobial soap, scrub hands and forearms for the length of time recommended by the manufacturer, usually two to five minutes. Long scrub times (e.g., 10 minutes) are not required. [BI]					
	7. Considerations	With	Glo	oves	S	
28.	The use of gloves does not replace the need for hand hygiene. [BI]					
29.	Wear gloves when it is anticipated that the hands will be in contact with mucous membranes, non-intact skin or body fluids. [CI]					

	Recommendation	Compliant	Partial Compliance	Non-compliant	Action Plan	Accountability
30.	The same pair of gloves must not be used for the care of more than one client/patient/resident. [BI]					
31.	Remove gloves immediately and discard after the activity for which they were used, then perform hand hygiene. [All]					
32.	Change or remove gloves if moving from a contaminated body site to a clean body site within the same client/patient/resident. [AII]					
33.	Change or remove gloves after touching a contaminated environmental surface and before touching a client/patient/resident or a clean environmental surface. [All]					
34.	Do not wash or re-use gloves. [BI]					
	8. Hand Hygiene Considerat	ions	in F	aci	ility Design	
35.	Before installing hand washing sinks and dispensers, prepare a workflow pattern and risk assessment to facilitate the decision about where to place sinks and products. [BIII]					
36.	Hand washing sinks must be hands-free, free-standing and used only for hand washing. [AIII]					
37.	There should be sufficient hand washing sinks such that staff do not need to walk more than 6.1 metres/20 feet to reach the sink. [BIII]					

	Recommendation	Compliant	Partial Compliance	Non-compliant	Action Plan	Accountability
38.	Use disposable paper towels for drying hands in clinical areas. [BIII]					
39.	Towel dispenser design should be such that only the towel is touched during removal of towel for use. [BIII]					
40.	Where hot-air dryers are used in non-clinical areas, hands- free taps are required. [BIII]					
41.	There must be a contingency plan to deal with power interruptions and temperature regulation when hot-air dryers or sink controls based on electric-eye technology are used. [BIII]					
42.	Locate alcohol-based hand rub dispensers at point-of-care and at the entrance to other locations where activities occur, unless contraindicated by the risk assessment or guidelines from the Ontario Fire Marshall's Office. [BIII]					
	9. Hand Hygiene Motiva	tion	and	Beł	haviour	
43.	Focus promotional programs for health care providers on factors known to influence behaviour. [BI]					
44.	Incorporate peer role models and "champions" into the hand hygiene program. [BIII]					

	Recommendation	Compliant	Partial Compliance	Non-compliant	Action Plan	Accountability
	10. Hand Hygiene	Ed	ucat	ion		
45.	Educate health care providers about [All]: a) indications for hand hygiene; b) factors that influence hand hygiene; c) hand hygiene agents; d) hand hygiene techniques; and e) hand care to promote skin integrity.					
46.	Encourage partnerships between clients/patients/residents, their families and health care providers to promote hand hygiene in health care. [CIII]					
	11. Hand Hygiene Monito	ring	and	d Fe	edback	
47.	Routinely monitor hand hygiene compliance with the provision of timely feedback by using a reliable, validated observer audit tool and training process. [All]					
48.	Monitoring should assess compliance with each of the four moments to direct education and provide reliability. [BIII]					
49.	Review results of hand hygiene compliance as part of the ongoing safety agenda of facility committees, such as Joint Health and Safety, Infection Prevention and Control, Medical Advisory Committee and Senior Management. [BIII]					

APPENDIX A: RANKING SYSTEM FOR RECOMMENDATIONS

Catego	ories for strength of each recommendation
CATEGORY	DEFINITION
Α	Good evidence to support a recommendation for use.
В	Moderate evidence to support a recommendation for use.
С	Insufficient evidence to support a recommendation for or against use
D	Moderate evidence to support a recommendation against use.
E	Good evidence to support a recommendation against use.
Categories for qua	lity of evidence on which recommendations are made
GRADE	DEFINITION
I	Evidence from at least one properly randomized, controlled trial.
II	Evidence from at least one well-designed clinical trial without randomization, from cohort or case-controlled analytic studies, preferably from more than one centre, from multiple time series, or from dramatic results in uncontrolled experiments.
III	Evidence from opinions of respected authorities on the basis of clinical experience, descriptive studies, or reports of expert committees.

NOTE: When a recommendation is based on a regulation, no grading will apply.

APPENDIX B: TECHNIQUES FOR PERFORMING HAND HYGIENE

To clean hands properly, rub all parts of the hands and wrists with an alcohol-based hand rub or soap and water. Pay special attention to fingertips, between fingers, backs of hands and base of the thumbs.

- Keep nails short and clean
- Remove bracelets and rings
- Do not wear artificial nails
- Remove chipped nail polish
- Make sure that sleeves and watches are pushed up and do not get wet

- Clean hands for <u>minimum</u> 15 seconds
- Clean wrists and forearms if they are likely to have been contaminated
- Ensure hands are dry
- Apply lotion to hands frequently

Cleaning with alcohol-based hand rub



Hand washing with soap and water



Reproduced with permission from *Just Clean Your Hands*, Ontario's evidence-based hand hygiene program.² Available at:

http://www.health.gov.on.ca/en/ms/handhygiene/hospitals/implementation.aspx.

Technique for Performing Surgical Hand Antisepsis

Practice	Rationale
Preparation for Scrubbing	
 Finger nails shall be clean, short, natural and appear healthy. Natural nail tips should be less than 0.6 cm (1/4-inch) long. 	 The subungual region harbours the majority of microorganisms on the hands. Damaged nails, chipped or peeling polish may provide a harbour for microorganisms.
 Artificial nails, extenders or artificial enhancers shall not be worn. 	 Artificial nails and tips harbour higher numbers of organisms. Artificial nails are known to promote the growth of Staphylococcus aureus, gram-negative bacilli and yeast as moisture becomes trapped between the natural and artificial nail.
 Each health care facility's infection control policy should dictate the use of nail polish. All jewellery should be removed. 	 Surgical conscience must be foremost in the minds of those individuals who choose to wear nail polish. Jewellery harbours microorganisms. Several studies have demonstrated that
	skin underneath rings is more heavily colonized than skin on fingers without rings.
Protocol for Scrubbing	
 Health care workers should practice general hand hygiene including: hand hygiene immediately before and after patient contact; after removing gloves; any time when there is the possibility of blood or other infectious material contact. Masks and protective eyewear shall be adjusted for proper fit prior to beginning a surgical hand scrub. 	To be effective, a mask filters inhalations and exhalations. Therefore it is worn over both the nose and the mouth. To be effective, air must pass only through the filtering system; thus the mask needs to conform to facial contours to prevent leakage of expired air.
The skin of the hands and arms shall be free of open lesions and have no breaks in skin integrity.	 Cuts, abrasions, burns and dermatitis are sources of infection and pose a risk to patients and personnel.
 Members of the scrub team shall be free of respiratory infections. 	 Reduces the spread of possible infections to the patient and other members of the team.

Page 54 of 68 pages

Practice	Rationale
 A surgical hand antiseptic/scrub agent approved by infection control shall be used. 	A broad-spectrum surgical hand antiseptic/scrub agent should have the ability to kill microorganisms immediately upon application, provide antimicrobial persistence to reduce re-growth of microorganisms and have a cumulative effect over time.
 Each surgical hand antisepsis/scrub procedure (water or waterless) should follow a standardized protocol established and approved by the health care facility and the manufacturers' written instructions for use. Scrub personnel who have an identified allergy or sensitivity to antimicrobial agents should be directed by Occupational Health and Infection 	The manufacturer's written instructions should prevail because scrub procedures may differ. The manufacturer's written instructions should prevail because scrub procedures may differ.
Control staff regarding appropriate hand scrub antiseptic agents.	
Special attention should be given to nails, subungual areas, between fingers and between thumb and index finger. Cleaning under each fingernail shall be done before performing the first scrub of the day. Nail cleaners shall be used to remove soil from nails.	The majority of flora on the hands is found under and around the fingernails.
When using water-facilitated scrub methods, hands shall be held above the elbows and away from surgical attire at all times during the surgical hand scrub and while drying the hands and arms with a sterile towel. The direction of the scrubbing procedure is from the hands to the elbows, without returning to the cleaned hands.	Water should be allowed to run off the elbows as the hands are considered the cleanest area.
 Open the scrub nurse's towel, gown and gloves on a separate sterile field, away from the back table and operative area. 	 Reduces the chance of contamination of the instrument table.
When using water-facilitated scrub methods, hands and arms shall be dried with a sterile towel prior to gowning. When using a waterless- facilitated scrub method, hands and arms shall be dry. Sterile glove liners, if used, are put on prior to gowning. Once donned, glove liners are not considered sterile.	 Residual moisture increases the risk of strike-through which contaminates the gown and surgical field.

Reproduced with permission from the Operating Room Nurses Association of Canada, 'Standards, Guidelines and Position Statements for Perioperative Registered Nursing Practice', 9th Edition. Section 2, 'Infection Prevention and Control', Items 5.3.10 - 5.3.11 and Items 6.1.1 – 6.1.9 [June 2009]¹³²

APPENDIX C: PIDAC'S HAND HYGIENE FACT SHEET FOR HEALTH CARE SETTINGS

In health care settings, hand hygiene is the single most important way to prevent infections.

Hand hygiene is the responsibility of the organization and all individuals involved in health care. Hand hygiene is a core element of client/patient/resident safety for the prevention of infections and the spread of antimicrobial resistance. There are two methods of performing hand hygiene:

1. ALCOHOL-BASED HAND RUB (ABHR)

<u>ABHR is the preferred method</u> for decontaminating hands. ABHR is faster and more effective than washing hands (even with an antibacterial soap) when hands are not visibly soiled:

- ABHRs provide for a rapid kill of most transient microorganisms
- ABHRs contain a variety of acceptable alcohols in concentrations from 60 to 90%; 70 to 90% is preferred for health care settings
- ABHRs are not to be used with water
- ABHRs contain emollients to reduce hand irritation
- ABHRs are less time-consuming than washing with soap and water
- If running water is not available, use moistened towelettes to remove the visible soil, followed by ABHR

2. HAND WASHING

Hand washing with soap and running water must be performed when hands are visibly soiled. Antimicrobial soap may be considered for use in critical care areas but is not required and not recommended in other care areas. Bar soaps are not acceptable in health care settings except for individual client/patient/resident personal use.

YOUR 4 MOMENTS FOR HAND HYGIENE

 Before initial client/patient/resident or environment contact

When? Clean your hands when entering a room:

- before touching client/patient/resident
- before touching any object or furniture in the client/patient/resident's environment

Why? To protect the client/patient/resident and their environment from harmful germs carried on your hands.

2. Before aseptic procedure

When? Clean your hands immediately before any aseptic procedure.

Why? To protect the client/patient/resident from harmful germs, including his/her own germs, entering his or her body.

3. After body fluid exposure risk

When? Clean your hands immediately after an exposure risk to body fluids (and after glove removal).

Why? To protect yourself and the health care environment from harmful client/patient/resident germs.

4. After client/patient/resident or environment contact

When? Clean your hands when leaving:

- after touching client/patient/resident or
- after touching any object or furniture in the client/patient/resident's environment

Why? To protect yourself and the health care environment from harmful germs.

FACTORS THAT REDUCE THE EFFECTIVENESS OF HAND HYGIENE

The following factors reduce the effectiveness of hand hygiene:

- Condition of the skin: See Section 4, "Hand Care", for information about maintaining skin integrity.
- Nails: Long nails are difficult to clean, can pierce gloves and harbour more microorganisms than short nails. Nails must be kept clean and short.
- Nail polish: Only nail polish that is fresh and free of cracks or chips is acceptable.
- Artificial nails or nail enhancements are not to be worn by those giving care.
- Jewellery: Hand and arm jewellery hinder hand hygiene. Rings increase the number of microorganisms present on hands and increase the risk of tears in gloves. Arm jewellery, including watches, should be removed or pushed up above the wrist before performing hand hygiene.
- **Products:** Products must be dispensed in a disposable pump container that is not topped-up, to prevent contamination.

Page 56 of 68 pages

APPENDIX D: "JUST CLEAN YOUR HANDS": ONTARIO'S EVIDENCE-BASED HAND HYGIENE PROGRAM

"Just Clean Your Hands" is the evidence-based hand hygiene program that was developed by the Ministry of Health and Long-Term Care for Ontario hospitals and long-term care homes to improve the hand hygiene compliance of health care providers, reduce negative impacts on clients/patients/residents due to health care-associated infections, and increase the performance of Ontario's health system. The provincial hand hygiene program is patterned on the World Health Organization's initiative, "Clean Care is Safer Care", launched in 2005, and is a good example of a multifaceted hand hygiene program.

- More information about the "Just Clean Your Hands" program may be found at: http://www.health.gov.on.ca/en/ms/handhygiene/.
- The "Clean Care is Safer Care" program may be found at: http://www.who.int/gpsc/en/index.html.

The links to tools in this Appendix and in Appendices E and F are provided by the "Just Clean Your Hands" program. These tools are provided to assist in understanding how the recommendations in this best practice document can be implemented using the "Just Clean Your Hands" program.

Please note that the tools listed here are not all-inclusive and new tools are being added on an ongoing basis.

SOME TOOLS AVAILABLE FROM THE "JUST CLEAN YOUR HANDS" PROGRAM:

Hand Hygiene Tools for Hospitals	Hand Hygiene Tools for Long-Term Care Homes	
Environmental Changes/Support System		
Hand Assessment Tool	Hand Assessment Tool	
http://www.health.gov.on.ca/en/ms/handhygien e/docs/8_6_HandCare_Tool.pdf	http://www.health.gov.on.ca/en/ms/handhygiene/docs/ltc/28407-7-Eng-assessment_tool.indd-LR.pdf	
Hand Care Program	Hand Care Program	
http://www.health.gov.on.ca/en/ms/handhygiene/docs/8_7_Hand_Care_program_04Mar08.PDF	http://www.health.gov.on.ca/en/ms/handhygiene/docs/ltc/28407-1-Handcare%20program.pdf	
Placement Tool for Hand Hygiene Products	Placement Tool for Hand Hygiene Products	
http://www.health.gov.on.ca/en/ms/handhygien e/docs/poc_placement.pdf	http://www.health.gov.on.ca/en/ms/handhygiene/docs/ltc/28414-7-Eng-POC%20placement_tool.indd-LR.pdf	
Training and Education Videos		
How to Handwash	How to Handwash	
http://www.health.gov.on.ca/en/ms/handhygien e/video/hand_wash.aspx	http://www.health.gov.on.ca/en/ms/handhygiene/vide o/hand_wash.aspx	
How to Handrub	How to Handrub	
http://www.health.gov.on.ca/en/ms/handhygiene/video/rub_hands.aspx	http://www.health.gov.on.ca/en/ms/handhygiene/vide o/rub_hands.aspx	

Page 57 of 68 pages

Hand Hygiene Tools for Hospitals

Hand Hygiene Tools for Long-Term Care Homes

Your 4 Moments for Hand Hygiene

http://www.health.gov.on.ca/en/ms/handhygien e/video/four moments hospitals.aspx

Education Module

http://www.health.gov.on.ca/english/providers/program/pubhealth/handwashing/flash/handhygiene.html

Your 4 Moments for Hand Hygiene

http://www.health.gov.on.ca/en/ms/handhygiene/vide o/four moments ltc.aspx

Education Module

http://www.health.gov.on.ca/english/providers/program/pubhealth/handwashing/flash/handhygiene.html

Observation and Evaluation

Facility Level Situation Assessment

http://www.health.gov.on.ca/en/ms/handhygien e/docs/9_8_Facility-Level Assessment 15Feb08.pdf

Hand Hygiene Perception Survey for Senior Management

http://www.health.gov.on.ca/en/ms/handhygiene/docs/9_9_Baseline_HH_perception_Survey.pdf

Hand Hygiene Perception Survey for Health Care Providers

http://www.health.gov.on.ca/en/ms/handhygien e/docs/9_9_Baseline_HH_perception_Survey. pdf

Follow-up Perception Survey for Health Care Providers

http://www.health.gov.on.ca/en/ms/handhygiene/docs/9_10_Follow_up_HH_perception.pdf

Unit Structure Baseline Survey

http://www.health.gov.on.ca/en/ms/handhygiene/docs/9 12 Baseline Unit Structures.pdf

Unit Structure Followup Survey

http://www.health.gov.on.ca/en/ms/handhygiene/docs/9_13_Unit_Structures_follow_up.pdf

Observation Tool Instructions

http://www.health.gov.on.ca/en/ms/handhygien e/docs/9_7_ObserverInstructions_Observation AnalysisTool.pdf

Facility Level Situation Assessment

http://www.health.gov.on.ca/en/ms/handhygiene/docs/9_8_Facility-Level_Assessment_15Feb08.pdf

Hand Hygiene Perception Survey for Senior Management

http://www.health.gov.on.ca/en/ms/handhygiene/docs/9 9 Baseline HH perception Survey.pdf

Hand Hygiene Perception Survey for Health Care Providers

http://www.health.gov.on.ca/en/ms/handhygiene/docs/9_9_Baseline_HH_perception_Survey.pdf

Follow-up Perception Survey for Health Care Providers

http://www.health.gov.on.ca/en/ms/handhygiene/docs/9_10_Follow_up_HH_perception.pdf

Unit Structure Baseline Survey

http://www.health.gov.on.ca/en/ms/handhygiene/docs/9 12 Baseline Unit Structures.pdf

Unit Structure Followup Survey

http://www.health.gov.on.ca/en/ms/handhygiene/docs/9 13 Unit Structures follow up.pdf

Observation Tool Instructions

http://www.health.gov.on.ca/en/ms/handhygiene/docs/9_7_ObserverInstructions_ObservationAnalysisTool.pdf

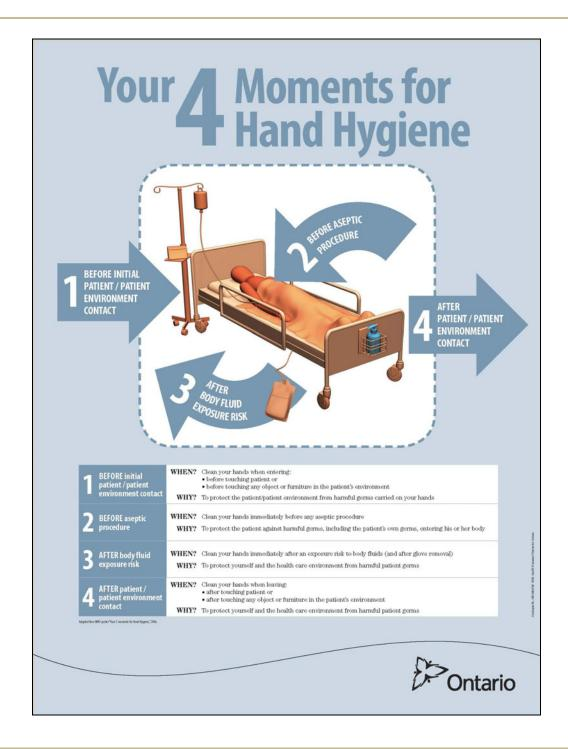
Observation Tool

http://www.health.gov.on.ca/en/ms/handhygiene/docs/ s/Hand-Hygiene.zip

Hand Hygiene Tools for Hospitals	Hand Hygiene Tools for Long-Term Care Homes
Observation Tool http://www.health.gov.on.ca/en/ms/handhygiene/docs/Hand-Hygiene.zip	Observation Tool Form http://www.health.gov.on.ca/en/ms/handhygiene/docs/ltc/28412-4-Eng-observer_tool.indd-LR.pdf
Observation Tool Form http://www.health.gov.on.ca/en/ms/handhygiene/docs/9_5_Observation_Tool_19Feb08.pdf	
Workplace Reminders	
Your 4 Moments Poster	Your 4 Moments Poster Female:
http://www.health.gov.on.ca/en/ms/handhygien e/docs/10_1_4_moment_poster_Eng.pdf	http://www.health.gov.on.ca/en/ms/handhygiene/docs/ltc/28417-7-Eng-poster_sml_female.indd-LR.pdf
How to Create a Champion Poster	Your 4 Moments Poster Male:
http://www.health.gov.on.ca/en/ms/handhygien e/docs/10_9_Champion_Poster_Booklet.pdf	http://www.health.gov.on.ca/en/ms/handhygiene/docs/ltc/28417-3-Eng-poster_sml.indd-LR.pdf
4 Moments Pocket Card	How to Create a Champion Poster
http://www.health.gov.on.ca/en/ms/handhygien e/docs/10_12_Pocket_card_Eng.pdf	http://www.health.gov.on.ca/en/ms/handhygiene/docs/ltc/28407-12-Bil-champ_cd_front-LR.pdf
How to Handwash Mini Poster	4 Moments Pocket Card
http://www.health.gov.on.ca/en/ms/handhygien e/docs/10_11_Hand_wash_7Feb08.pdf	http://www.health.gov.on.ca/en/ms/handhygiene/docs/ltc/28414-3-Eng-Pocket_Card.indd-LR.pdf
How to Handrub Mini Poster	How to Handwash Mini Poster
http://www.health.gov.on.ca/en/ms/handhygien e/docs/10_14_Handrub_07Feb08.pdf	http://www.health.gov.on.ca/en/ms/handhygiene/docs/ltc/28407-3-Eng-handwash_mini.indd-LR.pdf
	How to Handrub Mini Poster
	http://www.health.gov.on.ca/en/ms/handhygiene/docs/ltc/28407-5-Eng-handrub_mini.indd-LR.pdf
Implementation Guide	Implementation Guide
http://www.health.gov.on.ca/en/ms/handhygiene/docs/13 5 ImplementationGuide.pdf	http://www.health.gov.on.ca/en/ms/handhygiene/docs/ltc/28414-1-Eng-Imp Guide.indd-LR.pdf

Page 59 of 68 pages

APPENDIX E: YOUR 4 MOMENTS FOR HAND HYGIENE

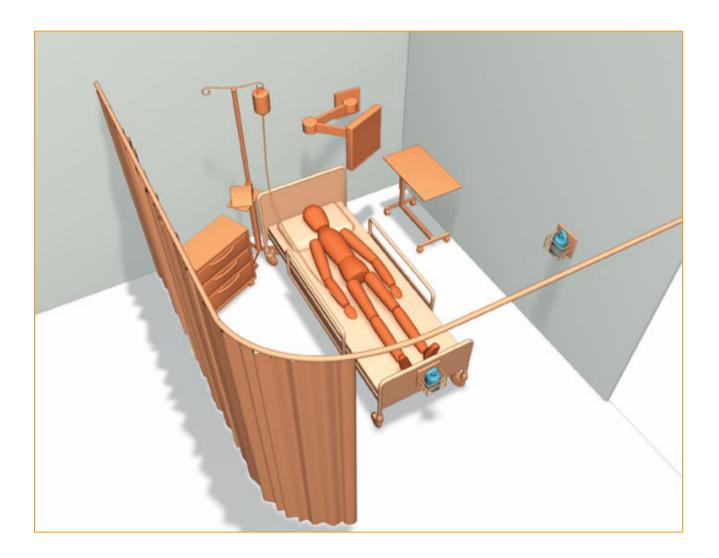


Reproduced with permission from *Just Clean Your Hands*, Ontario's evidence-based hand hygiene program.² Available at:

http://www.health.gov.on.ca/en/ms/handhygiene/docs/10_1_4_moment_poster_Eng.pdf.

APPENDIX F: ENVIRONMENT OF THE CLIENT/PATIENT/RESIDENT

The environment of the client/patient/resident is the space around a client/patient/resident that may be touched by the client/patient/resident and may also be touched by the health care provider when providing care. In a single room, the client/patient/resident environment is the room. In a multi-bed room, the client/patient/resident environment is the area inside the individual's curtain. In an ambulatory setting, the client/patient/resident environment is the area that may come into contact with the client/patient/resident within their cubicle. In a nursery/neonatal setting, the patient environment includes the inside of the bassinette or isolette, as well as the equipment outside the bassinette or isolette used for that infant (e.g., ventilator, monitor).



This image is reproduced with permission from *Just Clean Your Hands*, Ontario's evidence-based hand hygiene program.² Available at: http://www.health.gov.on.ca/en/ms/handhygiene/.

Page 61 of 68 pages

REFERENCES

- World Alliance for Patient Safety. WHO Guidelines on Hand Hygiene in Health Care (May 2009). [Geneva, Switzerland]: [World Health Organization]; 2009. [cited June 24, 2009]; Available from: http://whqlibdoc.who.int/publications/2009/9789241597906_eng.pdf.
- 2. *Just Clean Your Hands*. Ontario's evidence-based hand hygiene program. Released 2008. [cited December 15, 2010]; Available from: http://www.health.gov.on.ca/en/ms/handhygiene/.
- 3. Ontario. Provincial Infectious Diseases Advisory Committee. Routine Practices and Additional Precautions in All Health Care Settings; 2009. [cited August 31, 2009]; Available from: http://www.health.gov.on.ca/english/providers/program/infectious/diseases/ic_routine.html.
- 4. Ontario. Ministry of Health and Long-Term Care. Provincial Infectious Diseases Advisory Committee. Best Practices for Infection Prevention and Control Programs in Ontario In All Health Care Settings 2008. [cited November 24, 2008]; Available from: http://www.health.gov.on.ca/english/providers/program/infectious/diseases/ic_ipcp.html.
- 5. Health Canada. Infection Control Guidelines: Routine practices and additional precautions for preventing the transmission of infection in health care [under revision]. Can Commun Dis Rep 1999;25 Suppl 4:1-142.
- Ontario. Provincial Infectious Diseases Advisory Committee. Best Practices for Cleaning, Disinfection and Sterilization in All Health Care Settings; 2010 February 2010. [cited May 1, 2010]; Available from: http://www.health.gov.on.ca/english/providers/program/infectious/diseases/ic_cds.html.
- Ontario. Provincial Infectious Diseases Advisory Committee. Best Practices for Environmental Cleaning for Prevention and Control of Infections in All Health Care Settings; 2009. [cited January 16, 2009]; Available from: http://www.health.gov.on.ca/english/providers/program/infectious/diseases/ic_enviro_clean.html.
- 8. Ontario Ministry of Health and Long-Term Care. Health Protection and Promotion Act: Revised Statutes of Ontario, 1990, chapter H.7. Toronto, Ontario; 2003. Report No.: 0779449916.
- 9. Ontario. Ministry of Health and Long-Term Care. *Long-Term Care Homes Act*, 2007. O. Reg 79/10.[Toronto, Ontario]; 2007. [cited November 24, 2010]; Available from: http://www.search.e-laws.gov.on.ca/en/isysquery/f58373ac-e1ab-4a72-8932-9120a418ef06/1/doc/?search=browseStatutes&context=#BK36.
- 10. Ontario. *Occupational Health & Safety Act*, R.S.O. 1990, c.0.1. Includes Health Care and Residential Facilities Ontario Regulation 67/93; 2007. [cited August 16, 2009]; Available from: http://www.e-laws.gov.on.ca/html/regs/english/elaws_regs_930067_e.htm.
- 11. Sax H, Allegranzi B, Uckay I, Larson E, Boyce J, Pittet D. 'My five moments for hand hygiene': a user-centred design approach to understand, train, monitor and report hand hygiene. J Hosp Infect 2007;67(1):9-21.
- 12. World Health Organization. World Alliance for Patient Safety. Manual for Observers. WHO Multimodal Hand Hygiene Improvement Strategy; 2006.
- 13. Baker GR, Norton PG, Flintoft V, Blais R, Brown A, Cox J, et al. The Canadian Adverse Events Study: the incidence of adverse events among hospital patients in Canada. CMAJ 2004;170(11):1678-86.
- 14. Stone PW, Larson E, Kawar LN. A systematic audit of economic evidence linking nosocomial infections and infection control interventions: 1990-2000. Am J Infect Control 2002;30(3):145-52.
- 15. Zoutman DE, Ford BD, Bryce E, Gourdeau M, Hebert G, Henderson E, et al. The state of infection surveillance and control in Canadian acute care hospitals. Am J Infect Control 2003;31(5):266-72; discussion 72-3.
- 16. Vernon MO, Trick WE, Welbel SF, Peterson BJ, Weinstein RA. Adherence with hand hygiene: does number of sinks matter? Infect Control Hosp Epidemiol 2003;24(3):224-5.
- 17. Berg DE, Hershow RC, Ramirez CA, Weinstein RA. Control of nosocomial infections in an intensive care unit in Guatemala City. Clin Infect Dis 1995;21(3):588-93.

Page 62 of 68 pages

- 18. Pittet D, Hugonnet S, Harbarth S, Mourouga P, Sauvan V, Touveneau S, et al. Effectiveness of a hospital-wide programme to improve compliance with hand hygiene. Infection Control Programme. Lancet 2000;356(9238):1307-12.
- 19. Hilburn J, Hammond BS, Fendler EJ, Groziak PA. Use of alcohol hand sanitizer as an infection control strategy in an acute care facility. Am J Infect Control 2003;31(2):109-16.
- 20. Larson E. Skin hygiene and infection prevention: more of the same or different approaches? Clin Infect Dis 1999;29(5):1287-94.
- 21. Casewell M, Phillips I. Hands as route of transmission for Klebsiella species. Br Med J 1977;2(6098):1315-7.
- 22. Conly J. Handwashing practices in an intensive care unit: the effects of an educational program and its relationship to infection rates. Am J Infect Control 1989;17:330-9.
- 23. Doebbeling BN, Stanley GL, Sheetz CT, Pfaller MA, Houston AK, Annis L, et al. Comparative efficacy of alternative hand-washing agents in reducing nosocomial infections in intensive care units. N Engl J Med 1992;327(2):88-93.
- 24. Larson EL, Early E, Cloonan P, Sugrue S, Parides M. An organizational climate intervention associated with increased handwashing and decreased nosocomial infections. Behav Med 2000;26(1):14-22.
- 25. MacDonald A, Dinah F, MacKenzie D, Wilson A. Performance feedback of hand hygiene, using alcohol gel as the skin decontaminant, reduces the number of inpatients newly affected by MRSA and antibiotic costs. J Hosp Infect 2004;56(1):56-63.
- 26. Swoboda SM, Earsing K, Strauss K, Lane S, Lipsett PA. Electronic monitoring and voice prompts improve hand hygiene and decrease nosocomial infections in an intermediate care unit. Crit Care Med 2004;32(2):358-63.
- 27. Won SP, Chou HC, Hsieh WS, Chen CY, Huang SM, Tsou KI, et al. Handwashing program for the prevention of nosocomial infections in a neonatal intensive care unit. Infect Control Hosp Epidemiol 2004;25(9):742-6.
- 28. Rosenthal VD, Guzman S, Safdar N. Reduction in nosocomial infection with improved hand hygiene in intensive care units of a tertiary care hospital in Argentina. Am J Infect Control 2005;33(7):392-7.
- 29. Zerr DM, Allpress AL, Heath J, Bornemann R, Bennett E. Decreasing hospital-associated rotavirus infection: a multidisciplinary hand hygiene campaign in a children's hospital. Pediatr Infect Dis J 2005;24(5):397-403.
- 30. Johnson PD, Martin R, Burrell LJ, Grabsch EA, Kirsa SW, O'Keeffe J, et al. Efficacy of an alcohol/chlorhexidine hand hygiene program in a hospital with high rates of nosocomial methicillin-resistant Staphylococcus aureus (MRSA) infection. Med J Aust 2005;183(10):509-14.
- 31. Pessoa-Silva CL, Hugonnet S, Pfister R, Touveneau S, Dharan S, Posfay-Barbe K, et al. Reduction of health care associated infection risk in neonates by successful hand hygiene promotion. Pediatrics 2007;120(2):e382-90.
- 32. Grayson ML, Jarvie LJ, Martin R, Johnson PD, Jodoin ME, McMullan C, et al. Significant reductions in methicillin-resistant Staphylococcus aureus bacteraemia and clinical isolates associated with a multisite, hand hygiene culture-change program and subsequent successful statewide roll-out. Med J Aust 2008;188(11):633-40.
- 33. Herud T, Nilsen RM, Svendheim K, Harthug S. Association between use of hand hygiene products and rates of health care-associated infections in a large university hospital in Norway. Am J Infect Control 2009;37(4):311-7.
- 34. Pittet D. Improving adherence to hand hygiene practice: a multidisciplinary approach. Emerg Infect Dis 2001;7(2):234-40.
- 35. Pittet D. Improving compliance with hand hygiene in hospitals. Infect Control Hosp Epidemiol 2000;21(6):381-6.
- Fendler EJ, Ali Y, Hammond BS, Lyons MK, Kelley MB, Vowell NA. The impact of alcohol hand sanitizer use on infection rates in an extended care facility. Am J Infect Control 2002;30(4):226-33.

Page 63 of 68 pages

- 37. Sickbert-Bennett EE, Weber DJ, Gergen-Teague MF, Sobsey MD, Samsa GP, Rutala WA. Comparative efficacy of hand hygiene agents in the reduction of bacteria and viruses. Am J Infect Control 2005;33(2):67-77.
- 38. Nystrom B. Impact of handwashing on mortality in intensive care: examination of the evidence. Infect Control Hosp Epidemiol 1994;15(7):435-6.
- 39. Picheansathian W. A systematic review on the effectiveness of alcohol-based solutions for hand hygiene. Int J Nurs Pract 2004;10(1):3-9.
- 40. Health Canada. Infection Control Guidelines: Hand Washing, Cleaning, Disinfection and Sterilization in Health Care [currently under revision]. Can Commun Dis Rep 1998;24 Suppl 8:1-55.
- 41. Boyce JM, Pittet D. Guideline for Hand Hygiene in Health-Care Settings. Recommendations of the Healthcare Infection Control Practices Advisory Committee and the HICPAC/SHEA/APIC/IDSA Hand Hygiene Task Force. Infect Control Hosp Epidemiol 2002;23(12 Suppl):S3-40.
- 42. Kampf G, Kramer A. Epidemiologic background of hand hygiene and evaluation of the most important agents for scrubs and rubs. Clin Microbiol Rev 2004;17(4):863-93.
- 43. Girou E, Loyeau S, Legrand P, Oppein F, Brun-Buisson C. Efficacy of handrubbing with alcohol based solution versus standard handwashing with antiseptic soap: randomised clinical trial. BMJ 2002;325(7360):362.
- 44. Winnefeld M, Richard MA, Drancourt M, Grob JJ. Skin tolerance and effectiveness of two hand decontamination procedures in everyday hospital use. Br J Dermatol 2000;143(3):546-50.
- 45. Grabsch EA, Burrell LJ, Padiglione A, O'Keeffe JM, Ballard S, Grayson ML. Risk of environmental and healthcare worker contamination with vancomycin-resistant enterococci during outpatient procedures and hemodialysis. Infect Control Hosp Epidemiol 2006;27(3):287-93.
- 46. Ontario. Provincial Infectious Diseases Advisory Committee. Routine Practices and Additional Precautions in All Health Care Settings. Annex B: Best Practices for Prevention of Transmission of Acute Respiratory Infection; 2010 May, 2010. [cited October, 2010]; Available from: http://www.health.gov.on.ca/english/providers/program/infectious/diseases/best_prac/bp_fri_080406.pdf.
- 47. Kampf G, Loffler H. Dermatological aspects of a successful introduction and continuation of alcohol-based hand rubs for hygienic hand disinfection. J Hosp Infect 2003;55(1):1-7.
- 48. Kampf G, Loffler H. Prevention of irritant contact dermatitis among health care workers by using evidence-based hand hygiene practices: a review. Ind Health 2007;45(5):645-52.
- 49. Boyce JM, Kelliher S, Vallande N. Skin irritation and dryness associated with two hand-hygiene regimens: soap-and-water hand washing versus hand antisepsis with an alcoholic hand gel. Infect Control Hosp Epidemiol 2000;21(7):442-8.
- 50. Graham M, Nixon R, Burrell LJ, Bolger C, Johnson PD, Grayson ML. Low rates of cutaneous adverse reactions to alcohol-based hand hygiene solution during prolonged use in a large teaching hospital. Antimicrob Agents Chemother 2005;49(10):4404-5.
- 51. Parkinson M, Cherrie J. The effectiveness of barrier creams in protecting against dermatitis: a pilot study.
- 52. Kampf G, Wigger-Alberti W, Schoder V, Wilhelm KP. Emollients in a propanol-based hand rub can significantly decrease irritant contact dermatitis. Contact Dermatitis 2005;53(6):344-9.
- 53. Zhai H, Maibach HI. Barrier creams skin protectants: can you protect skin? J Cosmet Dermatol 2002;1(1):20-3.
- 54. Berndt U, Wigger-Alberti W, Gabard B, Elsner P. Efficacy of a barrier cream and its vehicle as protective measures against occupational irritant contact dermatitis. Contact Dermatitis 2000;42(2):77-80.
- 55. McCormick RD, Buchman TL, Maki DG. Double-blind, randomized trial of scheduled use of a novel barrier cream and an oil-containing lotion for protecting the hands of health care workers. Am J Infect Control 2000;28(4):302-10.

Page 64 of 68 pages

- 56. Larson E, Girard R, Pessoa-Silva CL, Boyce J, Donaldson L, Pittet D. Skin reactions related to hand hygiene and selection of hand hygiene products. Am J Infect Control 2006;34(10):627-35.
- 57. Olsen RJ, Lynch P, Coyle MB, Cummings J, Bokete T, Stamm WE. Examination gloves as barriers to hand contamination in clinical practice. JAMA 1993;270(3):350-3.
- 58. Moolenaar RL, Crutcher JM, San Joaquin VH, Sewell LV, Hutwagner LC, Carson LA, et al. A prolonged outbreak of Pseudomonas aeruginosa in a neonatal intensive care unit: did staff fingernails play a role in disease transmission? Infect Control Hosp Epidemiol 2000;21(2):80-5.
- 59. Josephson D. Intravenous Infusion Therapy for Nurses: Principles & Practice: Thomson Delmar Learning; 2003.
- 60. Wynd CA, Samstag DE, Lapp AM. Bacterial carriage on the fingernails of OR nurses. AORN J 1994;60(5):796, 9-805.
- 61. Baumgardner CA, Maragos CS, Walz J, Larson E. Effects of nail polish on microbial growth of fingernails. Dispelling sacred cows. AORN J 1993;58(1):84-8.
- 62. McNeil SA, Foster CL, Hedderwick SA, Kauffman CA. Effect of hand cleansing with antimicrobial soap or alcohol-based gel on microbial colonization of artificial fingernails worn by health care workers. Clin Infect Dis 2001;32(3):367-72.
- 63. Foca M, Jakob K, Whittier S, Della Latta P, Factor S, Rubenstein D, et al. Endemic Pseudomonas aeruginosa infection in a neonatal intensive care unit. N Engl J Med 2000;343(10):695-700.
- 64. Gupta A, Della-Latta P, Todd B, San Gabriel P, Haas J, Wu F, et al. Outbreak of extended-spectrum beta-lactamase-producing Klebsiella pneumoniae in a neonatal intensive care unit linked to artificial nails. Infect Control Hosp Epidemiol 2004;25(3):210-5.
- 65. Parry MF, Grant B, Yukna M, Adler-Klein D, McLeod GX, Taddonio R, et al. Candida osteomyelitis and diskitis after spinal surgery: an outbreak that implicates artificial nail use. Clin Infect Dis 2001;32(3):352-7.
- 66. Passaro DJ, Waring L, Armstrong R, Bolding F, Bouvier B, Rosenberg J, et al. Postoperative Serratia marcescens wound infections traced to an out-of-hospital source. J Infect Dis 1997;175(4):992-5.
- 67. Hedderwick SA, McNeil SA, Lyons MJ, Kauffman CA. Pathogenic organisms associated with artificial fingernails worn by healthcare workers. Infect Control Hosp Epidemiol 2000;21(8):505-9.
- 68. Pottinger J, Burns S, Manske C. Bacterial carriage by artificial versus natural nails. Am J Infect Control 1989;17(6):340-4.
- 69. Toles A. Artificial nails: are they putting patients at risk? A review of the research. J Pediatr Oncol Nurs 2002;19(5):164-71.
- 70. Gordin FM, Schultz ME, Huber R, Zubairi S, Stock F, Kariyil J. A cluster of hemodialysis-related bacteremia linked to artificial fingernails. Infect Control Hosp Epidemiol 2007;28(6):743-4.
- 71. Waterman TR, Smeak DD, Kowalski J, Hade EM. Comparison of bacterial counts in glove juice of surgeons wearing smooth band rings versus those without rings. Am J Infect Control 2006;34(7):421-5.
- 72. Fagernes M, Lingaas E, Bjark P. Impact of a single plain finger ring on the bacterial load on the hands of healthcare workers. Infect Control Hosp Epidemiol 2007;28(10):1191-5.
- 73. Hoffman PN, Cooke EM, McCarville MR, Emmerson AM. Micro-organisms isolated from skin under wedding rings worn by hospital staff. Br Med J (Clin Res Ed) 1985;290(6463):206-7.
- 74. Wongworawat MD, Jones SG. Influence of rings on the efficacy of hand sanitization and residual bacterial contamination. Infect Control Hosp Epidemiol 2007;28(3):351-3.
- 75. Salisbury DM, Hutfilz P, Treen LM, Bollin GE, Gautam S. The effect of rings on microbial load of health care workers' hands. Am J Infect Control 1997;25(1):24-7.
- 76. Yildirim I, Ceyhan M, Cengiz AB, Bagdat A, Barin C, Kutluk T, et al. A prospective comparative study of the relationship between different types of ring and microbial hand colonization among pediatric intensive care unit nurses. Int J Nurs Stud 2008;45(11):1572-6.
- 77. Alur AA, Rane MJ, Scheetz JP, Lorenz DJ, Gettleman L. Simulated microbe removal around finger rings using different hand sanitation methods. Int J Oral Sci 2009;1(3):136-42.

Page 65 of 68 pages

- 78. Rupp ME, Fitzgerald T, Puumala S, Anderson JR, Craig R, Iwen PC, et al. Prospective, controlled, cross-over trial of alcohol-based hand gel in critical care units. Infect Control Hosp Epidemiol 2008;29(1):8-15.
- 79. Trick WE, Vernon MO, Hayes RA, Nathan C, Rice TW, Peterson BJ, et al. Impact of ring wearing on hand contamination and comparison of hand hygiene agents in a hospital. Clin Infect Dis 2003;36(11):1383-90.
- 80. Jacobson G, Thiele JE, McCune JH, Farrell LD. Handwashing: ring-wearing and number of microorganisms. Nurs Res 1985;34(3):186-8.
- 81. Arrowsmith VA, Maunder JA, Sargent RJ, Taylor R. Removal of nail polish and finger rings to prevent surgical infection. Cochrane Database Syst Rev 2001(4):CD003325.
- 82. Stein DT, Pankovich-Wargula AL. The dilemma of the wedding band. Orthopedics 2009;32(2):86.
- 83. Nicolai P, Aldam CH, Allen PW. Increased awareness of glove perforation in major joint replacement. A prospective, randomised study of Regent Biogel Reveal gloves. J Bone Joint Surg Br 1997;79(3):371-3.
- 84. Agner T, Held E. Skin protection programmes. Contact Dermatitis 2002;47(5):253-6.
- 85. Jeans AR, Moore J, Nicol C, Bates C, Read RC. Wristwatch use and hospital-acquired infection. J Hosp Infect;74(1):16-21.
- 86. Willis-Owen CA, Subramanian P, Kumari P, Houlihan-Burne D. Effects of 'bare below the elbows' policy on hand contamination of 92 hospital doctors in a district general hospital. J Hosp Infect;75(2):116-9.
- 87. Bischoff WE, Reynolds TM, Sessler CN, Edmond MB, Wenzel RP. Handwashing compliance by health care workers: The impact of introducing an accessible, alcohol-based hand antiseptic. Arch Intern Med 2000;160(7):1017-21.
- 88. Gehrke C, Steinmann J, Goroncy-Bermes P. Inactivation of feline calicivirus, a surrogate of norovirus (formerly Norwalk-like viruses), by different types of alcohol in vitro and in vivo. J Hosp Infect 2004;56(1):49-55.
- 89. Boyce JM, Pearson ML. Low frequency of fires from alcohol-based hand rub dispensers in healthcare facilities. Infect Control Hosp Epidemiol 2003;24(8):618-9.
- 90. Kramer A, Kampf G. Hand rub-associated fire incidents during 25,038 hospital-years in Germany. Infect Control Hosp Epidemiol 2007;28(6):745-6.
- 91. ECRI. Fire risk from alcohol-based hand sanitizers worsens in oxygen-enriched environments. Health Devices;35(10):390.
- 92. ECRI. Public Alert: Handrub-Related Shock Highlights Importance of Staff Training; 2006. [cited March 22, 2008]; Available from: http://www.ecri.org/PatientSafety/HrcReports/Pages/HRC_Public_Alerts.aspx.
- 93. Ontario. Office of the Fire Marshal. Safe Practices for the Use of Alcohol-Based Hand Rub in Care and Treatment Occupancies; 2009. [cited October 1, 2010]; Available from: http://www.ofm.gov.on.ca/english/publications/guidelines/bulletins/2009-01.asp.
- 94. Ojajarvi J. Effectiveness of hand washing and disinfection methods in removing transient bacteria after patient nursing. J Hyg (Lond) 1980;85(2):193-203.
- 95. Larson EL, Eke PI, Laughon BE. Efficacy of alcohol-based hand rinses under frequent-use conditions. Antimicrob Agents Chemother 1986;30(4):542-4.
- 96. Ayliffe GA, Babb JR, Davies JG, Lilly HA. Hand disinfection: a comparison of various agents in laboratory and ward studies. J Hosp Infect 1988;11(3):226-43.
- 97. Leyden JJ, McGinley KJ, Kaminer MS, Bakel J, Nishijima S, Grove MJ, et al. Computerized image analysis of full-hand touch plates: a method for quantification of surface bacteria on hands and the effect of antimicrobial agents. J Hosp Infect 1991;18 Suppl B:13-22.
- 98. Kjolen H, Andersen BM. Handwashing and disinfection of heavily contaminated hands--effective or ineffective? J Hosp Infect 1992;21(1):61-71.
- 99. Holton RH, Huber MA, Terezhalmy GT. Antimicrobial efficacy of soap and water hand washing versus an alcohol-based hand cleanser. Tex Dent J 2009;126(12):1175-80.

Page 66 of 68 pages

- 100. Larson EL, Aiello AE, Bastyr J, Lyle C, Stahl J, Cronquist A, et al. Assessment of two hand hygiene regimens for intensive care unit personnel. Crit Care Med 2001;29(5):944-51.
- 101. Health Canada. The laboratory biosafety guidelines.[Ottawa]:[Health Canada]; 2004. [cited November 15, 2010]; Available from: http://www.phac-aspc.gc.ca/ols-bsl/lbg-ldmbl/index.html.
- 102. Clinical and Laboratory Standards Institute. Protection of Laboratory Workers From Occupationally Acquired Infections; Approved Guideline M29-A3, 3rd Edition. 2005;25(10):34-5.
- 103. Santucci B, Cannistraci C, Lesnoni I, Ferraro C, Rocco MG, Dell'Anna L, et al. Cutaneous response to irritants. Contact Dermatitis 2003;48(2):69-73.
- 104. Basketter DA, Marriott M, Gilmour NJ, White IR. Strong irritants masquerading as skin allergens: the case of benzalkonium chloride. Contact Dermatitis 2004;50(4):213-7.
- 105. McFarland LV, Mulligan ME, Kwok RY, Stamm WE. Nosocomial acquisition of Clostridium difficile infection. N Engl J Med 1989;320(4):204-10.
- 106. Tenorio AR, Badri SM, Sahgal NB, Hota B, Matushek M, Hayden MK, et al. Effectiveness of gloves in the prevention of hand carriage of vancomycin-resistant enterococcus species by health care workers after patient care. Clin Infect Dis 2001;32(5):826-9.
- 107. Reingold AL, Kane MA, Hightower AW. Failure of gloves and other protective devices to prevent transmission of hepatitis B virus to oral surgeons. JAMA 1988;259(17):2558-60.
- 108. Kotilainen HR, Brinker JP, Avato JL, Gantz NM. Latex and vinyl examination gloves. Quality control procedures and implications for health care workers. Arch Intern Med 1989;149(12):2749-53.
- 109. NHS Estates. Infection control in the built environment: design and briefing.[London]:[The Stationery Office]; 2002 March 24, 2008. [cited; Available from: http://www.md.ucl.ac.be/didac/hosp/architec/UK.Built.pdf.
- 110. Ulrich R, Quan, X., Zimring, C., Joesph, A. The role of the physical environment in the hospital of the 21st century: a once-in-a-lifetime opportunity. Report to the Center of Health Design.; 2004.
- 111. Mueller-Bartley JM. APIC state-of-the-Art report: the role of infection control during construction in health care facilities. Am J Infect Control 2000;28(2):156-69.
- 112. Hota S, Hirji Z, Stockton K, Lemieux C, Dedier H, Wolfaardt G, et al. Outbreak of multidrugresistant Pseudomonas aeruginosa colonization and infection secondary to imperfect intensive care unit room design. Infect Control Hosp Epidemiol 2009;30(1):25-33.
- 113. White R. Recommended standards for newborn ICU design. Report of the Sixth Census Conference on Newborn ICU Design. Abstr; 2006.
- 114. Clark J. Plumbing fixture selection for health care facilities. Plumbing Engineer 2007.
- 115. Queensland Health. Capital Works Guidelines. Building and Refurbishment: Infection Control Guidelines. Second edition:[Queensland Government]; 2002. [cited; Available from: http://www.health.qld.gov.au/cwamb/cwguide/InfectionGuide.pdf.
- 116. Wentink K, Jackson R. Plumbing design for health care facilities. Plumbing Systems and Design 2006 March/April:56-8.
- 117. Health Canada. Infection Control Guidelines: Construction-related nosocomial infections in patients in health care facilities. Decreasing the risk of Aspergillus, Legionella and other infections. Can Commun Dis Rep 2001;27 Suppl 2:1-46.
- 118. Sehulster L, Chinn RY. Guidelines for environmental infection control in health-care facilities. Recommendations of CDC and the Healthcare Infection Control Practices Advisory Committee (HICPAC). MMWR Recomm Rep 2003;52(RR-10):1-42.
- 119. Canadian Standards Association. CAN/CSA Z317.13-07 Infection Control during Construction, Renovation and Maintenance of Health Care Facilities. Mississauga, Ont.: Canadian Standards Association: 2007.
- 120. American Institutes of Architects. Guidelines for Design and Construction of Health Care Facilities:[The American Institute of Architects]; 2010. [cited October 1, 2010]; Available from: http://www.fgiguidelines.org/2010guidelines.html.

Page 67 of 68 pages

- 121. ASHE Regulatory Advisory. JCAHO Announces Their Official Stance on Alcohol-Based Hand Rub Dispensers in *Perspectives*.; 2006 March 10, 2006. [cited March 22, 2008]; Available from: http://www.ashe.org/ashe/codes/handrub/pdfs/alert_abhr-jcaho-persp.pdf.
- 122. Whitby M, McLaws ML, Ross MW. Why healthcare workers don't wash their hands: a behavioral explanation. Infect Control Hosp Epidemiol 2006;27(5):484-92.
- 123. Sax H, Uckay I, Richet H, Allegranzi B, Pittet D. Determinants of good adherence to hand hygiene among healthcare workers who have extensive exposure to hand hygiene campaigns. Infect Control Hosp Epidemiol 2007;28(11):1267-74.
- 124. Lankford MG, Zembower TR, Trick WE, Hacek DM, Noskin GA, Peterson LR. Influence of role models and hospital design on hand hygiene of healthcare workers. Emerg Infect Dis 2003;9(2):217-23.
- 125. Pittet D, Simon A, Hugonnet S, Pessoa-Silva CL, Sauvan V, Perneger TV. Hand hygiene among physicians: performance, beliefs, and perceptions. Ann Intern Med 2004;141(1):1-8.
- 126. Johnson S, Gerding DN, Olson MM, Weiler MD, Hughes RA, Clabots CR, et al. Prospective, controlled study of vinyl glove use to interrupt Clostridium difficile nosocomial transmission. Am J Med 1990;88(2):137-40.
- 127. Ontario. Provincial Infectious Diseases Advisory Committee. Routine Practices and Additional Precautions in all Health Care Settings. Annex C: Testing, Surveillance and Management of *Clostridium difficile*; 2010 May, 2010. [cited October, 2010]; Available from: http://www.health.gov.on.ca/english/providers/program/infectious/diseases/ic cdiff.html.
- 128. Miller MA, Rosin A, Levsky ME, Patel MM, Gregory TJ, Crystal CS. Does the clinical use of ethanol-based hand sanitizer elevate blood alcohol levels? A prospective study. Am J Emerg Med 2006;24(7):815-7.
- 129. Ahmed QA, Memish ZA, Allegranzi B, Pittet D. Muslim health-care workers and alcohol-based handrubs. Lancet 2006;367(9515):1025-7.
- 130. Kinnula S, Tapiainen T, Renko M, Uhari M. Safety of alcohol hand gel use among children and personnel at a child day care center. Am J Infect Control 2009;37(4):318-21.
- 131. Allegranzi B, Memish ZA, Donaldson L, Pittet D. Religion and culture: potential undercurrents influencing hand hygiene promotion in health care. Am J Infect Control 2009;37(1):28-34.
- 132. Operating Room Nurses Association of Canada (ORNAC). Standards, Guidelines and Position Statements for Perioperative Registered Nursing Practice. 9th Edition, 2009. Module 2: Infection Prevention and Control.: 2009 August 2006.

Page 68 of 68 pages